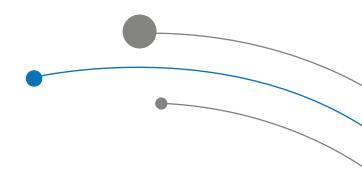
VOTE 23



ANNUAL REPORT 2019/2020



COMPILED BY South African Police Service, Strategic Management

LAYOUT AND DESIGN South African Police Service, Corporate Communication and Liaison

PHOTOGRAPHS South African Police Service, Corporate Communication and Liaison

> LANGUAGE EDITING South African Police Service, Strategic Management

FURTHER INFORMATION ON THE ANNUAL REPORT FOR THE NATIONAL COMMISSIONER OF THE SOUTH AFRICAN POLICE SERVICE, FOR 2019/2020, CAN BE OBTAINED FROM

South African Police Service Strategic Management (Head Office) Telephone: 012 393 3082

RP NUMBER 270/2020

ISBN NUMBER 978-0-621-48625-4

SOUTH AFRICAN POLICE SERVICE | ANNUAL REPORT 2019/2020

i



SUBMISSION OF THE ANNUAL REPORT TO THE MINISTER OF POLICE

General BH Cele (MP) MINISTER OF POLICE

I have the honour of submitting the Annual Report of the Department of Police, for the period 1 April 2019 to 31 March 2020.

GENERAL KJ SITOLE (SOEG) 19 October 2020

TABLE OF CONTENTS

PART A: GENERAL INFORMATION

1.	GENERAL INFORMATION OF THE DEPARTMENT	1
2.	LIST OF ABBREVIATIONS/ACRONYMS	2
3.	FOREWORD BY THE MINISTER	6
4.	DEPUTY MINISTER'S STATEMENT	8
5.	REPORT OF THE ACCOUNTING OFFICER	10
6.	STATEMENT OF RESPONSIBILITY AND CONFIRMATION OF ACCURACY OF THE ANNUAL REPORT	28
7.	STRATEGIC OVERVIEW	29
7.1	VISION	29
7.2	MISSION	29
7.3	VALUES	29
7.4	CODE OF CONDUCT	29
8.	legislative and other mandates	30
8.1	CONSTITUTIONAL MANDATE	30
8.2	LEGISLATIVE MANDATE	30
8.3	LIST OF LEGISLATION TABLED IN PARLIAMENT, IN 2019/2020	33
8.4	POLICIES APPROVED BY CABINET	33
9.	ORGANISATIONAL STRUCTURE, AS AT 31 MARCH 2020	34
	ORGANISATIONAL PROFILE, AS AT 31 MARCH 2020	36
	NATIONAL PROFILE OF THE SOUTH AFRICAN POLICE SERVICE	36
10.	ENTITIES REPORTING TO THE MINISTER	37
11.	ROLL OF HONOUR	38

PART B: PERFORMANCE INFORMATION

1.	AUDITOR-GENERAL'S REPORT: PREDETERMINED OBJECTIVES	41
2.	OVERVIEW OF DEPARTMENTAL PERFORMANCE	41
2.1	SERVICE DELIVERY AND ORGANISATIONAL ENVIRONMENT	41
2.2	SERVICE DELIVERY IMPROVEMENT PLAN	43
2.3	KEY POLICY DEVELOPMENTS AND LEGISLATIVE CHANGES	46
3.	STRATEGIC OUTCOME-ORIENTED GOALS	46
4	PERFORMANCE INFORMATION BY PROGRAMME	54
4.1	PROGRAMME 1: ADMINISTRATION	54
4.2	PROGRAMME 2: VISIBLE POLICING	110
4.3	PROGRAMME 3: DETECTIVE SERVICES	165
4.4	PROGRAMME 4: CRIME INTELLIGENCE	233
4.5	PROGRAMME 5: PROTECTION AND SECURITY SERVICES	247

SOUTH AFRICAN POLICE SERVICE | ANNUAL REPORT 2019/2020

ii)

5.	TRANSFER PAYMENTS	259
5.1	TRANSFER PAYMENTS TO PUBLIC ENTITIES	259
5.2	TRANSFER PAYMENTS TO ALL ORGANISATIONS, OTHER THAN PUBLIC ENTITIES	259
6.	CONDITIONAL GRANTS	259
6.1	CONDITIONAL GRANTS AND EARMARKED FUNDS PAID	259
7.	DONOR FUNDS	260
8.	CAPITAL INVESTMENT	264

PART C: GOVERNANCE

1.	INTRODUCTION	275
2.	RISK MANAGEMENT	275
3.	FRAUD AND CORRUPTION	277
4.	MINIMISING CONFLICT OF INTEREST	288
5.	CODE OF CONDUCT	289
6.	SAFETY, HEALTH AND ENVIRONMENTAL ISSUES	290
7.	PARLIAMENTARY COMMITTEES	293
8.	STANDING COMMITTEE ON PUBLIC ACCOUNTS RESOLUTIONS	298
9.	PRIOR MODIFICATIONS TO AUDIT REPORTS	299
10.	INTERNAL CONTROL UNIT	306
11.	INTERNAL AUDIT AND AUDIT COMMITTEE	307
11.1	INTERNAL AUDIT ACTIVITY	307
11.2	AUDIT COMMITTEE REPORT	308
12.	BROAD-BASED BLACK ECONOMIC COMPLIANCE PERFORMANCE INFORMATION	313

PART D: HUMAN RESOURCE MANAGEMENT

1.	INTRODUCTION	315
2.	OVERVIEW OF HUMAN RESOURCES	315
3.	HUMAN RESOURCES OVERSIGHT STATISTICS	319
3.1	EXPENDITURE	319
3.2	EMPLOYMENT	322
3.3	FILLING OF SENIOR MANAGEMENT SERVICE POSTS	323
3.4	JOB EVALUATION	325
3.5	EMPLOYMENT CHANGES	326
3.6	EMPLOYMENT EQUITY	330
3.7	PERFORMANCE	334
3.8	PERFORMANCE REWARDS	335
3.9	FOREIGN WORKERS	336

i

3.10	LEAVE UTILISATION	337	
3.11	COMMUNICABLE AND NON-COMMUNICABLE DISEASES AND HEALTH PROMOTION PROGRAMMES	340	
3.12	LABOUR RELATIONS	344	
3.13	SKILLS DEVELOPMENT	348	
3.14	INJURY ON DUTY	350	
3.15	UTILISATION OF CONSULTANTS	350	
PART E			
REPOR	REPORT OF THE AUDITOR-GENERAL TO PARLIAMENT ON VOTE NO 23 352		
ANNU	ANNUAL FINANCIAL STATEMENTS 360		

EN	DN	ΟΤ	ES
		~.	

)

447

 \vee

PARTA GENERAL INFORMATION

1. GENERAL INFORMATION OF THE DEPARTMENT

POSTAL ADDRESS:

Private Bag X94 PRETORIA 0001

TELEPHONE NUMBER: +27 12 393 1001

FAX NUMBER: +27 12 393 2819

WEBSITE ADDRESS: www.saps.gov.za



2. LIST OF ABBREVIATIONS/ACRONYMS

4IR	Fourth Industrial Revolution
AFIS	Automatic Fingerprints Identification System
AGSA	Auditor-General of South Africa
APP	Annual Performance Plan
AU	African Union
BAC	Bid Adjudication Committee
BBBEE	Broad-Based Black Economic Empowerment
BRV	Bullet-Resistant Vest
CAS	Crime Administration System
CATS	Cash Transaction System
ссти	Closed-Circuit Television
CFR	Central Firearm Register
CIT	Cash-in-Transit
CJS	Criminal Justice System
COGTA	Department of Cooperative Governance and Traditional Affairs
COVID-19	Coronavirus Disease 2019
CPF	Community Police Forum
CSPS	Civilian Secretariat for Police Service
DIRCO	Department of International Relations and Cooperation
DLO	Designated Liquor Officer
DNA	Deoxyribonucleic Acid
DOJ&CD	Department of Justice and Constitutional Development
DoT	Department of Tourism
DPCI	Directorate for Priority Crime Investigation
DPSA	Department of Public Service and Administration
DSO	Designated Second-Hand Goods Officer
DTI	Department of Trade and Industry
EFRS	Enhanced Firearms Register System
EHW	Employee Health and Wellness
EMCS	Enhanced Movement Control System
ETD	Education, Training and Development

Electronic Telephone Management
European Union
End-User Equipment
Federal Bureau of Investigations
Firearms, Liquor and Second-Hand Goods Service
Family Violence, Child Protection and Sexual Offences
Forensic Science Laboratory
Forensic Social Worker
Grievous Bodily Harm
Gender-Based Violence
Gender-Based Violence and Femicide
Government Employees Medical Scheme
Government Employee Pension Fund
Human Immunodeficiency Virus/Acquired Immunodeficiency Syndrome
Health Risk Assessments
Integrated Ballistics Identification System
Investigation Case Docket Management System
International Cooperation, Trade and Security
Integrated Justice System
International Law Enforcement Academy
International Criminal Police Organisation
Independent Police Investigative Directorate
Integrated Persons Management
Information Systems/Information and Communication Technology
Justice, Crime Prevention and Security
Local Area Network
Local Criminal Record Centre
Movement Control System
Middle Management Service
Medium-Term Expenditure Framework
Medium-Term Strategic Framework
National Joint Operational Centre

_		
	NATJOINTS	National Joint Operational and Intelligence Structure
	NCB	National Central Bureau
	NCCF	National Crime Combating Forum
	NDMP	National Drug Master Plan
	NDP	National Development Plan
	NFDD	National Forensic DNA Database
	NFMCCC	National Non-ferrous Metals Crime Combating Committee Forum
	NICOC	National Intelligence Coordinating Committee
	NIU	National Intervention Unit
	NKP	National Key Point
	NOC	National Operational Coordination
	NPA	National Prosecuting Authority
	NPIS	National Photo Image System
	NQF	National Qualifications Framework
	NRSS	National Rural Safety Strategy
	NSPCA	National Society for the Prevention of Cruelty to Animals
	occ	Operational Command Centre
	ORTIA	OR Tambo International Airport
	PCoP	Portfolio Committee on Police
	PERSAL	Personnel and Salary System
	PERSAP	Personnel and Salary Sub System
	PIVA	Person Identification and Verification Application
	POCA	Prevention of Organised Crime Act
	POLFIN	Police Financial Management System
	POLMED	Police Medical Aid
	POP	Public Order Policing
	PPE	Personal Protective Equipment
	PPPFA	Preferential Procurement Policy Framework Act
	PPS	Presidential Protection Service
	PRASA	Passenger Rail Agency of South Africa
	PSA	Public Service Act
	PSCBC	Public Service Coordinating Bargaining Council

PSIRA	Private Security Industry Regulatory Authority
PSS	Protection and Security Services
RIMAS	Risk Information Management Support System
RPAS	Remotely Piloted Aircraft System
RPL	Recognition of Prior Learning
RSA	Republic of South Africa
SADC	Southern African Development Community
SANDF	South African National Defence Force
SANEB	South African Narcotic Enforcement Bureau
SAPS	South African Police Service
SARPCCO	Southern African Regional Police Chiefs Cooperation Organisation
SARS	South African Revenue Services
SASSETA	Safety and Security Sector Education and Training Authority
SAVC	South African Veterinary Council
SCOPA	Standing Committee on Public Accounts
SHE	Safety, Health and Environmental
SITA	State Information Technology Agency
SMS	Senior Management Service
SONA	State of the Nation Address
SOP	Standard Operating Procedure
STF	Special Task Force
ТВ	Tuberculosis
TPP	Training Provisioning Plan
TRT	Tactical Response Team
UAMP	User Asset Management Plan
UK	United Kingdom
UN	United Nations
USA	United States of America
USSD	Unstructured Supplementary Service Data
VCP	Vehicle Check Point
VFR	Victim-Friendly Room
VIP	Very Important Person
WAN	Wide Area Network

)

5

3. FOREWORD BY THE MINISTER

As the Police Minister, I am appreciative of the hard work that the Department has put in over the past twelve months (2019/2020).

Late in 2019, we as the South African Police Service (SAPS) adopted the slogan "**Zizojika Izinto**" for our Safer Festive Season Operations. We had no idea that, indeed **Zizojika Izinto** – life would change not just for us as the SAPS, but for the whole world. This global health crisis has turned the world upside down. You as members have not been cushioned from the impact. I remain encouraged by your resilience, as you continue to be at the coalface of a global pandemic.



GENERAL BH CELE, MP Minister of Police

You have manned numerous roadblocks and maintained high visibility and patrols on beaches, in taxi ranks, markets, malls, main streets and other areas of potential mass gatherings. You also have closed down illegal operations.

I salute the fallen officers and honour their service to the nation. I also want to send a message of heartfelt condolences to the families left behind. Find comfort in knowing that you will be taken care of, as per SAPS protocols.

The National Development Plan (NDP), 2030 and the Medium-Term Strategic Framework (MTSF) (2019-2024) prioritise the improvement in corruption perception, reduced organised crime, improvement of feelings of safety and security in communities, including improved police visibility and the reduction of violent crime and levels of violent crime against women and children, which also necessitates the thorough and responsive investigation of crimes that are reported to the SAPS.

The country is currently grappling with the crippling effects of serious corruption and fraud, which necessitates its prioritisation in the NDP, 2030 and MTSF (2019-2024). The public simply wants to see concrete action taken by the Criminal Justice System (CJS), in response to the multitude of allegations of serious corruption, in both the public and private sectors, which have surfaced in the recent past. Unfortunately, there are also a handful of officers, who have embarrassed the Department by breaking the very rules that they were meant to enforce, but the majority of you continue to serve your country with excellence and pride.

Fraud and corruption is a serious national security threat that undermines the authority of the State and the economic development of the country. The country faces intolerably high levels of corruption within the public and private sectors, which undermines the rule of law and impedes Government's efforts to achieve its socio-economic development and service delivery objectives to overcome inequality.

I want to thank you, the men and women, for rendering effective services at police stations, especially to victims of domestic and Gender-Based Violence (GBV). You are encouraged to continue improving your responses to crimes committed against women, children and all vulnerable groups. Continue to treat victims who come to you with empathy and investigate all the cases thoroughly and leave no stone unturned in bringing perpetrators to book. Fighting GBV must always remain a priority.

While your role has always been important in defending the communities that you serve, this time you have been sent on an extra mission to protect South Africans against both enemies. I call on every member of this proud organisation, to continue to serve and protect with selfless patriotism and dedication, in the fight against the Coronavirus Disease 2019 (COVID-19) and beyond.

Communities, who are the SAPS's biggest allies, thank you for your continued support and partnership of policing efforts. We know that your role is critical to us, as we continue to stamp the authority of the State.

I want to reassure you, that as your Minister, I am fully behind you during this difficult time that lies ahead, in the 2020/2021 financial year.

GENERAL BH CELE, MP Minister of Police

9 November 2020



4. DEPUTY MINISTER'S STATEMENT

Asocially unified and safe South Africa requires a series of interconnecting interventions that would unite our beautiful country. Achieving social cohesion and safer communities requires strengthening criminal justice platforms, police services and community participation in policing.

The unacceptable levels of crime in South Africa, especially serious and violent crime, result in people of South Africa living in fear and feeling unsafe, particularly vulnerable groups, such as women and children.



Mr CC MATHALE, MP Deputy Minister of Police

The police cannot easily address these crimes by conventional policing strategies. Liquor, substance abuse and environmental design

factors also continue to play a pivotal role in the commission of these crimes. Crime is a social phenomenon that cannot be prevented by the police alone, therefore partnerships are crucial in the fight against crime.

Community Police Forums (CPFs) play a pivotal role in the building of partnerships, sharing information between the police and the community and tapping into resident's knowledge and expertise. Consultative and partnership policing fosters good relationships between a vast number of stakeholders; including Government departments, municipalities, businesses, civil society and other interest groups. CPFs remains an invaluable and indispensable platform, for both problem identification, as well as problem solving.

Organised crime continues to be a threat to the authority of the State and the safety and security of the citizens of South Africa. Organised criminal groups and syndicates use illegal and legal methods of targeting vulnerable sectors of society, by exploiting inequitable socio-economic imbalances that are inherent in the South African Society and thereby, also posing a major threat to the legitimate economy.

The dismantling of clandestine illicit drug laboratories and the confiscation of illegal drugs occurs at a local level, as sophisticated organised drug syndicates embed themselves in local communities, but ply their trade locally, regionally and transnationally.

The Fourth Industrial Revolution (4IR) implies significant technological advancements for the country and the continent, but also involves significant risk. The threat to the South African economy and population posed by the malicious and criminal targeting of cyberspace is significant and must be countered and acted upon, through the appropriate development and implementation of legislation, policy, as well as strategic and operational responses. These responses require a collaborative, preventive effort from all sectors, supported by the Justice, Crime Prevention and Security (JCPS) Cluster. Cybercrime has been described as being indiscriminate to the targets and having a catastrophic impact on individuals, economic growth, jobs and investment.

The 2019/2020 Annual Report of the SAPS represents the efforts made by the Department in crime fighting strategies and plans. The monitoring and reporting of the progress made by the Department in the previous financial year is very important, as it enables transparent management of resources and accountability to the plans made towards achieving the set objectives. With the current realities of the COVID-19 pandemic, this will allow the Department to reflect and review



the current operational activities, to ensure that performance on the planned targets are not compromised. I pledge to give continuous support to the management and members of the SAPS towards reinverting the wheel, in order to ensure that we achieve our goal towards the Department's mandate of serving the people of South Africa.

o lo

Mr CC MATHALE, MP Deputy Minister of Police

9 November 2020

5. REPORT OF THE ACCOUNTING OFFICER

OVERVIEW OF THE OPERATIONS OF THE DEPARTMENT

Another financial year has drawn to a conclusion. I am proud as the National Commissioner, to present the Annual Report (2019/2020) for the SAPS. The year that has passed, has come with its many trials and tribulations. We, as the Department, must build on the progress we have made in the previous financial year, as well as over the 2014-2020 Strategic Plan cycle. Our journey



GENERAL KJ SITOLE (SOEG) National Commissioner

continues, but requires us all to be resolute in our approach to implement actions outlined in Government's programmes of action, the SAPS annual and Strategic Plans. There is only 10 years left for the realisation of the NDP, 2030 targets. Have we achieved enough and what more can be done, to ensure a positive trajectory towards 2030. The MTSF (2019-2024) is the penultimate five-year implementation plan towards the implementation of the NDP, 2030 and translates the ruling party's electoral mandate into Government's priorities over a five-year period. The priorities as contained in the MTSF (2019-2024), which will and can be achieved through the joint efforts of Government, the private sector and civil society, are as follows:

- Priority 1: Capable, Ethical and Developmental State
- Priority 2: Economic Transformation and Job Creation
- Priority 3: Education, Skills and Health
- Priority 4: Consolidating the Social Wage through Reliable and Quality Basic Services
- Priority 5: Spatial Integration, Human Settlements and Local Government
- Priority 6: Social Cohesion and Safe Communities
- Priority 7: A Better Africa and World

During lockdown level five, we had the unpleasant task of arresting some of our own, who were found to be on the wrong side of the law. Our efforts with other law enforcement agencies, including the South African National Defence Force (SANDF), Metropolitan Police Departments and our prison authorities, contributed to ensuring the maintenance of law and order during the initial stages of the lockdown.

It has been a tough fight and although the Coronavirus has made us change our way of life we, as a nation, have proven that we can adapt. The winter season has seen a spike in infections and several deaths, but our health practitioners at the frontlines have bolstered their efforts to heal the afflicted. Many of our brave men and women in blue, working tirelessly to prevent the spreading of COVID-19, by enforcing the lockdown regulations, in addition to their usual crime fighting duties, have fallen victim to the virus. The organisation will continue to comply with and, where necessary, improve measures to contain and manage COVID-19.

It is disheartening that our police officials who work so hard, under difficult circumstances, to protect communities, are attacked and killed while executing their law enforcement duties. I am confident that the implementation of the 72-Hour Activation Plan, which includes the mobilisation of Crime Intelligence, Forensic Services and the Hawks will yield positive results.

On behalf of the entire SAPS family, I would like to personally pay tribute, to those members who placed their lives on the line, to ensure that the people of South Africa are protected against crime, as well as against this virus.

I have also conveyed my sincere condolences to the families of our fallen colleagues and thanked them for the decades the members have served in the SAPS, as well as for allowing them to serve during these trying times.

While our aim as an organisation is to ensure that we prevent, combat and investigate crime, the good health, safety and wellbeing of our members remains a responsibility that the management of the Service does not take lightly. Through the Service's Employee Health and Wellness (EHW) Component, the Service is continuously providing the necessary psychological support to infected and affected members and their families, through a number of interventions, such as counselling, daily devotions and visits to SAPS premises and roadblocks.

Recently, we have seen an increase in reports of GBV, which usually resulted in femicide. The way of thinking of society, in general, needs to be changed, in order to stop GBV. This is a deep seated social ill that needs to be addressed by all spheres of society and Government, if it is ever to be rooted out. As the SAPS, we are doing our utmost to make reporting GBV easier and more comfortable for victims through our victim-friendly facilities and we provide counselling and allocate specialised detectives to their cases. Our police officers have been hard at work in bringing the perpetrators of GBV to book and giving victims of crime and their families the justice that they deserve. We have cases at various stages of the CJS.

The SAPS will ensure that no perpetrator of violence against women and children will go unpunished. We urge all victims and members of the community, who witness or even suspect abuse, to report it to the police before it is too late to help. We do not just want to bring closure to the families of the deceased – we want to prevent these horrendous murders.

STAFF ESTABLISHMENT OF THE SAPS

The financial constraints that Government is facing, which translates into fiscal limitations being imposed on all government departments, are increasingly complicating the SAPS's ability to effectively respond to its constitutional mandate, as per Section 205(3) of the Constitution of the Republic of South Africa, 1996 (Act No 108 of 1996). Factors, such as pervasive socio-economic inequalities, an expanding population base, globalisation and urbanisation, are placing the SAPS's human, physical and infrastructural resources under increased pressure. The sustained decline in the organisation's staff establishment, over the medium-term, despite the aforementioned factors, necessitates not only smarter, technology-driven policing, but also the prioritised capacitation and resourcing of the various functional areas that comprise the broader policing function. The SAPS will, therefore, focus on the continued capacitation of the detective service capability and specifically, the investigation of crimes against women and children; the SAPS's ability to ensure internal stability through public order policing; and specialised policing capabilities, as well as the



crime intelligence function, which supports both proactive and reactive policing. Emphasis will be placed on the requirement that there be an increasing investment in and devolution of policing resources to local level. The phased implementation of a rationalised organisational structure, during 2019/2020, will promote the resourcing of general and specialised policing capabilities, in both urban and rural settings, that provide a direct policing service to communities.

An estimated 78,1% (R316.2 billion) of the Department's budget over the medium-term, is allocated to the compensation of employees. The Department had a funded establishment of 192 431 personnel, in 2018/2019. This number decreased, by 1 000, in 2019/2020, to 191 431, due to natural attrition and remain constant over the period ahead, to remain within Government's expenditure ceiling for compensation of employees. The SAPS establishment was 187 358, at the end of March 2020 and did not achieve its target to maintain a minimum workforce of 98%. This was due to 786 employees who went on early retirement without penalties, as part of the offer from Government to reduce the public service wage bill. To minimise the impact of the expenditure ceiling on core service delivery, critical vacant funded posts, such as visible policing, forensic analysts, detectives and senior management, are still expected to be filled. The Department will also continue to prioritise its rejuvenation programme, which entails the recruitment of younger police officials at entry level, by appointing at least 3 000 trainees, annually, over the Medium-Term Expenditure Framework (MTEF) period.

PARTNERSHIP POLICING

Despite the gains that have been made towards the overall reduction in levels of serious crime over the medium-term, public trust and confidence in the SAPS are not at the desired levels, which necessitates a concerted effort by the SAPS to involve the public and relevant stakeholders in the prevention, combating and investigation of crime. The implementation of community policing concepts, such as CPFs, sector crime forums and Rural Safety Priority Committees, continues to serve as platforms of engagement between the SAPS and the community, in an effort to encourage a shared responsibility, in matters relating to the prevention of crime and community safety. At the end of March 2020, a total number of 1 149 of the 1 154 police stations had functional CPFs, 852 of the 875 identified police stations implemented sector policing and 887 of the 883 identified rural and rural/urban mixed police stations implemented the set criteria of the four pillars of the Rural Safety Strategy. A community-centred approach to policing, where specific attention is paid to the establishment and maintenance of sustainable partnerships with key local, national (including the public and private sectors) and international stakeholders. These partnerships, include international policing organisations, such as the International Criminal Police Organisation (INTERPOL) and the Southern African Regional Police Chiefs Cooperation Organisation (SARPCCO), seeking to harness innovate solutions to common challenges impacting on safety, security and economic prosperity, by focusing efforts to align and integrate the application of resources, in addressing crime-related issues that constrain or undermine socio-economic development in the country.

STABILISATION OF CRIME

Continued efforts are made to address serious crime and the need for the combating of gangsterism and substance abuse, as well as the enhanced protection of vulnerable sectors of society. The SAPS continues to focus on providing direct intervention, in support of communities plagued by gangsterism, as part of the overarching Community Policing Strategy. In the June 2019 State of the Nation Address (SONA), the President laid down the key priorities of Government, linked to the strategic direction of the country, as reflected in the NDP, 2030 and the MTSF (2019-2024).

Contact crimes increased from 618 472 reported crimes, in 2018/2019, to 622 206 reported crimes, in 2019/2020, contact-related crimes reduced from 117 814, to 112 765, property-related crimes reduced from 498 198 to 472 158 and other serious crimes reduced from 446 844 to 428 767. Overall, serious crimes reduced, by 2,7%, from 1 681 328 to 1 635 896, compared to 2018/2019.

In an effort to reduce violent crimes, a total number of 4 204 stolen/lost and illegal firearms were confiscated, including 2 277 firearms recovered/found/confiscated and forfeited to the State. A total of 459 SAPS-owned firearms were also recovered. Furthermore, 36 674 stolen/robbed vehicles and 159 234 kg cannabis, 920 659 mandrax tablets, 638 kg crystal meth (Tik-Tik), 192 kg cocaine and 313 kg heroin was also confiscated. The national average police reaction time for crimes in progress, including incidents where serious crimes were committed was 17:24 minutes, 21:13 minutes for crimes that have already taken place, with no immediate threat to the complainant or property and 19:22 minutes for crimes of a less serious nature. A total number of 1 133 891 arrests were made for serious crimes, including 310 068 arrests for contact crimes, 43 141 for contact-related crimes, 183 636 for property-related crimes and 23 024 for other serious crimes. A total of 265 915 arrests were affected for crimes dependent on police action for detection (illegal possession of firearms and ammunition, drug-related crimes, as well as driving under the influence of alcohol and drugs and sexual offences, as a result of police action).

Additional emphasis is placed on certain categories of crime that require focused attention, such as crimes against women and children. Crimes against women reduced, by 4,8% (8 613) reported crimes, from 179 683 to 171 070 and crimes against children reduced, by 6,4% (2 881) reported crimes, from 45 229 to 42 348, compared to 2018/2019.

The SAPS has identified 30 police stations, in 2019/2020, in the Gauteng, the Western Cape, KwaZulu-Natal, Mpumalanga and the Free State Provinces, referred to as the "high crime weight stations", for focused attention over the short to medium-term, which will translate into the implementation of specific proactive and reactive interventions. Reported serious crimes at the 30 high crime weight stations reduced from 237 787 reported crimes, in 2018/2019, to 204 109 reported crimes, in 2019/2020 and contact crimes reduced from 94 131 reported crimes to 94 230.

GENDER-BASED VIOLENCE

The SAPS continues to promote and protect the rights of women, children and vulnerable groups and particular attention is paid to the violence and abuse, which is perpetrated against women and children. The functioning and resourcing of various specialised units, such as the Family Violence, Child Protection and Sexual Offences (FCS) Units, have been enhanced, to address crimes against women and children. The implementation of the GBV Strategy will also assist to intensify and accelerate efforts to prevent acts of GBV, by creating multisectoral and long-term strategic interventions. The SAPS also acknowledges the rights of people with disabilities and will continue to protect and ensure full and equal enjoyment of all human rights and fundamental freedom by all persons with disabilities. In 2019/2020, a total number of 1 153 from a total of 1 154 police stations rendered a victim-friendly service to victims of rape, sexual offences, domestic violence and abuse. There are 1 090 Victim-Friendly Rooms (VFRs), including 1 001 at police stations,



38 at satellite police stations, one at a contact point, two at international airports and 48 at FCS Units.

PUBLIC DISORDER

The country has, in the past few years, experienced an upsurge in violent incidents of public disorder, which requires urgent, additional interventions from the SAPS. It is anticipated that this upsurge against state authority will not decline radically, in the foreseeable future, due to the current climate of service delivery-related protest actions and land invasions. Although the SAPS's Public Order Police capability has been largely successful in containing these incidents and has limited the use of force, the situation requires a renewed focus. In order to achieve the creation of a demilitarised, professional and well-resourced Public Order Police capacity within the SAPS, which is capable of addressing the 21st century policing demands, the SAPS implemented the Public Order Policing (POP) Strategy that was approved, on 28 June 2019.

The SAPS continues to capacitate the POP Units that it has at its disposal, to manage community protests, including the training and equipping of members to deal with crowd management. The ongoing capacitation process will encompass the implementation of the Farlam Commission recommendations. The human resource capability at POP Units increased by 320, from 5 818 members, in 2018/2019, to 6 138 members, at the end of March 2020, comprising 5 734 SAPS Act members and 404 Public Service Act (PSA) personnel. The SAPS will continue to prioritise the capacitation of the 45 Provincial POP Units, as well as the four reserve units (in Pretoria, Durban, Cape Town and Mbombela) that it has at its disposal, to manage community protests.

SAFEGUARDING SOUTH AFRICA'S BORDERS

Ports of entry and exit are the entrance and exit points for the conveyance of goods and persons entering or departing South Africa. Controlling borders and ports of entry is vital, in order to prevent the flow of contraband, illegal drugs, undocumented persons, stolen/robbed vehicles, stolen firearms, wanted persons, stock theft and human trafficking. To enhance the national security and territorial integrity at ports of entry, the SAPS continues to execute planned crime prevention and combating actions, which include roadblocks, foot and vehicle patrols, vehicle checkpoints and perimeter inspections. A total number of 3 781 planned crime prevention and combating actions were undertaken at ports of entry, in 2019/2020, including 340 roadblocks, 56 560 vehicle patrols, 10 588 vehicle checkpoints, 88 632 foot patrols and 1 247 vessel patrol inspections, to enhance the national security and territorial integrity at ports of entry. These actions led to 12 625 arrests. The SAPS implemented the Border Policing Strategy that was approved, on 26 July 2019 aimed at the seamless movement of persons and goods in and out of the country, by effectively safeguarding and securing all borders, policing crimes that may threaten the safety and security of the Republic, ensuring that the repression and prevention of transnational organised crime, illegal migration and corruption are dealt with and preserving the territorial integrity of the Republic.

PARTICIPATION IN PEACE SUPPORT

The SAPS renders specialised policing services to neighbouring countries, in fulfilment of Outcome 11 of Government's Programme of Action: "Enhanced Africa Agenda and Sustainable Development". It includes the deployment of members on peacekeeping missions and other interventions, in accordance with the United Nations (UN) Security Council Resolutions, the African Union (AU) Constitutive Act and Southern African Development Community (SADC) Agreements, as agreed on by the South African Cabinet. The activities will include, but are not limited to, crossborder operations and election observer missions. A total number of 69 members were deployed in AU/UN peacekeeping missions, in 2019/2020, including 32 members, in South Sudan and 35 members as police advisors, in Darfur¹. One member is appointed in the UN Office of Rule of Law and Security Institution, in New York and one female member is appointed as the Senior Police Coordinator, in Somalia.

CRIME DETECTION

The Detective Service Division comprises: Crime Investigation Service; FCS Investigation Service; Specific Crime Investigations; Organised and Commercial Crime Investigation; and Anti-Corruption outside the mandate of the Directorate for Priority Crime Investigation (DPCI). In 2019/2020, the detection rate for all serious crimes combined decreased, by 0,20% to 36,17%. Contact crimes decreased, by 1,45% to 49,13% and other serious crimes, by 0,26% to 35,90%. Contact-related crimes increased, by 0,50% to 50,31% and property-related crimes, by 0,16% to 15,67%. The trial-ready case docket rate for all serious crimes combined increased, by 3,34% to 93,26%. Other serious crimes increased, by 5,30% to 93,36%, property-related crimes, by 2,91% to 93,80%, contact crimes, by 2,80% to 92,94% and contact-related crimes, by 2,23% to 94,99%. The detection rate for criminal and violent conduct in public protests decreased, by 0,01% to 46,91%. The trial-ready case docket rate increased, by 0,03% to 95,63%. The detection rate for crimes against children decreased, by 3,05% to 66,14% and the trial-ready case docket rate increased, by 5,24% to 91,36%. The detection rate for crimes against women decreased, by 0,89% to 72,92% and the trial-ready case docket rate increased, by 2,91% to 92,99%.

An integrated approach to the detection of crime is being applied, in order to align the various investigative capabilities, including both general and specialised investigation and the support to the investigation of crime. The Detective Service Helpline, which was launched, in January 2016, continued to contribute to the solving of volumes of complex investigative enquiries. The helpline provides support to detectives in need of information about any aspect related to the investigation of crime. Detectives are encouraged to consult the Detective Helpline when in need of support to obtain the correct information in the investigation of crime or to share best investigative practices or if they need to consult with Legal and Policy Services or if there is a need for understanding National Instructions, Standing Orders and policies. The "MySAPS" Application was launched, in October 2019, in Umlazi, in the KwaZulu-Natal Province. The application was developed by Vodacom SA and allow citizens to submit a crime tip-off anonymously to the SAPS' Crime Stop, via a smartphone.

MISSING PERSONS

The SAPS and social media giant, Facebook, joined hands, in 2020, to strengthen the tracing of missing children, through the use of the child abduction emergency alert platform, which is commonly known as the Amber Alert, aimed at activating and sending the details and photograph of the missing child on Facebook, to alert users to be on the lookout for a reported missing child. South Africa is the first country in Africa to receive this programme and the 23rd in the world.

NATIONAL PRIORITY OFFENCES

The DPCI, through a multidisciplinary approach, conducts major case and project driven investigations that are based on threat assessments in the following three strategic focus areas, namely; Serious Corruption Investigations; Serious Organised Crime Investigations; and Serious Commercial Crime Investigations. The Priority Crime Specialised Investigation Unit and the Priority Crime Management Centre provide specialised investigative and operational support in these investigations.

The percentage trial-ready case dockets for fraud and corruption by individuals within the JCPS Cluster, increased from 82,37%, in 2018/2019 to 89,63%, in 2019/2020 against the planned target of 77%, an increase of 7,26%. The conviction rate was 92,72%. The trial-ready rate for fraud and corruption within the public sector was 88,89% and 76,51% within the private sector. The conviction rates were 100% and 98,00%, respectively.

The trial-ready case docket rate for serious commercial crime-related charges decreased, by 10,58% from 74,37% to 63,79%. This was due to witnesses in municipal fraud and corruption investigations that are sometimes reluctant to come forward or hand over evidential material, delays in the finalisation of forensic audit reports and some delays in case dockets submitted to the National Prosecuting Authority (NPA) for decision, due to the high volume of cases. The conviction rate was 98,15% or 37 700 from a total of 38 409 charges.

Serious Organised Crime Units investigate national priority offences, through serious organised crime project investigations. In 2019/2020, 70,00% or seven from a total of 10 of registered serious organised crime project investigations were successfully closed. The South African Narcotic Enforcement Bureau (SANEB) successfully identified and dismantled 24 clandestine drug laboratories, resulting in an achievement of 100% and the arresting of 56 suspects.

A total of 73 from a total of 91 or 80,22% of specialised cybercrime investigative support case files were successfully investigated. The target, in 2019/2020 was 55,00%.

FORENSIC SERVICES

The SAPS remains committed towards the realisation of processing the different categories of exhibits(entries), namely; routine case exhibits(entries), non-routine case exhibits(entries), priority case exhibits(entries) and intelligence case exhibits(entries). The backlog of cases exhibits(entries), not yet finalised, are also addressed. During 2019/2020, a total number of 122 609 or 63,75% from a total of 192 319 routine case exhibits(entries) received, were finalised, within 35 calendar days, compared to 171 989 or 71,92% from a total of 239 123, during 2018/2019, a decrease of 5,78%. The Forensic Science Laboratory (FSL) achieved a 79,67% or 3 794 from a total of 4 762 completion rate, with regard to non-routine case exhibits(entries), within the planned turnaround time of 113 calendar days, compared to a 91,66% or 5 034 from a total of 5 492 completion rate, during the previous financial year. The performance decreased by 11,99%, compared to 2018/2019. Non-routine case exhibits(entries) are mainly case exhibits(entries) that require research and/ or extraordinary timely effort, thus consuming more time and resources to complete. A total of 29 152 from a total of 48 694 or 59,86% Biology Intelligence case exhibits(entries) were finalised, within the planned turnaround time of 90 calendar days. The backlog of cases exhibits(entries) increased from 2,48%, to 27,06%, from 2018/2019, portraying a 24,58% increase. A total of 98 238



case exhibits(entries) are yet to be attended to. This surpasses the international norm of 10%, by 14,58%.

The Criminal Record and Crime Scene Management processed 96,85% previous conviction reports within 15 calendar days, which is a 1,37% decrease, compared to the 2018/2019 achievement of 98,22%. The number of requests for fingerprint searches decreased, by 74,71%, compared to 2018/2019. From the 539 131 requests received, 49,81% were for criminal fingerprint searches and 50,19%, were non-criminal fingerprint searches, such as in the case of professional driver's permits and pre-employment screening. From the 268 568 criminal fingerprint searches conducted, 48,40% were first offenders (people who had no previous convictions recorded against them), whilst 51,60% resulted in previous convictions being identified and verified. A further 108 532 requests were received for fingerprint searches related to firearm license applications, of which 86 803 or 79,98% were processed, within 15 calendar days.

PROACTIVE AND REACTIVE CRIME INTELLIGENCE

In 2019/2020, a total of 799 network operations were successfully terminated, to infiltrate/penetrate criminal groupings/syndicates, 6 523 security risk and vetting assessments were conducted and 250 835 intelligence reports were operationalised. Intelligence reports consist of proactive and reactive intelligence reports. Proactive intelligence reports, include threat and risk assessments and early warning reports, in support of proactive operations and reactive intelligence reports, include profiles and intelligence analysis reports, such as communication analysis reports, association/ network analysis reports. A total of 10 cross-border operations and 20 arrests of identified transnational crime suspects were facilitated, on request from INTERPOL member countries. A further 13 identified transnational crime suspects were arrested, but the files could not be finalised, due to outstanding court proceedings, mutual legal assistance and outstanding requests for extradition/arrest.

PROTECTION AND SECURITY SERVICES

In 2019/2020, the Protection and Security Services (PSS) Division and the Presidential Protection Service (PPS) Component provided in-transit protection to identified VIPs, as well as static protection at identified government installations and identified VIP residences, without any security breaches. A total number of 132 strategic installations were audited and 217 National Key Points (NKPs) were evaluated.

The 2014-2020 Strategic Plan has allowed the organisation to define the direction it needs to achieve its objectives and goals, which are in line with the vision and mission of the organisation. The financial year 2019/2020, was the final year of the Strategic Plan cycle, which will indicate how far the organisation has gone in implementing the plans towards meeting the set objectives. Therefore, the outputs reflected in the 2019/2020 Annual Report would also articulate the outcomes of the organisation for the past six years. The success of accomplishing these milestones can be also attributed to the efforts the SAPS has made in strengthening the collaboration with all stakeholders, within all sectors, who provide services, to ensure that the organisation is functioning to its full potential. Over the medium-term, the Department will continue to focus on implementing the MTSF (2019-2024) and the SAPS Strategic Plan, 2020 to 2025. Members of the SAPS remain committed to the fight against this virus, while also ensuring that the people of South Africa are and feel safe against any form of criminality.

OVERVIEW OF THE FINANCIAL RESULTS OF THE DEPARTMENT

DEPARTMENTAL RECEIPTS

Departmental receipts	2019/2020			2018/2019		
	Estimate	Actual amount collected	(Over)/ under collection	Estimate	Actual amount collected	(Over)/ under collection
	R'000	R'000	R'000	R'000	R'000	R'000
Sale of goods and services other than capital assets	304 622	331 208	(26 586)	305 352	329 367	(24 015)
Fines, penalties and forfeits	13 700	43 394	(29 694)	7 338	6 732	606
Interest, dividends and rent on land	1 325	1 755	(430)	1 125	1 333	(208)
Sale of capital assets	65 165	85 536	(20 371)	82 500	86 231	(3 731)
Financial transactions in assets and liabilities	145 594	139 810	5 784	144 063	139 486	4 577
Total	530 406	601 703	(71 297)	540 378	563 149	(22 771)

Departmental revenue collection destined for the National Revenue Fund, is mostly derived from services rendered to the public (such as firearm license applications, photocopies of accident reports and statements), disposal of departmental assets at auctions, forfeits (as a result of criminal activities) and the recovery of debt raised.

All fees, charges and tariffs, which are not fixed by law, are addressed by the Department's Tariff Committee.

The reasons for deviation on performance are as follows:

- Sale of goods and services produced by the Department: The positive deviation of R26,586 million is, inter alia, due to the increase of commission on insurance deductions on the Personnel and Salary System (PERSAL) (R1,7 million), the increase in police services rendered (R16,4 million), the increase in administrative fees charged (R4,8 million), as well as an increase of R3,3 million on boarding fees for residential accommodation.
- » **Fines, penalties and forfeits:** The positive deviation of R29,694 million is mainly due to money forfeited to the State, during the latter part of the financial year that was not foreseen.
- » Sale of capital assets: The positive deviation of R20,371 million is mainly due to more money collected at auctions, held for transport equipment, especially during the latter part of the reporting period.
- » **Financial transactions in assets and liabilities:** Recovery of debt related to previous financial years was lower than anticipated and that contributed to the deviation of R5,784 million.

PROGRAMME EXPENDITURE

The total expenditure, for the 2019/2020 financial year, amounted to R96 073 216 562, which represents a spending rate of 99,2%. An amount of R754,044 million remained from the voted allocation for the financial year. The expenditure was made up as follows:

	2019/2020			2018/2019		
Programmes	Final appropriation	Actual expenditure	(Over)/ under expenditure	Final appropriation	Actual expenditure	(Over)/ under expenditure
	R'000	R'000	R'000	R'000	R'000	R'000
Administration	20 151 549	19 922 542	229 007	18 723 241	18 600 634	122 607
Visible Policing	49 793 729	49 748 382	45 347	47 118 958	47 117 278	1 680
Detective Services	19 347 109	18 867 419	479 690	18 959 298	17 828 166	1 131 132
Crime Intelligence	4 155 774	4 155 774	0	3 882 235	3 882 235	0
Protection and Security Services	3 379 100	3 379 100	0	3 000 429	3 000 429	0
Total	96 827 261	96 073 217	754 044	91 684 161	90 428 742	1 255 419

VIREMENTS/ROLLOVERS

In respect of virements applied, the National Treasury provided approval that the Department may utilise some funds allocated as specifically and exclusively appropriated, capital projects, as well as other underperforming areas in capital assets, in order to defray financial pressures experienced in goods and services expenditure. The Accounting Officer approved the following amounts to be viremented between the programmes of the Vote: Police, for the 2019/2020 financial year.

Programmes	Adjusted estimates	Actual expenditure	Virement	Variance
	R'000	R'000	R'000	%
Administration	20 442 930	19 922 542	(291 381)	(1,43%)
Visible Policing	49 912 518	49 748 382	(118 799)	(0,24%)
Detective Services	19 230 182	18 867 419	116 927	0,61%
Crime Intelligence	4 092 713	4 155 774	63 061	1,54%
Protection and Security Services	3 1 48 908	3 379 100	230 192	7,31%
Total	96 827 261	96 073 217	-	-

PROGRAMME 1: ADMINISTRATION

A net underspending of 1,43% realised, as a result of decreased spending on compensation of employees in this Programme, which required funding reprioritisation towards compensation in other programmes. In addition, lower than planned spending on uniform, due to the unavailability of contracts to source the identified requirements, hosting and network upgrades within the information technology environment and capital works building projects could also not utilise funding available for such. National Treasury's approval was obtained to shift funding from

perceived underperforming capital items to other goods and services environments, essentially focusing on critical procurement for COVID-19 that had to be embarked upon, of which no allocation existed at the time.

PROGRAMME 2: VISIBLE POLICING

A net underspending of R118,8 million realised on the largest programme that had been allocated more than 51% or R49,9 billion of the total budget. The underspending on the Programme is marginal, i.e. 0,24% that was mainly as a result of relative small reduced spending levels on different categories, such as machinery, households, contractors and lower levels of spending on invoices received in the facilities environment for reimbursements to Public Works (devolved functions). However, travel and subsistence realised increased expenditure, mainly as a result of insufficient funding allocated for the 2019 General Election and for crime stabilisation interventions that resulted in additional operational deployment costs.

PROGRAMME 3: DETECTIVE SERVICES

A marginal net overspending of 0,61% realised on the Programme, mainly as a result of increased spending levels on fleet services and contractors within goods and services. The overspending on the Programme is marginal, i.e. R116, 9 million.

PROGRAMME 4: CRIME INTELLIGENCE

The total net overspending of R63,1 million on this Programme essentially realised, as a result of increased spending on compensation of employees. Budget reductions on compensation of employees introduced in a previous MTEF and housing rental allowance de-linked and extended to spouses, in terms of a Public Service Coordinating Bargaining Council (PSCBC) agreement, contributed towards the compensation pressures in this Programme. Compensation of employees contributes to a weight of more than 91% of this Programme. Overspending on the Programme is 1,54%.

PROGRAMME 5: PROTECTION AND SECURITY SERVICES

A net overspending of 7,31% realised on total programme spending, mainly as a result of increased spending on compensation of employees. Compensation of employees contributes to a weight of more than 89% of this Programme. Budget reductions on compensation of employees introduced in a previous MTEF, overtime payable, re-grading of protectors and housing rental allowance de-linked and extended to spouses, in terms of a PSCBC agreement, contributed towards the compensation pressures.

UNAUTHORISED, FRUITLESS AND WASTEFUL EXPENDITURE

There is no unauthorised expenditure for the reporting period. Confirmed fruitless and wasteful expenditure for the reporting period is R91 755 405. Transactions with a value of R2 743 585.71 are

under investigation, as possible fruitless and wasteful expenditure. Refer to Part E: Notes to the Financial Statements.

FUTURE PLANS OF THE DEPARTMENT

Chapter 12 of the NDP, 2030 outlines a vision to build safer communities through demilitarising and professionalising the police service and adopting an integrated and holistic approach to safety and security in South Africa. This vision is given expression by Priority 6 (Social Cohesion and Safe Communities) of Government's MTSF (2019-2024), with which the work of the Department of Police is aligned. Accordingly, over the medium-term, the SAPS will focus on: strengthening safety in communities, through community policing forums; reducing violent crime, specifically those committed against women and children; employing the stabilisation and normalisation approaches to fighting crime; and improving capacity for specialised investigations.

Below is the SAPS budget breakdown, per programme to make evident the original budget allocation and the adjusted budget allocation, for the 2020/2021 financial year:

Programmes	Initial budget	Adjusted budget	
	R'000	R'000	
Programme 1: Administration	20 912 779	20 094 579	
Programme 2: Visible Policing	52 327 272	57 048 272	
Programme 3: Detective Services	20 624 159	20 491 359	
Programme 4: Crime Intelligence	4 403 531	4 403 531	
Programme 5: Protection and Security Services	3 443 292	3 373 292	
Total	101 711 033	105 411 033	

Expenditure is expected to increase at an average annual rate of 5,2%, from R96,7 billion, in 2019/2020 to R112,7 billion, in 2022/2023. As policing is labour intensive, spending on compensation of employees accounts for 79,7% (R257,9 billion) of the Department's total expenditure, over the medium-term. The Department's budget for compensation of employees was reduced by R2,6 billion, over the MTEF period. Of this, R1 billion was due to a technical downward adjustment to align the rate of increase in spending on compensation of employees with the revised rate of inflation.

The remaining R1,6 billion represents estimated savings to be derived from implementing early retirement without penalisation of pension benefits for employees whose applications will be submitted for approval by the Minister of Police. In 2019/2020, the SAPS received more than 3 000 applications from staff seeking early retirement. As a result, the Department's funded establishment is expected to decrease from 192 412 posts, in 2019/2020 to 187 433 posts, in 2022/2023. To provide for pension benefits R500 million is allocated to the SAPS over the medium-term, for the payment of costs related to early retirement, such as capped leave of more than 160 days, as well as medical subsidy.

Excluding the reductions on compensation of employees, Cabinet has approved further baseline reductions on the Department's budget amounting to R2,9 billion, over the medium-term. These reductions will mainly be on goods and services to align the Department's budget with Government's overall expenditure ceiling. To minimise the effect on service delivery, some of these reductions will be on non-core goods and services items, such as communications, minor assets and



consumables, such as stationery and office supplies. In addition, R2,8 billion has been reprioritised over the MTEF period from funds previously allocated to the SAPS for the implementation of the CJS Seven Point Plan. These funds have been shifted to other departments in the JCPS Cluster and will form part of implementing the broader integrated criminal justice strategy.

The COVID-19 pandemic has drastically redefined policing with social distancing being the new normal and deployment at Community Service Centres, operational policing suddenly demands a different Standard Operating Procedure (SOP).

The 2020/2021 financial year marks the third cycle since the pronouncement to address the backlog of promotions of 69 219 SAPS members. In the past two years, a total of 48 067 members have been promoted through grade progression with a total budget of R1,330 billion. A total of 10 614 members will be grade progressed, during 2020/2021 with a budget of R172,9 million. Furthermore, on post promotions a total of 6 000 posts are included, in the 2020/2021 financial year, with an allocated budget of R129 million.

The establishment of the Detective Academy has led the international benchmarking team to the Federal Bureau of Investigation (FBI) Academy, in the United States of America (USA) and similar bodies, in China and the United Kingdom.

Training of new recruits - The recruitment process for 7 000 police trainee posts was at an advanced stage when the process was suspended, due to the COVID-19 restrictions of social distancing. The following approach is being considered for the filling of the 7 000 entry-level posts:

Intake 1: 3 000 active serving reservists, in October 2020.

Intake 2: 4 000 external applicants from the community at large, who applied during September/ October 2020 for positions, as police trainees to commence basic training, in January 2021.

- » Police visibility The branding of SAPS vehicles, including the fitment of blue lights, is receiving priority within SAPS Supply Chain Management.
- » Investment in technology A task team has been established to look into coordinated development of a SAPS integrated strategy and response plan to deal with the 4IR.
- » Crime Intelligence Crime Intelligence is in its second year of implementing the Crime Intelligence Corporate Renewal Strategy, which aims to capacitate the division to realise its "intelligence led policing" plan. This plan is aimed at establishing intelligence capacity at police stations.

STRENGTHENING SAFETY IN COMMUNITIES/COMMUNITY PARTICIPATION TO FIGHT CRIME

The Safer Cities Framework is envisaged to be finalised, in the 2020/2021 financial year, which provides an overarching approach for adopting a collaboration in strengthening safety and security in South Africa. The SAPS has recognised that functioning CPFs are central to the successful implementation of this Framework. This is because these forums provide a critical interface between the police at local level and the communities that they serve. Over the medium-term, the

Department will ensure that at least 99,56% of all CPFs remain functional to facilitate the successful implementation of the Safer Cities Framework.

Community participation in the fight against crime is of paramount importance, hence community outreach programmes are to be supported and funded. The SAPS Annual Performance Plan (APP), 2020/2021 prioritises the implementation of the Community-in-Blue Concept, in all nine provinces, the implementation of the Traditional Policing Concept, in three provinces, over the medium-term and the Safer Cities Framework, in ten pilot cities.

REDUCING VIOLENT CRIME, SPECIFICALLY THOSE COMMITTED AGAINST WOMEN AND CHILDREN

Government's MTSF (2019-2024) sets out objectives towards a 50% reduction in the number of violent crimes reported in South Africa, in the next 10 years. These objectives relate to reducing violence against women and children, among other things. Accordingly, targets set out in Government's MTSF (2019/2024) reflect reductions of 6,7% per year, over the next 10 years in reported contact crimes and crimes against women and children. Effectively combating these crimes requires adopting an integrated approach that involves all sectors of society, including key business industries, supported by an effective CJS that delivers quality and professional services. The implementation of the Integrated Criminal Justice Strategy, including supporting interventions related to combating violent crime and crimes against women and children have been prioritised. As such, detection rates for all contact crimes are expected to increase from 50,58%, in 2018/2019 to 56,07%, in 2022/2023; detection rates for crimes against women are expected to increase from 73,81%, in 2018/2019 to 75,35%, in 2012/2023; and detection rates for crimes against children are expected to increase from 69,19%, in 2018/2019 to 70,20%, in 2022/2023.

In responding to GBV, the SAPS has prioritised the resourcing of the FCS Units and other related mandates.

During the 2020/2021 financial year, emphasis will be placed on FCS Units and GBV, with an additional R15 million to be prioritised towards the direct resourcing of these units, in terms of goods and services, vehicle procurements, as well as other equipment. FCS Units continues to secure harsh sentences and multiple life imprisonments for GBV-related cases.

EMPLOYING THE STABILISATION AND NORMALISATION APPROACHES TO FIGHTING CRIME

Crime manifests in various forms and is largely influenced by geography, which necessitates two distinct yet interrelated operational policing approaches: the stabilisation approach, which is immediate in nature and focuses on the removal of immediate threats in identified high-crime areas and hotspots; and the normalisation approach, which is gradual in nature and addresses the root causes of crime within predetermined time frames. The stabilisation approach is supported by specific national crime prevention operations, such as Operation Fiela Reclaim II, while the normalisation approach entails the implementation of ongoing policing and law enforcement strategies. Over the medium-term, the SAPS will focus on adopting the stabilising and normalising approaches at the 30 police stations across South Africa with the highest crime rates or those that



are identified as hotspots. To facilitate their transition from stabilisation to normalisation over the medium-term, the SAPS will ensure that focused crime prevention interventions are implemented in these police stations.

RURAL SAFETY AND FARM KILLINGS

The attacks on the country's rural communities remain a serious concern, therefore a holistic approach to attacks on farms will go a long way in enhancing rural safety. The work of the reviewed National Rural Safety Strategy (NRSS) is operationalised and provides for Rural Safety Priority Committees to function at national, provincial, district and police station levels. This Strategy also empowers all role players in the rural and farming community, government departments and civil society, to get involved in these committees. These committees include the SANDF, Organised Agriculture, the Departments of Agriculture, Rural Development and Land Reform, as well as Cooperative Governance and Traditional Affairs, all whom are working alongside the SAPS. The committees will meet on a regular basis to monitor incidents of violent crime and establish trends and new developments, as well as plan interventions. The reviewed strategy also aims to redirect effective capacity, both human and physical capabilities, to where they are needed most in rural areas. The reviewed NRSS was launched, in October 2019 and will be implemented for the next five years which commenced, on 1 April 2020.

IMPROVING CAPACITY FOR SPECIALISED INVESTIGATIONS/ DIRECTORATE FOR PRIORITY CRIME INVESTIGATION

The DPCI, together with Crime Intelligence are taking the fight beyond our borders. Together, they have developed a comprehensive approach to address the full spectrum of the drug supply chain, ranging from the illicit cultivation, production, trafficking, drug couriers and drug outlets, as well as emerging threats, through the National Drug Master Plan (NDMP). To address the cross-border drug trafficking networks, the DPCI and Crime Intelligence are actively participating in trilateral planning, between South Africa, Mozambique and Tanzania, to counter heroin and other drugs entering our region, through the Indian Ocean.

Capacitating the DPCI remains a priority. Critical appointments, including that of the Deputy National Head and Provincial Heads are currently before cabinet for consideration.

The increase in cases involving serious corruption and commercial crime, over the past few years and the constant threat to safety and security posed by crimes against the State, requires that the DPCI has sufficient capacity to effectively respond to these crimes. Over the MTEF period, funds will be reprioritised, which were previously allocated to the Detective Services Programme for functions related to the CJS Seven Point Plan. These funds will be reprioritised to spending on compensation of employees in the specialised investigations environment. The funds will enable the DPCI to appoint approximately 800 additional investigators, over the medium-term. With the appointment of the additional investigators over the period ahead, the Department expects to clear this backlog and maintain a conviction rate of 70%, in respect of cases relating to serious fraud and corruption in the public and private sectors.

PUBLIC/PRIVATE PARTNERSHIPS

No Public Private Partnership arrangements/approvals exist currently.

DISCONTINUED ACTIVITIES/ACTIVITIES TO BE DISCONTINUED

None

NEW OR PROPOSED ACTIVITIES

None

SUPPLY CHAIN MANAGEMENT

UNSOLICITED BID PROPOSALS

There were no unsolicited bid proposals approved, in 2019/2020.

PROCESSES IN PLACE TO ADDRESS IRREGULAR EXPENDITURE

A National Procurement Forum was conducted, at the Supply Chain Management Division. A pocket guide, with the sole purpose of educating all support personnel and to prevent irregular expenditure, was developed. A National Irregular Expenditure Committee was established and issued an instruction for the establishment of Provincial and Divisional Irregular Expenditure Committees, who will be responsible for monitoring and ensuring the timeous finalisation of all irregular expenditure cases within their respective Divisions and/or Provinces.

CHALLENGES

There is no contracts in place for the procurement of ammunition, pyrotechnics and Bullet-Resistant Vests (BRVs). Ammunition is currently procured on a quotation basis. Bids were advertised, evaluated and are currently awaiting recommendation from the Bid Evaluation Committee and approval from the Bid Adjudication Committee (BAC). There is no contract in place for the procurement of complete BRVs, due to the fact that the SAPS is busy with a request for information for a new generation, light weight BRV. The bid for BRV spare parts was advertised and is in the process of being evaluated.

GIFTS AND DONATIONS RECEIVED, IN KIND, FROM NON-RELATED PARTIES

Donations and transfers to the value of R14 949 000.00, were received by the SAPS, in 2019/2020.

Donations and transfers to the value of R1 861 000.00, were made by the SAPS, in 2019/2020.

EXEMPTIONS AND DEVIATIONS RECEIVED FROM THE NATIONAL TREASURY

There were no deviations from financial reporting requirements submitted to the National Treasury, in the current and previous financial years.

EVENTS AFTER THE REPORTING DATE

Material events have occurred subsequent to the financial year end, that required disclosure, but no adjustment to the Annual Financial Statements, for the year ended 31 March 2020.

The global COVID-19 pandemic has led to several cases being reported, locally, in South Africa, since mid-March 2020. In this regard, the SAPS had to continue rendering and performing policing services, irrespective of the state of national disaster announced by the President. In response to this pandemic, significant adjustments and interventions had to be introduced, in order to respond positively, to curb and mitigate the outbreak of infections and the state of financial affairs of the Department that could possibly realise significant negative impact on policing.

OTHER

None

AUDIT OUTCOME

The Report of the AGSA to Parliament on Vote 23: Department of Police, for the financial year ending 31 March 2020, contains a qualified opinion on the financial statements of the Department, for the period 2019/2020. This qualification in particular, relates to the disclosure of the value of the network infrastructure (network asset) of the Department. Subsequent to extensive deliberations and consultation with the AGSA, the matter is receiving attention at the time of tabling the Annual Report.

ACKNOWLEDGEMENTS AND CONCLUSION

The 2019/2020 financial year was the first year of the commencement of the MTSF, for the 2019-2024 cycle. The 2019/2020 financial year also marked the culmination of the Strategic Plan for the period 2014-2020, which was extended by one additional financial year (2019/2020).

I wish to extend my gratitude to the Minister of Police, the Honourable General BH Cele and the Honourable Deputy Minister C Mathale. I wish to further extend my gratitude to the Chairperson of the Portfolio Committee on Police (PCoP), Ms Tina Joemat Peterson and members of the PCoP and the Audit Committee, under the chairpersonship of Mr van Heerden, for their continuous support, leadership and guidance, in the previous financial year.

I wish to take this opportunity to further thank the team at the Ministry of Police, the Civilian Secretariat for Police Service (CSPS) and his team, the Acting Executive Director of the Independent Police

Investigative Directorate (IPID) and his team, the Chief Executive Officer of the Private Security Industry Regulatory Authority (PSIRA) and his team, the National Head of the DPCI and his team, the Chairperson of the National Forensic Oversight and Ethics Board (DNA Board) and her team and the Chairperson of the Firearms Appeals Board and her team.

I am grateful for the cooperation and support of the communities that we serve. Communities play an important role in fighting crime. I wish to urge citizens and members of the community to stay vigilant and to become active at local levels and support endeavours to address the causes of crime.

I extend my acknowledgement to the CPFs, community-based organisations, faith-based organisations and non-governmental organisations for the support and participation in working together with the SAPS.

I thank the reservists, law enforcement agencies (international, national, provincial and local), oversight bodies, amongst others, the AGSA, other government departments and entities, all our strategic partners, stakeholders and role players, who have made immense contribution to the performance of the Department.

The SAPS does not function in a vacuum and the effective working of Government requires dedicated support and collaboration, amongst others, being the JCPS and International Cooperation, Trade and Security (ICTS) Clusters and various other government departments, who work in close collaboration with the SAPS, to ensure that all people in South Africa are and feel safe.

In conclusion, I, together with the management of the SAPS, acknowledge the commitment and perseverance of the men and women of the SAPS, who strive to ensure that all people in South Africa, are and feel safe. This Annual Report (2019/2020) is a combined reflection of the efforts of the members of the SAPS. We, the men and women in blue, embark on the next chapter of the journey, implementing the SAPS Strategic Plan 2020-2025, in the realisation of the NDP, 2030 by making a better life for all through safer communities.

GENERAL KJ SITOLE (SOEG) Accounting Officer Department of Police

19 October 2020

6. STATEMENT OF RESPONSIBILITY AND CONFIRMATION OF ACCURACY OF THE ANNUAL REPORT

To the best of my knowledge and belief, I confirm the following:

All information and amounts, which are disclosed throughout the Annual Report, are consistent.

The Annual Report is complete, accurate and free from any omissions.

The Annual Report has been prepared, in accordance with the Annual Report Guide for National and Provincial Departments, issued by the National Treasury.

The Annual Financial Statements (Part E) have been prepared, in accordance with the modified cash standard and the relevant frameworks and guidelines, issued by the National Treasury.

The Accounting Officer is responsible for the preparation of the annual financial statements and for the judgements made in this information.

The Accounting Officer is responsible for establishing and implementing a system of internal control that has been designed to provide reasonable assurance as to the integrity and reliability of the performance information, the human resources information and the annual financial statements.

The external auditors are engaged in an effort to express an independent opinion on the Annual Financial Statements.

In my opinion, the Annual Report fairly reflects the operations, the performance information, the human resource information and the financial affairs of the Department, for the financial year, ended 31 March 2020.

Yours faithfully

GENERAL KJ SITOLE (SOEG) Accounting Officer Department of Police

19 October 2020



7.1 VISION

To create a safe and secure environment for all people in South Africa.

7.2 MISSION

- To prevent and combat crime that may threaten the safety and security of any community.
- Investigate any crimes threatening the safety and security of any community.
- Ensure that offenders are brought to justice.
- Participate in efforts to address the causes of crime.

7.3 VALUES

- Protecting everyone's rights and be impartial, respectful, open and accountable to the community.
- Using the powers given to us in a responsible way.
- Providing a responsible, effective and high-quality service with honesty and integrity.
- Evaluating our service continuously and making every effort to improve on it.
- Ensuring the effective, efficient and economic use of resources.
- Developing the skills of all members through equal opportunity.
- Cooperating with all communities, all spheres of government and other relevant role players.

7.4 CODE OF CONDUCT

I commit myself to creating a safe and secure environment for all the people in South Africa by –

- participating in endeavours aimed at addressing the causes of crime;
- preventing all acts which may threaten the safety or security of any community;
- investigating criminal conduct that endangers the safety or security of the community; and
- bringing the perpetrators to justice.

In carrying out this commitment, I shall, at all times -

- uphold the Constitution and the law;
- take into account the needs of the community;
- recognise the needs of the South African Police Service, as my employer; and
- cooperate with all interested parties in the community and the government at every level.

SOUTH AFRICAN POLICE SERVICE | ANNUAL REPORT 2019/2020

In order to achieve a safe and secure environment for all the people of South Africa, I undertake to –

- act with integrity in the rendering an effective service of a high standard, which is accessible to everybody and continuously strive towards improving this service;
- utilise all available resources responsibly, efficiently and cost-effectively, thereby, optimising their use;
- develop my own skills and contribute towards the development of those of my colleagues to ensure equal opportunities for all;
- contribute to the reconstruction and development of and reconciliation in our country;
- uphold and protect the fundamental rights of every person;
- act in a manner that is impartial, courteous, honest, respectful, transparent and accountable;
- exercise the powers conferred upon me in a responsible and controlled manner; and
- work towards preventing any form of corruption and bring the perpetrators, thereof, to justice.

8. LEGISLATIVE AND OTHER MANDATES

8.1 CONSTITUTIONAL MANDATE

The SAPS derives its mandate from Section 205 of the Constitution of the Republic of South Africa, 1996 and from the South African Police Service Act, 1995 (Act No 68 of 1995). This legislation regulates the police service, in terms of its core functions, which are to prevent, investigate and combat crime; maintain public order; protect and secure the inhabitants of South Africa and their property; and uphold and enforce the law.

8.2 LEGISLATIVE MANDATE

The Minister of Police is responsible for the administration of the following legislation:

- Civilian Secretariat for Police Service Act, 2011 (Act No 2 of 2011)
- Control of Access to Public Premises and Vehicles Act, 1985 (Act No 53 of 1985)
- Dangerous Weapons Act, 2013 (Act No 15 of 2013)
- Explosives Act, 1956 (Act No 26 of 1956)
- Firearms Control Act, 2000 (Act No 60 of 2000)
- Game Theft Act, 1991 (Act No 105 of 1991)
- Intimidation Act, 1982 (Act No 72 of 1982)
- Independent Police Investigative Directorate Act, 2011 (Act No 1 of 2011)
- National Key Points Act, 1980 (Act No 102 of 1980)
- Private Security Industry Regulation Act, 2001 (Act No 56 of 2001)
- Protection of Constitutional Democracy Against Terrorist and Related Activities Act, 2004 (Act No 33 of 2004)

- Regulation of Gatherings Act, 1993 (Act No 205 of 1993)
- Second-Hand Goods Act, 2009 (Act No 6 of 2009)
- South African Police Service Act, 1995 (Act No 68 of 1995)
- Stock Theft Act, 1959 (Act No 57 of 1959)
- Tear-Gas Act, 1964 (Act No 16 of 1964)
- Transfer of the South African Railways Police Force to the South African Police Act, 1986 (Act No 83 of 1986)

In the execution of its constitutional mandate, the South African Police Service derives its powers and functions mainly from the following key legislation:

- Criminal Law (Sexual Offences and Related Matters) Amendment Act, 2007 (Act No 32 of 2007)
- Child Justice Act, 2008 (Act No 75 of 2008)
- Children's Act, 2005 (Act No 38 of 2005)
- Criminal Procedure Act, 1977 (Act No 51 of 1977)
- Criminal Law (Forensic Procedures) Amendment Act, 2013 (Act No 37 of 2013)
- Counterfeit Goods Act, 1997 (Act No 37 of 1997)
- Customs and Excise Act, 1966 (Act No 91 of 1966)
- Diamonds Act, 1986 (Act No 56 of 1986)
- Disaster Management Act, 2002 (Act No 57 of 2002)
- Domestic Violence Act, 1998 (Act No 116 of 1998)
- Drugs and Drug Trafficking Act, 1992 (Act No 140 of 1992)
- Exchange Control Regulations, 1961
- Films and Publications Act, 1996 (Act No 65 of 1996)
- Financial Intelligence Centre Act, 2001 (Act No 38 of 2001)
- Immigration Act, 2002 (Act No 13 of 2002)
- Inquest Act, 1959 (Act No 58 of 1959)
- Implementation of the Rome Statute of the International Criminal Court Act, 2002 (Act No 27 of 2002)
- International Cooperation in Criminal Matters, 1996 (Act No 75 of 1996)
- Liquor Act, 2003 (Act No 59 of 2003)
- Marine Living Resources Act, 1998 (Act No 18 of 1998)
- Mental Healthcare Act, 2002 (Act No 17 of 2002)
- National Conventional Arms Control Act, 2002 (Act No 41 of 2002)
- National Environmental Management Act, 1998 (Act No 107 of 1998)
- National Road Traffic Act, 1996 (Act No 93 of 1996)
- National Strategic Intelligence Act, 1994 (Act No 39 of 1994)
- Non-proliferation of Weapons of Mass Destruction Act, 1993 (Act No 87 of 1993)
- Older Persons Act, 2006 (Act No 13 of 2006)
- Precious Metals Act, 2005 (Act No 37 of 2005)

- Prevention and Combating of Corrupt Activities Act, 2004 (Act No 12 of 2004)
- Prevention and Combating of Torture of Persons Act, 2013 (Act No 13 of 2013)
- Protection from Harassment Act, 2011 (Act No 17 of 2011)
- Prevention of Organised Crime Act, 1998 (Act No 121 of 1998)
- Safety at Sports and Recreational Events Act, 2010 (Act No 2 of 2010)
- Sexual Offences Act, 1957 (Act No 23 of 1957)
- State of Emergency Act, 1997 (Act No 64 of 1997)
- The Prevention and Combating of Trafficking in Persons Act, 2013 (Act No 7 of 2013)
- The Regulation of Interception of Communication and Provision of Communication-related Information Act, 2002 (Act No 70 of 2002)

Policy frameworks impacting on the SAPS, include:

- National Development Plan, 2030
- Medium-Term Strategic Framework (2019-2024)
- White Paper on Safety and Security, 2016
- White Paper on Policing, 2016
- Draft National Spatial Development Framework, 2019
- United Nations Transforming our World: The 2030 Agenda for Sustainable Development
- African Union Agenda 2063: The Africa we Want
- Policy Framework for the Government-Wide Monitoring and Evaluation System, 2007
- Revised Framework for Strategic Plans and Annual Performance Plans, 2019
- Framework for Managing Performance Information, 2007
- National Evaluation Policy Framework, 2011
- National Cyber Security Policy Framework, 2015
- The King IV Code of Corporate Governance for South Africa, 2017
- Minimum Information Security Standards, 1998
- White Paper on Affirmative Action in the Public Service, 1997
- White Paper on Human Resource Management in the Public Service, 1997
- White Paper on Transforming Public Service Delivery, 1997
- White Paper on Public Service Training and Education, 1997
- White Paper on the Rights of Persons with Disabilities, 2015
- South African Statistical Quality Assessment Framework, 2010
- National Drug Master Plan, 2019-2024
- National Action Plan to Combat Racism, Racial Discrimination, Xenophobia and Related Intolerance (2016-2021)

8.3 LIST OF LEGISLATION TABLED IN PARLIAMENT, IN 2019/2020


No new legislation was tabled, in 2019/2020.

8.4 POLICIES APPROVED BY CABINET

No new policies were approved by Cabinet, in 2019/2020.



9. ORGANISATIONAL STRUCTURE, AS AT 31 MARCH 2020



North West Lt Gen SJ Kwena



Minister of Police, MP Gen BH Cele



Deputy Minister of Police, MP Mr CC Mathale

National Head Directorate for Priority **Crime Investigation** (Dr/Adv) Lt Gen SG Lebeya (SOEG)





Asset and Legal Management Lt Gen FN Vuma _



Technology Management Services (Acting) Lt Gen NP Masiye



Legal and Policy Services Lt Gen SA Khan



Inspectorate (Acting) Maj Gen M Hankel



Advisory Services



Administration (CFO) Lt Gen PP Dimpane

Lt Gen J Riet

COMPONENTS HEADS



for Priority Crime Investigation (Acting) Maj Gen ADR Khana

Deputy National Head Directorate

Executive Support Maj Gen LM Singh



Internal Audit Maj Gen DT Nkosi



Crime Registrar Maj Gen TN Sekhukhune



Presidential Protection Service Maj Gen WP Rhoode



Research Maj Gen PR Vuma





Strategic Management Maj Gen L Rabie



Corporate Communication and Liaison Maj Gen S De Beer



Programme and Project Management Maj Gen ME Mantsi



Chief Risk Officer Maj Gen CM Matlou



ORGANISATIONAL PROFILE, AS AT 31 MARCH 2020

	Wh	ite	Ind	ian	Colou	red	Afrio	can	
Rank/level description	Male	Female	Male	Female	Male	Female	Male	Female	Total
Minister	0	0	0	0	0	0	1	0	1
Deputy Minister	0	0	0	0	0	0	1	0	1
Executive Authorities	0	0	0	0	0	0	2	0	2
Minister of Police personnel	0	0	0	0	0	3	10	20	33
National Commissioner (General)	0	0	0	0	0	0	1	0	1
Deputy National Commissioners (Lieutenant General)	0	0	0	0	0	0	3	2	5
Divisional Commissioners and other top management (Lieutenant General)	0	0	0	1	1	0	5	7	14
Provincial Commissioners (Lieutenant General)	0	0	0	0	0	0	6	2	8
Top Management	0	0	0	1	1	0	15	11	28
Major General	11	6	9	1	11	4	73	56	171
Brigadier	82	43	38	12	35	23	253	164	650
Senior Management	93	49	47	13	46	27	326	220	821
Colonel	360	162	125	45	150	78	998	484	2 402
Lieutenant Colonel	865	568	222	107	383	211	2 536	1 437	6 329
Captain	2 032	1 257	451	228	1 093	492	6 161	3 01 1	14 725
Commissioned Officers	3 257	1 987	798	380	1 626	781	9 695	4 932	23 456
Non-commissioned Officers	6 388	1 689	2 089	358	10 094	3 472	69 290	29 350	122 730
Public Service Act (PSA) employees	425	3 104	303	673	1 308	3 130	11 305	20 040	40 288
Total employees	10 163	6 829	3 237	1 425	13 075	7 413	90 643	54 573	187 358

NATIONAL PROFILE OF THE SOUTH AFRICAN POLICE SERVICE

PROVINCES	9
POLICE STATIONS	1 154, as at 31 March 2020
REPUBLIC OF SOUTH AFRICA POPULATION	58 775 022 (Mid-year estimate, 2019)
RSA LAND SURFACE	1 219 090 km²
ESTABLISHMENT	187 358
SA POLICE SERVICE ACT EMPLOYEES	147 035
PUBLIC SERVICE ACT EMPLOYEES	40 323
POLICE/POPULATION RATIO	1:400

10. ENTITIES REPORTING TO THE MINISTER

The following entities report to the Minister of Police:

Name of entity	Legislation	Financial relationship	Nature of business
The South African Police Service	The South African Police Service Act, 1995 (Act No 68 of 1995)	Department of Police: Vote 23	Creating a safe and secure environment for all the people in South Africa
The Civilian Secretariat for Police Service	The Civilian Secretariat for Police Service Act, 2011 (Act No 2 of 2011)	The CSPS receives its voted funds, as a transfer payment, through the Vote: Police	Providing policy advice and legislative support to the Minister of Police
The Independent Police Investigative Directorate	The Independent Police Investigative Directorate Act, 2011 (Act No 1 of 2011)	The IPID is a separate department and has its own vote	Investigating complaints of alleged criminality and misconduct against members of the SAPS and the Metropolitan Police Service
The Private Security Industry Regulatory Authority (PSIRA)	The Private Security Industry Regulation Act, 2001 (Act No 56 of 2001)	No financial assistance is provided from the Vote: Police	Provide for the regulation of the private security industry

11. ROLL OF HONOUR

From 1 April 2019 to 31 March 2020, a total of 40 members died, while on duty, compared to 26, in 2018/2019².

Persal No	Rank	Surname and Initials	Date Of Death	
	Eastern Cape			
7219864-8	Constable	Soga L	2019-12-04	
7150896-1	Constable	Mnukwa L	2019-12-06	
	Free	State		
7063606-1	Sergeant	Poonyane LG	2020-02-08	
	Gau	teng		
0460163-7	Warrant Officer	Molapo MG	2019-05-03	
7117262-9	Reservist Constable	Nkala FM	2019-05-23	
7208951-2	Constable	Vukeya N	2019-06-20	
7133242-1	Constable	Tshabalala D	2019-07-08	
7131969-7	Constable	Masimula NE	2019-07-13	
7228813-2	Constable	Mudau FR	2019-08-01	
7186475-0	Constable	Rankoe M	2019-08-26	
0635750-4	Colonel	Mabapa MS	2019-10-17	
0635292-8	Captain	Mokonyane NJ	2019-11-05	
7217296-7	Constable	Baloyi J	2019-11-16	
0916274-7	Warrant Officer	Makhuzeni MB	2019-11-23	
0621444-4	Captain	Magasha SA	2019-11-23	
0439281-7	Warrant Officer	Lewis J	2020-01-13	
0619079-1	Captain	Matjie Ol	2020-01-17	
7167174-9	Constable	Teffo TS	2020-02-29	
	KwaZul	u-Natal		
7024836-2	Reservist Constable	Mahlangu M	2019-04-08	
7216476-0	Constable	Biyela NN	2019-04-21	
7054107-8	Sergeant	Sibisi MT	2019-05-24	
7068772-2	Sergeant	Nsibande SW	2019-11-14	
0636548-5	Warrant Officer	Pillay T	2019-12-22	
	Limp	оро		
7221220-9	Constable	Mathabatha MA	2019-06-16	
0487102-2	Warrant Officer	Mudau TS	2020-03-15	
	Mpum	alanga		
7016909-8	Sergeant	Mthombeni PN	2019-10-19	
8273559-0	Constable	Sedibe K	2020-02-03	
	Wester	n Cape	·	
0442018-7	Warrant-Officer	Meyer CJ	2019-05-04	
7206873-6	Constable	Kolina N	2019-05-22	
7050629-9	Sergeant	Prins DR	2019-06-25	
7213975-7	Constable	Khethiwe S	2019-07-21	
	Sergeant	Hoffman DD	2019-08-17	

Persal No	Rank	Surname and Initials	Date Of Death	
	Wester	n Cape		
0617967-3	Warrant-Officer	Joseph HI	2019-09-09	
7196135-6	Constable	Sigcu T	2020-01-07	
	Head Office			
2306307-6	Constable	Langa NN	2019-07-03	
8185084-1	Sergeant	Mokoena K	2019-08-08	
0487710-1	Warrant Officer	Makhathini RM	2019-11-03	
0528993-9	Sergeant	Herbst WP	2020-03-05	
0473679-6	Warrant Officer	Grobler-Koonin D	2020-03-05	
0437092-9	Lieutenant Colonel	Bruwer LP	2020-03-17	

PARTB PERFORMANCE INFORMATION

1. AUDITOR-GENERAL'S REPORT: PREDETERMINED OBJECTIVES

The AGSA currently performs certain procedures on the performance information, to provide reasonable assurance in the form of an audit conclusion. The audit conclusion on the performance against predetermined targets is included in the Report to management. Material findings are reported under the predetermined objectives heading in the Report on the other legal and regulatory requirements section of the Report of the AGSA.

Refer to pages 352 to 359 of the Report of the AGSA, as published in Part E: Financial Information.

2. OVERVIEW OF DEPARTMENTAL PERFORMANCE

2.1 SERVICE DELIVERY AND ORGANISATIONAL ENVIRONMENT

The main objectives of the 2019/2020 Service Delivery Improvement Plan was aimed at ensuring effective and efficient improvement in service delivery, aligned to the four prioritised services. This was to support the achievement of the strategic objectives of the SAPS .

It must be emphasised that the Service Delivery Improvement Plan is a mechanism used by departments to assess the gaps, in terms of meeting their performance levels and set service standards. The SAPS implemented activities/interventions, which were informed by the following:

- » Complaints received from service beneficiaries
- » Suggestion boxes inputs
- » SAPS priorities
- » Media reports
- » Frontline service delivery visits conducted by the Department: Planning, Monitoring and Evaluation

Through the implementation of Service Delivery Improvement Action Plans, there has been a noticeable difference in some areas pertaining to the services that have been prioritised, especially at police station level.

Service Delivery Improvement Action Plans were implemented, at all 1 154 police stations, nine provinces and 22 divisions and national components. The Service Delivery Improvement Programme, for the 2019/2020 financial year, resulted in the following achievements:

- » Service Delivery Charters were implemented, at 75% of the 1 154 stations.
- » Implementation of Suggestion Boxes, at 70% of the 1 154 police stations.

Crime awareness campaigns conducted by Detective Services: A total of 1 203 awareness campaigns, were conducted countrywide, to educate learners at schools, churches and the general community, concerning FCS-related crimes. The aim of the awareness campaigns was to encourage communities to report such crimes to the SAPS.

Community outreach programmes conducted by Visible Policing: A total of 75 (23 National and 52 Provincial) community outreach programmes were conducted, in 2019/2020.

The SAPS National Complaints Forum addresses complaints of poor service delivery against the SAPS, which are received through various channels, such as the Presidential Hotline and the SAPS Call Centre for Service Complaints. The type of complaints received ranged from police negligence, police misconduct, poor investigation, poor response, poor communication and complaints against SAPS management or member against member. The Station Service Delivery Action Plan includes actions, not only to monitor the management of complaints in general, but also specifically looks at actions that can improve poor investigation, poor response and poor communication, specifically relating to feedback to victims and complainants. In addition, it ensures that station management does prioritise feedback to complainants, through the proper management and the administration processes relating to the case docket.

Enhanced knowledge of SAPS members on the policing of people with disabilities: The SAPS has developed and approved a Guideline on the Policing of Persons with Disabilities, as well as an Integrated Action Plan for the Policing of People with Disabilities, inclusive of victims of crime with disabilities, but also perpetrators.

African Public Service Day - Both the UN and the AU commemorated Public Service Day, in different ways, albeit with a single common objective, that is, to "celebrate the value and virtue of service". Government departments around the world celebrate this day, by holding various events to recognise the valuable role that public servants play in making improvements in society. The Department of Public Service and Administration (DPSA) is the custodian of Public Service Day, in South Africa. The purpose of Africa Public Service Day, which is celebrated every year, on 23 June, is to:

- » recognise the importance of the public service;
- » make known the positive contributions and benefits to staff members, the population, civil society, private sector and government;
- » motivate public servants to further promote innovation; and
- » enhance trust in government.

The SAPS developed and implemented an action plan, which supported the theme – "The Intersection of Youth Empowerment and Migration: Entrenching a culture of Good Governance, Information and Communication Technology and Innovation for Inclusive Service Delivery". The plan was cascaded to all levels of the organisation for implementation.

Public Service Month – Public Service Month is an integrated strategic national event on the calendar of the DPSA and therefore, all national and provincial departments are required to participate, thereby, put in place activities and campaigns to take service delivery to higher productivity. The purpose of Public Service Month is to remind public servants to serve service beneficiaries with heartiness. The 2019 celebrations was celebrated, from 1 September to 4 October

2019 and was commemorated under the theme: "khawuleza": taking services to the people: "we belong, we care, we serve". The SAPS developed and implemented an action plan, which supported the proposed theme. The action plan was cascaded to all levels of the organisation for implementation.

Batho Pele Learning Networks were conducted, in all nine provinces and reached all 1 154 police station Management Information Offices, including the Management Information Offices at all Clusters, as well as a representative from Provincial Strategic Management Offices.

Improving access to Communities, in 2019/2020

A total of four fully fledged police stations were handed over to communities, as well as an additional satellite station, which was opened, aimed at improving accessibility to communities who live in remote areas.

Improve Victim-Friendly Facilities - Providing victim-friendly facilities is a priority for the SAPS. A total of 10 victim-friendly facilities were established, by means of procuring and placing park homes, at identified locations, in 2019/2020. There are 1 090 designated VFRs available, as on 31 March 2020.

2.2 SERVICE DELIVERY IMPROVEMENT PLAN

SERVICE DELIVERY OBJECTIVES, MAIN SERVICES PROVIDED AND SERVICE STANDARDS

SERVICE DELIVERY INFORMATION TOOLS UTILISED TO PROVIDE INFORMATION BY CORPORATE COMMUNICATION AND LIAISON TO INTERNAL AND EXTERNAL CLIENTS

Current/actual information tools	Desired information tools	Actual achievement
External television broadcasts	Informing the public of successes achieved by the SAPS, to provide crime prevention hints and tips, to request assistance to locate wanted and missing persons and to advocate the public participation in the fight against crime.	"When Duty Calls" is broadcasting to external audience. Each episode contains success stories, profiles of policemen and women across the country and also includes missing and wanted persons.
		A total of 13 episodes were broadcasted, in 2019/2020. Due to the contract ending, 39 episodes could not be broadcasted.



Current/actual information tools	Desired information tools	Actual achievement
Film and television	Assistance to production companies (domestic and international) with police resources and police officials to partake in films, drama series, local "soapies", advertisements and documentaries.	National Instruction 7 of 2018 is in place and production companies are being assisted following its guidelines. National roadshows, to educate members on the National Instruction were
	Production companies assist the SAPS, by highlighting policing messages, themes, priorities and emergency numbers.	conducted, in seven provinces, except for Mpumalanga and the Western Cape Provinces. All 208 requests received from production companies were approved and monitored, in 2019/2020.
Internal publications	Police magazines are used as a medium to communicate successes and information to motivate employees to render an effective service to the public, as well as hints and guidelines that enhance effective service delivery.	12 Police Magazines (one per month) were produced and published, during 2019/2020. A total of 2 790 articles were published on the Police Online, in 2019/2020 with an average of 232 articles, per month.
Salary advice messages	Monthly salary advice and envelope messages to all SAPS employees to communicate information with the aim of motivating employees, to render an effective service to the public, as well as hints and guidelines that enhance service delivery and prevent crime.	A total of 12 salary advice messages and envelopes were developed and approved, in 2019/2020.
Organisational e-mail messages	E-mail messages to all SAPS employees to communicate information with the aim of motivating employees, to render an effective service to the public, as well as hints and guidelines that enhance service delivery and prevent crime.	A total of 2 852 organisational e-mail messages were circulated to all SAPS employees, in 2019/2020. A total of 544 Internal Communication messages were developed and approved, due to requests received and initiatives, in the financial year 2019/2020.
E-mail footers	E-mail footers, with informative messages to motivate employees to render an effective service to the public, as well as hints and guidelines that enhance service delivery and prevent crime.	 The following topics were addressed: Firearm destructions Service complaints Early retirement International cybercrime Restructuring process Recruitment indaba Crime Summit, held in the Western Cape Budget Vote Commemoration Day Police Music and Cultural Association Police Safety Month Firearm amnesty National Police Day Excellence Awards

Current/actual information tools	Desired information tools	Actual achievement
Media liaison	Informing the public of successes, which are achieved by the police, educating and informing the public on activities, events and projects in the SAPS and on the SAPS, as a Department, through media statements, media invites, handling of the media at events and responding to media enquiries.	 100% of events/projects were covered. A total of 217 media statements/invitations were disseminated. A total of 1 220 radio, television and telephonic media enquiries were dealt with. A total of 102 media interviews were conducted. A total of 246 written media enquiries were dealt with. A total of four communication and implementation plans were developed. A total of eight networking sessions were
		arranged.
Content development	Generation of SAPS content-related material, in terms of speaker notes for principals, opinion pieces and letters to editors and forewords for strategies and booklets.	100% of all requests were acceded to. A total of 156 content-related material was successfully produced, during the period under review.
Media monitoring, analysis and research	Daily monitoring of print, broadcasts and online media, to identify news items and events impacting on the image of the SAPS.	A total of 1 036 monitoring reports were produced and distributed.
	Producing weekly media analysis reports.	A total of 767 000 media statements were distributed internally, as well as externally to media.
SAPS Website	A user-friendly website with updated content relating to the SAPS.	There were a total of 155 836 408 hits on the SAPS website, during 2019/2020. The website was visited 1 295 235 times by 269 392 unique visitors.
SAPS Intranet	An internal website with updated content to keep members informed.	A variety of documents were published on the SAPS Intranet, including circulars, instructions, regulations, directives, policies, news, events and vacancies.
Social media	A communication tool to send information to the public, regarding events, media statements, awareness hints and successes.	The SAPS Twitter Account with 571 896 followers, gained 106 545 followers, during 2019/2020 and posted 9 048 tweets, which had 84 million impressions (number of times users viewed tweets). The SAPS Facebook page with 741 925
		followers, received 122 584 new "likes" and 4 767 posts were posted with a reach of 18 million. SAPS Instagram gained 2 408 followers and
Public engagements and information sessions	Target specific communication tools/ platforms.	posted 338 posts that had 27 382 likes. Through stakeholder engagements, imbizos, crime awareness campaigns, public and civil society organisations, e.g. the launch of the MySAPS APP.

•

Current/actual information tools	Desired information tools	Actual achievement
Internal focused events	Internally communicate focused events.	 National Commemoration Day Police Safety Month Release of Crime Statistics Safer Festive Season Operations National Police Day 16 Days of Activism for No Violence against Women and Children National Excellence Awards Firearms Amnesty Campaign COVID-19 Campaign
Marketing campaigns	Advertising on available national advertising platforms.	 Television Radio Newspaper Social media platforms

COMPLAINTS MECHANISMS

The SAPS has implemented the following complaints mechanisms to receive complaints against the Service.

Complaints mechanisms

The following complaints mechanisms are in place:

- For emergencies or to report a crime, call 10111 or contact your nearest police station. Please note: 10111 is only used for crime related emergencies and not for service delivery complaints against the SAPS.
- Report a crime anonymously, contact Crime Stop on 08600 10111.
- Contact the SAPS Service Complaints Centre to register a complaint on SAPS Service Delivery, on 0800 333 177 or send a fax to 012 393 5452 or e-mail: complaintsnodalpoint@saps.gov.za.
- For general enquiries, suggestions and/or compliments, contact SAPS Corporate Communications and Liaison on 012 393 1000.

2.3 KEY POLICY DEVELOPMENTS AND LEGISLATIVE CHANGES

There were no key policy developments and legislative changes, in 2019/2020.

3. STRATEGIC OUTCOME-ORIENTED GOALS

The NDP, 2030, issued in 2012, sets out a long-term vision for the country and provides a programme of action, through which South Africa can advance radical economic transformation, through development planning. The MTSF (2019-2024) reflects the NDP, 2030 Five-Year Implementation Plan and its purpose is to outline the Government strategic intent in implementing the electoral mandate. The MTSF (2019-2024) is also informed by the recommendations of the country's 25 Year-Review and its specific recommendations for the next five years. It provides the strategic shift that marks the transition from the fifth administration to the sixth administration and the shift in strategic direction from the first 25 years, to the second 25 years of democratic governance. The structure of the MTSF (2019-2024) provides a situational analysis outlining the developmental challenges

we are facing as a country, particularly in addressing the triple challenges of poverty, inequality and unemployment. The priorities, which will be achieved through more focused implementation, coordination and integration by the various levels of government, including State-owned enterprises, the private sector and civil society, in which the SAPS is involved are Priority 6: Social Cohesion and Safe Communities and Priority 7: A Better Africa and World.

PRIORITY 6: SOCIAL COHESION AND SAFE COMMUNITIES

A socially cohesive and safe South Africa requires a series of intersecting interventions that unite our country. This vision pivots on instilling a democratic culture, of participation and equality, but also requires dedicated interventions, to address actions that undermine these values. Achieving social cohesion and safe communities requires strengthening criminal justice platforms, police services and community participation in public policing. An underlying layer is improving the trust in our public sector and its institutions. The NDP, 2030 and the MTSF (2019-2024) prioritise the improvement in corruption perception, reduced organised crime, improvement of feelings of safety and security in communities, including improved police visibility and the reduction of violent crime and levels of violent crime against women and children, which also necessitates the thorough and responsive investigation of crimes that are reported to the SAPS and a well-defended and secured cyberspace.

The SAPS will focus on the reduction of levels of contact crime, targeting the 30 high-crime weight police station precincts, countrywide, with the highest reported incidence of contact crime. The responsive policing of Gender-Based Violence and Femicide (GBVF) has been included, to specifically direct SAPS members, with regard to the manner in which GBVF is policed. Fiscal constraints do not allow for dramatic increases in the number of operational SAPS members, over the medium-term, in order to increase the actual number of SAPS members that are deployed. This requires that the SAPS adopt an innovative approach to increasing visibility, using stakeholders as force-multipliers, in support of the policing capability at local level. The SAPS will, therefore, intensify the roll-out of the Community-in-Blue and Traditional Policing Concepts and through direct engagement with various stakeholders in all sectors, at all levels, facilitate the implementation of the Safer Cities Framework in identified cities, starting with the 10 pilot cities, in 2020/2021. The SAPS will also contribute to the revitalisation of CPFs, as they provide the critical interface between the police at local levels and the communities that they serve and engage these structures in assisting the SAPS to determine the impact of policing methods at a local level. The incidence of organised crime, commercial crime and illegal mining also pose a threat to individual communities, as well as to the economy of the country. The SAPS will, therefore, also focus on achieving a reduction in the incidence of organised crime and serious commercial crime, in addition to providing specialised operational support, in respect of identified illegal mining operations. The country is currently grappling with crippling effects of serious corruption and fraud, which necessitates its prioritisation in the NDP, 2030 and the MTSF (2019-2024). The public simply wants to see concrete action taken by the CJS, in response to the multitude of allegations of serious corruption, in both the public and private sectors, which have surfaced in the recent past. The dismantling of clandestine illicit drug laboratories is linked directly to the organised crime outcome in the NDP, 2030 and MTSF (2019-2024), while the successful investigation of cyber-related crime investigative support case files, supports the outcome associated with ensuring an effective response to cybercrime. Reduced organised crime, which has been identified as a key outcome in the NDP, 2030 and MTSF (2019-2024), has guided the inclusive actions related specifically to drug syndicates and organised criminal groups, namely; the neutralisation of identified drug syndicates and organised criminal groups, as well as arrests for dealing in illicit drugs.

IMPROVEMENT IN CORRUPTION PERCEPTION

Fraud and corruption is a serious national security threat that undermines the authority of the State and the economic development of the country. The country faces intolerably high levels of corruption within the public and private sectors, which undermine the rule of law and impede Government's efforts to achieve its socio-economic development and service delivery objectives and overcome inequality. To ensure improvement in the corruption perception, the Department achieved a conviction rate of 100% for serious fraud and corruption in the public sector and 98,15% in the private sector, against a set target of 70% and 97%, respectively, in 2019/2020. The overachievement is due to the increased capacity of investigating officers, as well as positively conducted Section 252A operations, in terms of the Criminal Procedure Act, 1977, focused on the court roll and adhering to prosecutors remarks to finalise the investigations and continuous application of a multidisciplinary investigative approach, as well as good stakeholder involvement, which includes consultation with prosecutors during investigations.

REDUCED ORGANISED CRIME

Serious organised crime continues to be a threat to the authority of the State and the safety and security of the citizens of South Africa. In particular, drug syndicates and those perpetrating illegal mining activities, pose a major risk to the safety of law-abiding citizens. Organised crime manifests in several forms, which significantly destabilise communities, by undermining levels and perceptions of safety and security. Organised criminal groups and syndicates use illegal and legal methods of targeting vulnerable sectors of society, primarily by exploiting inequitable socioeconomic imbalances that are inherent in the South African Society and thereby, also posing a major threat to the legitimate economy. The crimes committed by organised groups or syndicates are "ordinary crimes", such as common robbery and house breaking, but it also involves crimes that have a more violent and prolonged impact, such as armed robbery, murder and assault with the intent to cause Grievous Bodily Harm (GBH). Illegal drugs are a key feature of organised crime that occurs at local levels, as sophisticated organised drug syndicates have embed themselves in local communities. The NDMP seeks to provide an integrated response from all sectors of society, involving policy reforms, the coordinated implementation activities and deployment of resources. Clandestine laboratories are used for the manufacturing of illicit drugs, such as methamphetamine. These laboratories present an insidious risk to the community, not only for illicit drug abuse, but also because of the toxic chemicals that are generated during the drug manufacturing processes, which can result in the contamination of buildings, soil, water and air within or close to the proximity of the laboratory.

Serious organised crime are national priority offences, investigated through Organised Crime Project Investigations. These crimes include, *inter alia*, the killing of police officials, Cash-in-Transit (CIT) robberies, narcotics, non-ferrous metals and the theft of copper cables, car and truck hijacking, as well as crimes regulated by the Prevention and Combating of Corruption Activities Act, 2004 and the Prevention of Organised Crime Act, 1998. In relation to the contribution towards the reduction of drug syndicates through the implementation of the NDMP, the Department dismantled 100% or 24 from a total of 24 identified clandestine laboratories, with 56 arrests. The successful dismantling of identified clandestine laboratories can be attributed to the prioritisation of the investigation of clandestine laboratories. Furthermore, 70% or 7 from a total of 10 registered serious organised crime project investigations were successfully closed, against a target of 72%. The dismantling of clandestine laboratories and the closure of serious organised crime project investigations will remain priorities for the Department, as they are directly linked to the organised crime outcome, in the MTSF (2019-2024). The neutralisation of identified drug syndicates and identified organised criminal groups or syndicates, with arrests and the number of charges and arrests for dealing in drugs are new performance indicators in the Department's APP for 2020/2021 and formal measurement will, therefore, only commence in the second year of the MTSF (2019-2024).

Illegal mining is on the rise in South Africa and presents challenges that need to be addressed from a range of perspectives. It takes place at abandoned mines and at operating mines with illegal miners often operating under dangerous conditions. Miners enter mostly abandoned shafts, travelling underground where they may live for several days at a time, risking their lives and the lives of others. Illegal mining operations are responded to by the SAPS, through medium to high-risk incidents by its specialised interventions capability, namely; the National Intervention Units, where normal policing requires specialised tactical intervention, as per the approved mandate of the respective units. The reduction of illegal mining is a joint responsibility between the Department of Minerals and Energy and the SAPS. The application of law enforcement to reduce illegal mining, from a SAPS perspective, involves all of the SAPS's operational capabilities, including the DPCI. This output will be developed further, during the MTSF period, to possibly include other dimensions of the law enforcement role that the SAPS is required to play, in respect of illegal mining. Although measurement will only formally commence, in the 2020/2021 financial year, all seven identified illegal mining operations were responded to, in 2019/2020, in relation to requests received.

A WELL DEFENDED AND A SECURED CYBERSPACE

The 4IR implies significant technological advancements for the country, but also involves substantial risk. The threat to the South African economy and population posed by the malicious and criminal targeting of the cyberspace is significant and must be countered, through the appropriate development and implementation of legislative, policy, strategic and operational responses. These responses require a collaborative, preventive effort from all sectors, championed by the JCPS Cluster. Cybercrime has been described as being relentless and having a catastrophic impact on economic growth, jobs and investment. Providing specialised investigative support to prevent, combat and investigate cybercrime, requires high-speed analytical thinking and capability in digital forensics. Cyber-related crime case files refer to internet-related fraud and contravention of the Electronic Communications and Transactions Act, 2002. The "case files finalised" refers to case files with an element of cyber-related crime, which has been fully investigated or where specialised investigative support has been provided. Progress relating to the successful investigation of specialised cyber-related crime investigative support case files, is 80,22% or 73 from a total of 91 against a target of 55%, in 2019/2020. The establishment of a Cyber Centre, the development and implementation of a multidisciplinary Cybercrime Strategy and the improvement of the SAPS and the JCPS Cluster's capabilities to address this threat, will be a key feature of medium-term planning.

INCREASED FEELINGS OF SAFETY IN COMMUNITIES

Unacceptably high levels of crime in South Africa, especially serious and violent crime, result in people of South Africa living in fear and feeling unsafe, particularly vulnerable groups, such as women and children. Therefore, ongoing emphasis is placed on the reduction of contact crime and crimes committed against women and children. Contact crime refers to crime, in which the



victims are the targets of violence or instances where the victims are in the vicinity of property, targeted by criminals. The crimes in question are; sexual offences, all categories of assault, murder, attempted murder, common robbery and robbery with aggravating circumstances. In some instances, these crimes, particularly if related to domestic violence, are committed within the confines of residences. As a result, the SAPS cannot easily address these crimes by conventional policing strategies. Liquor, substance abuse and environmental design factors also play a key role in the commission of these crimes. Crime statistics indicate an increase of 0,6% in contact crime, from 618 472, in 2018/2019 to 622 206, in 2019/2020. Attempted murder and assault GBH decreased with 1,9% and 2,5% respectively, whereas murders and sexual offences increased with 1,4% and 1,3% respectively, assault common with 2,1% and robbery with aggravating circumstances with 2,8%. Common robbery indicated the highest increase, namely; 2,8%. Crimes against women and children remains a concern, despite various initiatives by the Department, Government and other relevant stakeholders, to curb this scourge. Crimes against women indicated a 4,8% decrease, from 179 683, in 2018/2019 to 171 070, in 2019/2020. Murder charges decreased by 2,7%, sexual offences by 15,0%, attempted murder by 6,7% and assault GBH by 6,1%. However, assault common increased by 0,6%. A reduction of 6,4% was recorded for crimes against children, from 45 229, in 2018/2019 to 42 348, in 2019/2020. Murder increased by 7,0%, sexual offences by 9,5%, attempted murder by 4,0%, assault GBH by 4,0% and common assault, by 1,3%. Although crimes reported against women and children decreased, in 2019/2020, the target of a reduction of 6,7% was not achieved.

The SAPS has identified 30 police stations, referred to as the "high crime weight stations", for focused attention over the short and medium-terms, which will translate into the implementation of specific proactive and reactive interventions, on an annual basis. These stations will be reviewed on an annual basis, with the express intention of monitoring the application of these interventions, which relate to core policing functions, including the prevention and investigation of crime. The supposition underlying the identification of these stations is that, through the implementation of the aforementioned interventions, the reported incidence of the 17 community-reported crimes, including contact crime, will be sustainably reduced. The high crime weight stations are associated with, but very distinct in nature, from hotspots and hotspot areas, which may emerge during the course of a year, depending on a range of factors that contribute to substantially elevated levels of socio-economic disruption and crime and dramatically reduced perceptions of safety and security. The addressing of these hotspots requires a unique policing methodology, which includes two fundamental approaches, namely; the stabilisation approach and the normalisation approach. A response plan was developed, in order to address areas of underperformance. In accordance with the approved plan, stabilisation and high density basic policing interventions are conducted in all provinces. These interventions are complemented by normalisation interventions, such as ministerial izimbizo; community engagement by the Minister and SAPS leadership in all provinces; community awareness programmes; youth crime prevention projects; the utilisation of reservists; the enforcement of the Liquor Act, by police stations; weekly compliance inspections at liquor outlets; the declaration of firearm amnesty, resulting in a reduction of the number of firearms in circulation; the implementation of the GBV Strategy; the implementation of the collaborative "Eyes and Ears" initiative, in Gauteng between the SAPS, Business Against South Africa and the Private Security Industry; and the intensification of social crime prevention campaigns, relating to drugs and substance abuse, dangerous weapons and sexual offences.

Crime is a social phenomenon that cannot be prevented by the police alone, hence partnerships are critical in the fight against crime. CPFs play a pivotal role in the building of partnerships, sharing information between the police and the community and tapping into resident's knowledge and expertise. Consultative and partnership policing fosters good relationships between a vast number

of stakeholders; including Government, municipalities, businesses, civil society and other interest groups. The centrality of CPFs, in the fight against crime, can, therefore, not be over emphasised. It remains an invaluable and indispensable platform, for both problem identification, as well as problem solving. During 2019/2020, the SAPS implemented 99,57% or 1 149, from a total of 1 154 functional CPFs, at police stations, against a target of 99%. Boetsap, Kubusiedrift and Mokopong Police Stations are exempted from having a CPF, as they have no community in the policing precinct, only seasonal workers. Qhasa, in the Eastern Cape and Moletlane, in the Limpopo Province, do not have functional CPFs, as they are newly established police stations.

In support of a digital integrated process for the booking of accused persons, to obtain full person profiles and the identification and verification of all accused persons, witnesses and victims, in support of increased feelings of safety in communities, the Department is in a process to obtain clarification from the Integrated Justice System (IJS), in terms of the implementation of the SAPS Integrated Person Management Programme and the utilisation of digital systems for multi-model biometric person identification and verification.

Increased police visibility will be a key element of the policing of both urban and rural environments, but will not necessarily be achieved through dramatic increases in the actual number of police officers. Police visibility is based largely on public perception of the presence of operationally ready, uniformed police officers. Police officers must be more visible in areas where the public feel vulnerable and should respond to calls for assistance by the public, particularly in instances where life and limb are at risk. Fiscal constraints do not allow for dramatic increases in the number of operational SAPS members, over the medium-term and the SAPS, in order to increase the actual number of SAPS members that are deployed. This requires that the SAPS adopt an innovative approach to increasing visibility, using stakeholders as force-multipliers, in support of the policing capability at local level. There are several simple solutions to increasing police visibility, which include ensuring that all police vehicles are properly visible and are deployed in areas where citizens congregate or where routes are used to travel from one point to another. The Community Policing Strategy focuses on a more holistic approach to harness and mobilise available resources, across all sectors, including those capabilities directly involved in law enforcement, such as the various Metropolitan Police Departments and those capabilities, which have a direct interest in safety and security, such as traditional leaders, the business sector, health and education sectors and local communities. In 2020/2021, it is intended to operationalise the concept of community policing, which will have the Traditional Policing Concept that was approved, in September 2019, embedded as a key feature and to stimulate active citizenry and citizen participation in the fight against crime. In addition, the Community-in-Blue Concept, that was approved, in February 2019, will focus on increasing local community participation in social crime prevention and environmental design initiatives, institutionalise community participation within situational and developmental crime prevention, collaborate with the SAPS in increasing visibility and operational capacity and enhancing community-based intelligence. The SAPS will, therefore, intensify the roll-out of the Community-in-Blue and Traditional Policing Concepts and through direct engagement with various stakeholders in all sectors, at all levels, facilitate the implementation of the Community-in-Blue Concept, in all nine provinces and the implementation of the Traditional Policing Concept in one province, by 31 March 2021.

A Safer Cities Summit was hosted, during March 2019, in the Gauteng Province. The purpose of the 2019 Safer Cities Summit was to institute a platform for the establishment of the Safer Cities Concept in South Africa, within the context of international and national developments and good practices. After the Summit, a recommendation was made that the Safer Cities Concept should be developed into the Safer Cities Framework for South Africa, which will provide direction for the development and implementation of individual, multidisciplinary strategies by participating cities.

A Safer Cities Working Group was established, in July 2019, to develop the Framework, as well as a terms of reference. Implementation of the South African Safer Cities Framework will be piloted, in 10 cities that have been identified, in all provinces, by 31 March 2021.

PRIORITY 7: A BETTER AFRICA AND WORLD

Over the next five years, Government will continue working towards global peace, people-centred development and prosperity for all. To create a better South Africa and to contribute to a better and safer Africa in a better world, the vision the South African Government aspires to, is one where South Africa, informed by its national interests, is a globally competitive economy and an influential and leading member of the international community. South Africa should be a key promoter and contributor to sustainable development, democracy, the rule of law, human rights and peace and security, within a safe, peaceful and prosperous Southern African Region and Africa, as well as a fair and just world. The NDP, 2030 and the MTSF (2019-2024) prioritise increased foreign direct investment into South Africa and increased regional and global integration.

COUNTRY OBLIGATION TO THE SOUTHERN AFRICAN DEVELOPMENT COMMUNITY

In fulfilment of South Africa's obligations towards the UN, AU and the SADC, the SAPS renders specialised policing services to neighbouring countries, in accordance with the UN Security Council Resolutions, AU Constitutive Act and SADC Agreements, as agreed by the Republic of South Africa (RSA) Cabinet. During 2019/2020, a total of 69 SAPS members were deployed in AU/ UN peacekeeping missions. These deployments refer to peace-making, peace keeping, peace building, preventative diplomacy and peace enforcement.

A total number of 69 members were deployed in AU/UN peacekeeping missions, in 2019/2020, including 32 members, in South Sudan and 35 members, as police advisors, in Darfur. One member is appointed in the UN Office of Rule of Law and Security Institution, in New York and one female member is appointed as the Senior Police Coordinator, in Somalia. Duties for missions in Darfur, include the protection of civilians, confidence and capacity building patrols in the Internally Displaced Persons Camps and Villages, monitoring and mentoring the local police on accepted standards of policing and monitoring crime investigation and security within the camps.

According to the SADC Standby Force Agreement and other mandating authorities, a total of 500 members must be trained and on standby for deployment, annually, as per cabinet approval. During the reporting period, a total of 584 members were trained and placed on standby for deployment in peacekeeping missions.

PROMOTE REGIONAL, GLOBAL INTEGRATION AND IMPROVE PEACE, SECURITY AND STABILITY ON THE CONTINENT

As part of efforts to address the challenges posed by transnational crime, Police Liaison Officers are placed in strategic positions, especially SADC countries and countries that have trade agreements with South Africa, across the globe. Police Liaison Officers are attached to South African Embassies and High Commissions abroad and perform functions like the coordination of information on transnational organised crime, such as drug trafficking and terrorism-related investigations; the implementation of foreign policy, in accredited countries; assisting South African Nationals, who are visiting accredited countries, who are victims or perpetrators of crime; provide feedback on requests regarding the tracing of wanted suspects; maximising operational intelligence effectiveness, through INTERPOL; and the coordination of visits by SAPS members to host countries. The deployment of Police Liaison Officers, results in the arrest of a large number of drug couriers at our international airports and elsewhere and can directly be attributed to the cooperation between the Police Liaison Officers with other international law enforcement agencies. Nine Police Liaison Officers are currently placed, in SADC countries, which include Zimbabwe Southern Regional Bureau, Namibia, Eswatini, Angola, Lesotho, Botswana, the Democratic Republic of Congo, Zambia and Mozambique. Two Police Liaison Officers have been approved to be placed, in Tanzania and Malawi, but the COVID-19 pandemic is currently delaying the deployment of these Police Liaison Officers. As soon as Lockdown Regulations allows travelling and approval has been obtained from Department of International Relations and Cooperation (DIRCO), the placement of the two Police Liaison Officers will be finalised. Pertaining to Mauritius, Madagascar and the Seychelles, the current threat is of such a nature that it will not be cost effective to deploy Police Liaison Officers to these countries at this stage. There is also not a South African Embassy or a High Commission, in the Seychelles and should the placement of a Police Liaison Officer be required, in Mauritius, the appointed Police Liaison Officer will also serve the Seychelles. An additional 13 Police Liaison Officers are currently placed in RSA trade agreement countries, namely; the United Kingdom, France, India, Nigeria, Pakistan, Brazil, Netherlands, Kenya, Thailand, Peru, Zimbabwe and Senegal. One Police Liaison Officer has been approved for placement, in China, but the COVID-19 pandemic is currently delaying the deployment of this Police Liaison Officer. Apart from the challenges experienced, due to the COVID-19 pandemic and language proficiency required by some Police Liaison Officers, INTERPOL reports that they are currently having an excellent working relationship with DIRCO and at the missions where Police Liaison Officers are placed. The SAPS will interact with DIRCO pertaining to tailor-made language proficiency courses for approved placements, to overcome language barriers.

4. PERFORMANCE INFORMATION BY PROGRAMME

4.1 PROGRAMME 1: ADMINISTRATION

PROGRAMME OVERVIEW

The purpose of the Administration Programme is to provide strategic leadership, management and support services to the South African Police Service and provide for the functions of the CSPS. The programme objective is to regulate the overall management of the Department and provide centralised support services.

The Administration Programme comprises the following subprogrammes:

- Ministry
- Management
- Corporate Services

Tables 1 and 2 below, outline the actual performance for strategic performance indicators and annual performance indicators, against set targets for the subprogrammes under Programme 1.

STRATEGIC PERFORMANCE INDICATORS, PLANNED TARGETS AND ACTUAL ACHIEVEMENTS

Table 1: Actual performance against targets

Comment on deviation	Target not achieved. The recruitment of entry level appointments to fill vacant posts, which was supposed to be finalised before the end of March 2020, were placed on hold, due to COVID-19 lockdown restrictions. A total number of 786 employees took early retirement without penalties, in March 2020, as part of the offer from Government for early retirement, in order to reduce the public service wage bill.
Deviation from planned target to actual achievement 2019/2020	-0,13% points
Actual achievement 2019/2020	97,87%, in terms of the approved target of 191 431 (the establishment of the SAPS was 187 358, on 31 March 2020).
Planned target 2019/2020	Maintain a minimum workforce of 98,00%, in relation to the approved establishment of 191 431 ³
Actual achievement 2018/2019	99,92%, in terms of the approved target of 192 431 (the establishment of the SAPS was 192 277, on 31 March 2019).
Actual achievement 2017/2018	99,93%, in terms of the approved target of 193 431 (the establishment of the SAPS was 193 297, on 31 March 2018).
Actual achievement 2016/2017	98,25%, in terms of the approved target of 198 062 (the establishment of the SAPS was 194 605, on 31 March 2017).
Performance indicator	Percentage of minimum workforce maintained against the approved establishment
Objective statement	Establish an adequate human resource capability

Comment on deviation	Target achieved. Additional funding from the to present more courses. The reprioritisation of the TPP, due to the emerging priority on GBV from the Office of the Minister.	Target achieved. Additional intervention on capital works by senior management. The appointment of consultants could not be processed, due to outstanding reassessments of the condition of the police stations.
Deviation from planned target to actual achievement 2019/2020	2,23% points	1,37% points
Actual achievement 2019/2020	A total of 92 481 learners attended training and 91 765 or 99,23% were declared completion of their training.	81,37% (131 from a total of 161) of planned police facility projects.
Planned target 2019/2020	97,00% of 81 858	80,00% (161)
Actual achievement 2018/2019	A total of 71 815 learners attended training and 71 131 or 99,05% were declared competent upon completion of their training.	43.30% (42 from a total of 97) of planned police facility projects.
Actual achievement 2017/2018	A total of 77 843 learners attended training and 76 962 or 98,87% were declared competent upon completion of their training.	79.45% (201 from a total of 253) of planned police facility projects.
Actual achievement 2016/2017	A total of 126 481 learners attended training and 125 470 or 99,20% were declared competent upon completion of their training.	<i>67,97%</i> (452 from a total of 665) of planned police facility projects.
Performance indicator	Percentage of learners assessed and declared competent upon completion of their training, in terms of the Training Provisioning Plan (TPP)	Percentage of planned police facility projects ⁴ completed, as per the SAPS Infrastructure Development Programme
Objective statement	Transform and professionalise the Service	Improvement of infrastructure development and public access to policing services



(

Comment on deviation	The execution of planned maintenance projects was delayed, as the scope of the work had to be revised, due to deteriorated buildings. Planning and design phases were conducted, during 2012/2013 but not executed.	Target not achieved. Lengthy procurement process for contracts of Local Area Network (LAN) and video conferencing by the State Information Technology Agency (SITA) Supply Chain Management. Delays in the processing of Xyplex replacement procurement. CJS funds was only allocated, in November 2019.
Deviation from planned target to actual achievement 2019/2020		-5,00% points
Actual achievement 2019/2020		75,00%
Planned target 2019/2020		80,00%
Actual achievement 2018/2019		73,00% of identified ICT infrastructure deliverables achieved.
Actual achievement 2017/2018		88,00% of identified ICT infrastructure sites modernised, implemented and maintained.
Actual achievement 2016/2017		82,00% of identified ICT infrastructure sites modernised, implemented and maintained.
Performance indicator		Percentage of identified ICT Infrastructure deliverables achieved
Objective statement	Improvement of infrastructure development and public access to policing services	Enhancing Information Systems/ Information and Communication Technology (IS/ ICT) ⁵ , to support the business objectives of the SAPS

57

Comment on deviation	Target not achieved. The non-appointment of skilled resources by the SITA, for the development of Integrated Persons Management (IPM) and Investigation Case Docket Management System (ICDMS) Investigate Case Solutions. A delay in the appointment of technical resources by the SITA, to implement Electronic Telephone Management (E-Tel) and the National Photo Image System (NPIS).
Deviation from planned target to actual achievement 2019/2020	-9,00% points
Actual achievement 2019/2020	76,00%
Planned target 2019/2020	85,00%
Actual achievement 2018/2019	78,00% of prioritised IS Solutions deliverables achieved.
Actual achievement 2017/2018	83,00% of prioritised IS Solutions developed, implemented within the SAPS.
Actual achievement 2016/2017	89,00% of prioritised IS Solutions developed, implemented within the SAPS.
Performance indicator	Percentage of prioritised Information Systems (IS) solutions deliverables achieved
Objective statement	Enhancing Information Systems/ Information and Communication Technology (IS/ ICT), to support the business objectives of the SAPS

Comment on deviation	A delay in establishing contracts related to the Automated Fingerprint Identification System, Enterprise Risk Management System, Field Terminal Devices, the Emergency Response System/ Fleet Management Solution, Radio Frequency Identification and Lab Ware Forensic Services.	Target not achieved. As a result of the COVID-19 pandemic, the scope on the audit of performance information was limited to Programme 2, in order to ensure compliance with the lockdown regulations and to exercise extraordinary measures to ensure the safety of both SAPS and AGSA employees.
Deviation from planned target to actual achievement 2019/2020		- 1
Actual achievement 2019/2020		The AGSA raised material findings on predetermined objectives.
Planned target 2019/2020		Unqualified audit
Actual achievement 2018/2019		The AGSA raised material findings on predetermined objectives.
Actual achievement 2017/2018		The AGSA raised material findings on predetermined objectives.
Actual achievement 2016/2017		The AGSA raised material findings on predetermined objectives.
Performance indicator		Audit opinion on the SAPS's predetermined objectives by the Auditor- General of South Africa
Objective statement	Enhancing Information Systems/ Information and Communication Technology (IS/ ICT), to support the business objectives of the SAPS	Inculcate a culture of uncompromising compliance and performance management

ANNUAL PERFORMANCE INDICATORS, PLANNED TARGETS AND ACTUAL ACHIEVEMENTS

Table 2: Actual performance against targets


Comment on deviation	Target not achieved. The work study investigations that are inclusive of the fixed establishments for FCS and Organised Crime were finalised, but not yet approved by the Accounting Officer. The work study investigation for Crime Intelligence was finalised, but the Accounting Officer requested that the structure and capacity requirements be revisited.
Deviation from planned target to actual achievement 2019/2020	ς
Actual achievement 2019/2020	1 priorifised area with an approved fixed establishment.
Planned target 2019/2020	4 prionifised areas ⁷ with approved fixed establishments, by 30 June
Actual achievement 2018/2019	New performance indicator, in 2019/2020.
Actual achievement 2017/2018	New performance indicator, in 2019/2020.
Actual achievement 2016/2017	New performance indicator, in 2019/2020.
Performance indicator	Number of prioritised areas with approved fixed establishments
Objective statement	Establish an adequate human resource capability with emphasis on prioritised areas



Comment on deviation	Target achieved. Early warning systems. The implementation of weekly monitoring tools. Performance letters were sent to the Provinces/ Divisions, on monthly basis. The conducting of	Provincial visits. Target achieved. Daily monitoring of PERSAP 2.21.57 Report ⁹ . Daily engagement with Provincial/ Divisional administrators by team leaders.
Deviation from planned target to actual achievement 2019/2020	0,22% points	23,86% points
Actual achievement 2019/2020	90.22% (1 153 from a total of 1 278 disciplinary cases finalised within 60 calendar days). A total number of 154 cases were still pending within the 60 calendar days.	93,86% (5 318 from a total of 5 666).
Planned target 2019/2020	90,00% of disciplinary hearings finalised within 60 calendar days	70,00% finalised service terminations submitted to various pension funds within 60 working days from the date after the employee exit the Service
Actual achievement 2018/2019	91,73% (1 919 from a total of 2 092 disciplinary cases finalised within 60 calendar days). A total of 154 cases were still pending within 60 calendar days.	Revised performance indicator, in 2019/2020.
Actual achievement 2017/2018	90,91% (1 761 from a total of 1 937 disciplinary cases finalised within 60 calendar days). A total of 134 cases were still pending within 60 calendar days.	Revised performance indicator, in 2019/2020.
Actual achievement 2016/2017	88,77% (3.691 from a total of 4 158 disciplinary cases were finalised within 60 calendar days).	Revised performance indicator, in 2019/2020.
Performance indicator	Percentage of disciplinary hearings finalised within the prescribed time frame	Percentage of finalised service terminations submitted to various pension funds [®] within the prescribed time frame
Objective statement	Transform and professionalise the Service	

61

Comment on deviation	Monthly performance letters issued to Personnel Management Provincial Heads and Divisional Support Heads. Provincial/ Divisional visits by Service Terminations Management and the provisioning of workshops, to address challenges and developments in the environment.	e Policing and	Target achieved. More members were trained, due to the Government Electoral Act, 1993 (Act No 73 of 1993).
Deviation from planned target to actual achievement 2019/2020		iining areas:- Visible	2.97% points
Actual achievement 2019/2020		ollowing prioritised tra	99,97% (A total number of 30 020 learners were trained and 30 012 were declared competent).
Planned target 2019/2020		eir training in the fa	97,00% of 17 774
Actual achievement 2018/2019		on completion of the	New performance indicator, in 2019/2020.
Actual achievement 2017/2018		lared competent up	New performance indicator, in 2019/2020.
Actual achievement 2016/2017		Percentage of learners assessed and declared competent upon completion of their training in the following prioritised training areas:- Visible Policing and Detective Services	New performance indicator, in 2019/2020.
Performance indicator		Percentage of learr Detective Services	Crime Prevention
Objective statement	Transform and professionalise the Service		



Comment on deviation	Target achieved. Additional funding from the CJS to present more courses. The reprioritisation of the TPP, due to the emerging priority on GBV from the Office of the Minister.	Target achieved. Additional funding from the CJS to present more courses. The reprioritisation of the TPP, due to the Anti-Gang Project.
Deviation from planned target to actual achievement 2019/2020	2,73% points	2,00% points
Actual achievement 2019/2020	99,73% (A total number of 8 244 learners were trained and 8 222 were declared competent).	99,00% of (A total number of 9 509 learners were trained and 9 414 were declared competent).
Planned target 2019/2020	97,00% of 7 326	97,00% of 6 795
Actual achievement 2018/2019	99,54% (A total number of 8 663 learners were trained and 8 623 were declared competent).	99,40% (A total number of 9 002 learners were trained and 8 948 were declared competent).
Actual achievement 2017/2018	99,66% (A total number of 11 007 learners were trained and 10 970 were declared competent).	99,21% (A total number of 8 857 learners were trained and 8 787 were declared competent).
Actual achievement 2016/2017	New performance indicator, in 2017/2018.	New performance indicator, in 2017/2018.
Performance indicator	Crimes committed against women and children	Crime Investigations
Objective statement	Transform and professionalise the Service	

•

Comment on deviation		ialised capabilities	Target achieved.	More members	on crowd	management	and dangerous	weapons, than planned.	Target achieved.	Additional funding	from the CJS to	present more	courses.	The reprioritisation	of the TPP, due	to the Anti-Gang	Project.	Target achieved.	Additional funding	from the CJS to	present more	courses.	More courses	were presented,	as a result of the	reprioritisation of	the TPP, due to the Anti-Gang Project.
Deviation from planned target to	achievement 2019/2020	iining areas:- Spec	2,87% points						0,81% points									2,50% points									
Actual achievement 2019/2020		Percentage of learners assessed, and declared competent upon completion of their training in the following prioritised training areas:- Specialised capabilities	99,87% (A total number of 10 546	learners were	were declared	competent).			97,81% (A total number of 2 465	learners were	trained and 2411	were declared	competent).					99,50% (A total number of 1 202	learners were	trained and 1 196	were declared	competent).					
Planned target 2019/2020		eir training in the f	97,00% of 6 780						97,00% of 1 877									97,00% of 561									
Actual achievement 2018/2019		on completion of the	99,81% (A total number of 7 202	learners were	were declared	competent).			97,62% (A total number of 4 042	learners were	trained and 3 946	were declared	competent).					New performance indicator, in	2019/2020.								
Actual achievement 2017/2018		clared competent up	99,73% (A total number of 7 405	learners were	were declared	competent).			99,04% (A total number of 10.584	learners were	trained and 10 482	were declared	competent).					New performance indicator, in	2019/2020.								
Actual achievement 2016/2017		ers assessed, and dec	New performance indicator, in	2017/2018.					New performance indicator in	2017/2018								New performance indicator, in	2019/2020.								
Performance indicator		Percentage of learn	Public Order Poling						Forensic Science									Crime Intelligence									
Objective statement		Transform and	professionalise the Service																								

-

64

Comment on deviation	Target achieved. The planned percentage of learners to be trained and declared competent was achieved. However, the planned targeted number of learners who were trained and declared competent was not achieved, due to non-attendance and withdrawals.	Target not achieved. A shortage of training aids. The Introductory Police Development Learning Programme could not take place, due to the sAPS Academy Mthatha and awaiting the handing over from Department of Public Works.
Deviation from planned target to actual achievement 2019/2020	2,78% points	-3,01% points
Actual achievement 2019/2020	99,78% of (A total number of 903 learners were trained and 901 were declared competent).	91,99% (A total number of 2 559 from a total of 2 354 operational personnel were declared competent).
Planned target 2019/2020	97,00% of 935	95% of 4 089
Actual achievement 2018/2019	99,60% (A total number of 1 243 learners were trained and 1 238 were declared competent).	96,86% (A total number of 114 813 from a total of 118 536 operational were declared competent).
Actual achievement 2017/2018	New performance indicator, in 2018/2019.	95,78% (A total number of 114 389 from a total of 119 424 operational personnel were declared competent).
Actual achievement 2016/2017	New performance indicator, in 2018/2019.	Performance indicator not measured, in 2016/2017.
Performance indicator	Cybercrime	Percentage of operational personnel declared competent in the modules: Legal Principles and the Use of Firearms: Handgun
Objective statement	Transform and professionalise the Service	

,

SOUTH AFRICAN POLICE SERVICE | ANNUAL REPORT 2019/2020

65 `

Comment on deviation	Target achieved.	Target achieved. Early warning systems. The implementation of weekly monitoring tools. Performance letters were sent to the Provinces/ Divisions, on monthly basis. The conducting of Provincial visits.
Deviation from planned target to actual achievement 2019/2020	1	0,36% points
Actual achievement 2019/2020	100% (from a total of 815 recommendations received from IPID, 815 were initiated. 25 recommendations were not initiated, due to service terminations. 30 recommendations were still pending within the 30 calendar days.	90,36% (178 from a total of 197). A total number of 37 cases were still pending within 60 calendar days.
Planned target 201 <i>9/</i> /2020	100% initiated within 30 calendar days of receipt	90% finalised within 60 calendar days
Actual achievement 2018/2019	99.76% (from a total of 827 recommendations received from IPID, 825 were initiated. 26 recommendations were not initiated, due to service terminations. 21 recommendations were still pending within the 30 calendar days.	90,45% (161 from a total of 178). A total number of 22 cases were still pending within 60 calendar days
Actual achievement 2017/2018	99.57% (from a total of 734 recommendations received from IPID, 695 were initiated). 23 recommendations were not initiated, due to service terminations. 13 recommendations were still pending within the 30 calendar days.	85,08% (154 from a total of 181). A total number of 11 cases were still pending within 60 calendar days.
Actual achievement 2016/2017	100% (from a total of 967 recommendations received from IPID, 911 were initiated). 24 recommendations were not implemented, due to service terminations. 32 recommendations were still pending within the 30 days.	85,56% (243 from a total of 284).
Performance indicator	Percentage of Independent Police Investigative Directorate (IPID) recommendations initiated within the prescribed time frame	Percentage of IPID-related disciplinary hearings finalised within the prescribed time frame
Objective statement	Transform and professionalise the Service	

SOUTH AFRICAN POLICE SERVICE | ANNUAL REPORT 2019/2020

66

Comment on deviation	Target achieved. Additional intervention on capital works by senior management.	Target not achieved. The appointment of consultants could not be processed, due to outstanding reassessments of the condition of the condition of the police stations. The execution of the projects was delayed, as the scope of the work had to be revised, due to worsened conditions requiring capital works and not maintenance only.
Deviation from planned target to actual achievement 2019/2020	9,58% points	-68,24% points
Actual achievement 2019/2020	Planned police facility projects completed, as per the SAPS Infrastructure Development Programme in the following prioritised areas: Capital works 144,24% (96 from 81,95% (109 from 33,33% (4 from 80,00% (144) 89,58% (129 from 9,58% poli a total of 217) of a total of 133) of a total of 12) of planned capital works completed. works completed.	11,76% (2 from a total of 17) of planned maintenance completed.
Planned target 2019/2020	aent Programme 80,00% (144)	80,00% (17)
Actual achievement 2018/2019	rastructure Developn 33,33% (4 from a total of 12) of planned capital works completed.	44,71% (38 from a total of 85) of planned maintenance completed.
Actual achievement 2017/2018	d, as per the SAPS Inf 81,95% (109 from a total of 133) of planned capital works completed.	76,67% (92 from a total of 120) of planned maintenance completed.
Actual achievement 2016/2017	ity projects complete 44,24% (96 from a total of 217) of planned capital works completed.	79,46% (356 from a total of 448) of planned maintenance completed.
Performance indicator	Planned police facili Capital works	Planned maintenance
Objective statement	Improvement of infrastructure development and public access to policing services	

SOUTH AFRICAN POLICE SERVICE | ANNUAL REPORT 2019/2020

Comment on deviation	Target not achieved. 15 chassis cab trucks were procured. The bid for the conversion of the chassis cab trucks into mobile contact points was advertised, on 13 March 2019. The bid was cancelled, on 24 February 2020. As a result the chassis cancelled, on 24 February 2020. As a result the chassis cancelled on 24 February 2020. As a requirement for the conversion contract was submitted to Procurement An a requirement for the conversion contract was submitted to Procurement for the conversion contract was submitted to Procurement for the conversion contract was submitted to Procurement for the conversion contract was submitted to February 2020. As
Deviation from planned target to actual achievement 2019/2020	
Actual achievement 2019/2020	0
Planned target 2019/2020	15 new mobile contact points procured
Actual achievement 2018/2019	Nine new mobile contact points distributed.
Actual achievement 2017/2018	15 new mobile contact points distributed.
Actual achievement 2016/2017	New performance indicator, in 2017/2018.
Performance indicator	Number of new mobile contact points procured
Objective statement	Improvement of infrastructure development and public access to policing services



Comment on deviation	Target not achieved. A contract to procure BRV's is not yet in place. The SAPS is in a process of selecting new generation BRVs for purchase. BRV's that were distributed, were distributed from the buffer stock".	Target not achieved. Escalation of crime against members, including, but not limited to housebreaking and robbery, as well as negligence by members.
Deviation from planned target to actual achievement 2019/2020	-4,56% points	-67
Actual achievement 2019/2020	95,44% (10 057 BRV's were distributed, in relation to the demand of 10 538).	672
Planned target 2019/2020	100% BRVs ¹⁰ distributed, in relation to the demand	Reduce by 5,00% to 605
Actual achievement 2018/2019	100% (16 601) BRVs were procured, as planned. 90,10% or 14 01 1 BRV's were distributed, in relation to the demand.	607
Actual achievement 2017/2018	A total of 15 132 or 100% BRVs were procured, as planned. 100% or 15 808 BRV's were distributed, in relation to the demand.	880
Actual achievement 2016/2017	100% (24 136) BRVs were distributed from the buffer stock, in relation to the demand.	760
Performance indicator	Percentage of Bullet-Resistant Vests distributed, in relation to the demand	Number of SAPS- owned firearms reported as stolen/ lost
Objective statement	Improvement of requisite resources to sustain quality service delivery on strategic priorities	

• `

69

Comment on deviation	Target not achieved. Delays in the administrative process of the procurement application and infrastructure Bid for needs above R500 000.	Target not achieved. The Wide Area Network (WAN) and LAN upgrade was on hold, due to the was on hold, due to the Video Conferencing Project. The CJS budget for the Xyplex replacement project was only approved, in November 2019.
Deviation from planned target to actual achievement 2019/2020	86-	-240 WAN Sites -175 LAN Sites
Actual achievement 2019/2020	26 high sites	0 WAN Sites 5 LAN Sites
Planned target 2019/2020	112 high sites	240 WAN sites 180 LAN sites
Actual achievement 2018/2019	New performance indicator, in 2019/2020.	New performance indicator, in 2019/2020.
Actual achievement 2017/2018	New performance indicator, in 2019/2020.	New performance indicator, in 2019/2020.
Actual achievement 2016/2017	New performance indicator, in 2019/2020.	New performance indicator, in 2019/2020.
Performance indicator	Number of identified digital radio communication infrastructure sites modernised and implemented	Number of identified National Network Communication Infrastructure sites modernised and implemented
Objective statement	Enhancing Information Systems/ Information and Communication Technology, to support the business objectives of the SAPS1 ²	

Comment on deviation	Target not achieved. No budget was allocated to this project. As a result, demand and procurement processes could not be finalised.	Target not achieved. No budget was allocated to this project. As a result, demand and procurement processes could not be finalised.	Target not achieved. Delays in the implementation of the ICDMS were related to the network infrastructure upgrade at Very Small Aperture Terminal Sites.
Deviation from planned target to actual achievement 2019/2020	-129 sites	-10 RPAS	φ
Actual achievement 2019/2020	0 sites	0 RPAS	0
Planned target 2019/2020	129 sites	10 RPAS	18 Integrated Case Docket Management System (ICDMS) sites
Actual achievement 2018/2019	New performance indicator, in 2019/2020.	New performance indicator, in 2019/2020.	New performance indicator, in 2019/2020.
Actual achievement 2017/2018	New performance indicator, in 2019/2020.	New performance indicator, in 2019/2020.	New performance indicator, in 2019/2020.
Actual achievement 2016/2017	New performance indicator, in 2019/2020.	New performance indicator, in 2019/2020.	New performance indicator, in 2019/2020.
Performance indicator	Number of prioritised sites implemented with Closed-Circuit Television (CCTV)	Number of Remotely Piloted Aircraft System (RPAS) issued to prioritised areas	Number of prioritised sites implemented with case management capabilities
Objective statement	Enhancing Information Systems/ Information and Communication Technology to support the business objectives of the SAPS		

		,,
Comment on deviation	Target not achieved. The non- establishment of the contract by the SITA.	Target achieved. Additional biometric devices were availed for the Person PIVA/Person Verification System implementation.
Deviation from planned target to actual achievement 2019/2020	-6 -16 200	22
Actual achievement 2019/2020	0 - 10111 Centres 0 Vehicle Monitoring Units	338
Planned target 2019/2020	6 - 10111 Centres Install 16 200 Vehicle Monitoring Units	266 Person Identification and Verification Application (PIVA) sites
Actual achievement 2018/2019	New performance 6 - 10111 indicator, in Centres 2019/2020. Install 16 Vehicle Monitorir Units	New performance 266 Person indicator, in Identificatio 2019/2020. Verification Application (PIVA) sites
Actual achievement 2017/2018	New performance indicator, in 2019/2020.	New performance indicator, in 2019/2020.
Actual achievement 2016/2017	New performance indicator, in 2019/2020.	New performance indicator, in 2019/2020.
Performance indicator	Number of prioritised sites implemented with modernised incident management capabilities	Number of prioritised sites implemented with person management capabilities
Objective statement	Enhancing Information Systems/ Information and Communication Technology to support the	business objectives of the SAPS

SOUTH AFRICAN POLICE SERVICE | ANNUAL REPORT 2019/2020

72

Comment on deviation	Target not achieved. The Internal Audit Component was requested by management to address an irregular expenditure qualification, issued by the AGSA. As a result, resources were audits planned for in the 2019/2020 Internal Audit Plan, were replaced with 13 irregular expenditure audits. Furthermore, approval was granted by the SAPS Audit Committee to defer four audits, in terms of the approved Internal Audit Plan. The number of planned audits, in 2019/2020 was, therefore, 153.
Deviation from planned target to actual achievement 2019/2020	-26
Actual achievement 2019/2020	84,34% (140 from the total 166).
Planned target 2019/2020	100% (166)
Actual achievement 2018/2019	100% (227 from a total of 227). A total number of nine audits were deferred and was discounted from the target.
Actual achievement 2017/2018	100% (236 from a total of 236). A total number of 14 audits were deferred and was discounted from the target.
Actual achievement 2016/2017	100% (311 from a total number of one audit was deferred and was discounted from the target.
Performance indicator	Percentage of audits completed, approved Internal Audit Plan
Objective statement	Inculcate a culture of uncompromising compliance and performance management

•

•

	-		
Comment on deviation	A total number of 13 audits were not finalised, due to operational deployments during the COVID-19 pandemic and avoiding congregate settings to prevent the spread of the virus.	Target not achieved. Two forensic audits were not finalised, due to restrictions during the COVID-19 pandemic.	Target achieved.
Deviation from planned target to actual achievement 2019/2020		-25,00%	,
Actual achievement 2019/2020		75,00% (6 from a total of 8).	100% (270 intervention execution standards executed).
Planned target 2019/2020		100% (8 from a total of 8 planned investigations finalised)	100%14
Actual achievement 2018/2019		New performance indicator, in 2019/2020.	100% (270 management intervention executions evaluated).
Actual achievement 2017/2018		New performance indicator, in 2019/2020.	100% (270 management interventions executed).
Actual achievement 2016/2017		New performance indicator, in 2019/2020.	100% (270 diagnostic assessments completed).
Performance indicator		Percentage of planned forensic investigations finalised ¹³	Percentage of Intervention execution standards executed
Objective statement	Inculcate a culture of uncompromising compliance and performance management		

SERVICE DELIVERY ACHIEVEMENTS

ESTABLISH AN ADEQUATE HUMAN RESOURCE CAPABILITY

The Department had a funded establishment of 192 431 personnel, in 2018/2019. This number decreased, by 1 000, in 2019/2020, to 191 431, due to natural attrition and will remain constant over the period ahead, to remain within Government's expenditure ceiling for compensation of employees. The SAPS establishment was 187 358, at the end of March 2020 and did not achieve its target to maintain a minimum workforce of 98%. This was due to 786 employees, who went on early retirement without penalties, as part of the offer from Government, to reduce the public service wage bill. To minimise the impact of the expenditure ceiling on core service delivery, critical vacant funded posts, such as visible policing, forensic analysts, detectives and senior management, are still expected to be filled. The Department will also continue to prioritise its rejuvenation programme, which entails the recruitment of younger police officials at entry level, by appointing at least 3 000 trainees, annually, over the MTEF period. A total number of 3 000 active, current serving reservists will be recruited, as permanent members, by 1 October 2020, subject to the audit of applications. A total of 500 former non-commissioned officers (constables, sergeants and warrant officers) will also be re-enlisted, by 1 October 2020 and additional PSA employees will be appointed. Posts will be re-advertised, based on the lifting of lockdown restrictions pertaining to the COVID-19 pandemic. An additional 300 posts will also be allocated for general workers, at police station level.

The SAPS allocation for entry level appointments, in 2019/2020 was 7 300. A total of 7 000 posts were allocated for SAPS Act police trainees and 300 posts were allocated for PSA employees. The appointment processes were put on hold, due to the COVID 19 pandemic.

The SAPS is required to meet the minimum 2% target for people with disabilities, in relation to the total workforce. There was a significant increase of 6,77% in the number of registered SAPS members with a disability, from 2 880, in 2018/2020 to 3 075, in 2019/2020. The disability representivity, on 31 March 2020, was 1,64%. The SAPS is committed to implement the JobAccess Strategic Framework, aimed to promote the recruitment and retention of persons with disabilities. Furthermore, the SAPS has implemented the following measures towards achieving the 2% minimum target:

- » 5% of vacant posts are ring-fenced for persons with disabilities at support environments.
- » The establishment of partnerships with organisations, to support the SAPS in the implementation of disability management programmes required by legislation.
- » The establishment of a Disability Task Team Forum, both nationally and provincially, as a platform where the employment needs of employees with disabilities are discussed, in order to eliminate employment barriers preventing the inclusion and participation of persons with disabilities.

A total of 17 340 employees received grade progression, including 17 230 SAPS Act members and 110 PSA employees, to progress employees from a lower to a higher salary level, within a defined career path. Grade progression is based on the availability of funds, recognition of performance and years of service.

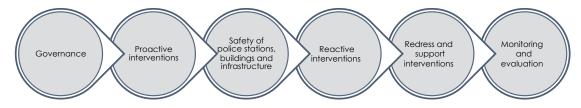
Resignations contributed significantly towards the number of exits recorded, in 2019/2020, followed by retirements. Resignations increased from 2 180, in 2018/2019 to 2 257, in 2019/2020 and retirements decreased from 1 781, in 2018/2019 to 1 256, in 2019/2020. The most prominent reasons



for employees resigning from the Service, was due to more lucrative work prospects, including better compensation opportunities.

A total number of 76 police members were murdered on and off duty, during 2019/2020, including 35 members murdered on duty and 41 members murdered off duty, compared to the same number, in 2018/2019. On duty murders increased, by eight or 29,63% and off duty murders decreased, by eight or 16,33%. An analysis of incidents where members were killed on duty indicated that, most members were murdered when attending to complaints, searching of suspects, responding to complaints, apprehending suspects and during police actions (stop-and-searches, etc.). The Police Safety Strategy was approved, on 23 May 2019. A monitoring tool was developed, approved and implemented to monitor and evaluate the implementation of the Police Safety Strategy, on a quarterly basis. A Police Safety Management and Operational Guideline for Police Station/Unit Commanders was developed, approved and implemented, to guide management and operational members on important procedures, to enhance the safety of members when performing their duties.

Pillars of the Police Safety Strategy



SAPS members murdered

Province	2014/2015	2015/2016	2016/2017	2017/2018	2018/2019	2019/2020
Eastern Cape	14	12	10	13	11	10
Free State	4	5	3	8	3	2
Gauteng	24	19	19	17	17	16
KwaZulu-Natal	19	21	19	19	18	20
Limpopo	5	4	4	3	1	4
Mpumalanga	2	4	3	6	4	6
North West	1	4	2	2	4	1
Northern Cape	1	1	4	0	3	1
Western Cape	9	3	10	6	9	10
Head Office	7	6	9	11	6	6
Total	86	79	83	85	76	76

TRANSFORM AND PROFESSIONALISE THE SERVICE

The SAPS is one of 12 government departments, identified by the DPSA, to participate in a Graduate Recruitment Scheme Pilot Project. The framework was approved by Cabinet and rolled out across public service institutions for implementation, with effect from 1 April 2019. The SAPS has been implementing the Graduate Recruitment Scheme, as a pilot project, from the 2018/2019 financial year. The purpose of the pilot project is to introduce a programme intended to recruit and train graduates for specific roles and/or with assignment to specific roles, to respond to the demand for scarce skills in technical professions within the public service. The SAPS is currently piloting the Graduates Recruitment Scheme, targeting unemployed graduates to take part in the

Workplace Integrated Learning (internship programme). When opportunities arise for permanent employment within the organisation, recruited interns will be prioritised, but are still subjected to selection and the recruitment process. The Graduate Recruitment Scheme is seen as a turnaround strategy for youth development, in terms of facilitating the provisioning of workplace experience to unemployed youth, in line with their qualifications. The target set for the number of internships undertaken, during 2019/2020, was 1 152. By the end of March 2020, a total number of 1 158 interns were placed within the SAPS.

The Safety and Security Sector Education and Training Authority (SASSETA) also awarded the SAPS with two discretionary grants for the placement of 300 Safety in Society Technical and Vocational Education and Training learners, to complete their Workplace Integrated Learning and 80 graduate Internship¹⁵ placements for unemployed youth. The purpose of the project is to place graduates at police stations, in all provinces for practical workplace experience in the field of criminology, safety and society.

Professions	Number of interns
Animal health	3
Arts	8
Building	8
Chemistry	8
Communications	21
Criminology	17
Engineering studies	42
Film and television	7
Finance	91
Forensics	5
Graphic design	4
Health sciences	2
Hospitality	7
Information technology	39
Internal auditing	28
Law	31
Logistics	64
Management	204
Music	13
Policing	26
Politics	4
Population development studies	1
Psychology	24
Research	2
Social science	17
Social work	16
Sports	20
Total	712

Graduate interns placed in the SAPS, during 2019/2020

Student interns¹⁶ placed in SAPS, during 2019/2020

Fields of study	No of interns
Finance	30
Hospitality	19
Management	86
Total	135

Artisan interns¹⁷ placed at SAPS Garages, during 2019/2020

Trade	Number of interns
Engineering studies (motor mechanics)	311

In terms of the SAPS TPP, a total of 92 481 learners attended training and 91 765 or 99,23% were declared competent upon completion of such training. To ensure that the SAPS contributes towards a South Africa where all people are and feel safe, specific attention was given to improving training in the areas of forensic services, crime investigation, crime prevention, crime intelligence, crimes against women and children, public order and cybercrime.

Priority	Number of learners trained	Number of learners declared competent	Competency rate
Forensic service-related learning areas	2 465	2 411	97,81%
Crime Investigation learning areas	9 509	9 414	99,00%
Crime prevention	30 020	30 012	99,97%
Crime intelligence	1 202	1 196	99,50%
Crime against women and children-related learning areas	8 222	8 244	99,73%
Public order policing-related learning areas	10 546	10 532	99,87%
Cybercrime	903	901	99,78%

A total number of 2 559 learners were trained in the Modules: Legal Principles and Use of Firearm (Handgun) and 2 354 or 91,99% were declared competent, in terms of the prescribed minimum standard. A total number of 5 018 trainees were enrolled in the Basic Police Development Learning Programme and 4 917 were declared competent (58 learners were suspended, due to medical reasons, 11 contracts were terminated, two members withdrew and 30 learners resigned, due to various reasons).

Approval was granted for 21 sporting codes to be funded and hosted, in 2019/2020. These sporting codes were divided into three quarters, namely; first quarter (marathons, athletics, badminton, rugby and tug-of-war); second quarter (body building, road cycling, tennis, combat rifle, soccer (female), squash, mountain bike, soccer (male), volleyball and pistol shooting); and third quarter (cricket, martial arts, netball, golf, practical pistol shooting and chess). This included executive committee meetings, in all 21 sporting codes, as well as national team participations (five sporting codes did not participate in the national team participation, due to the COVID-19 pandemic). Three SAPS Tug-of-War National Team Members were selected, as part of a training group towards the selection of the Tug-of-War Protea Team. A delegation of 109 members participated in the 10th Edition of the SARPCCO Games, in Luanda, Angola, from 2 to 14 August 2019. South Africa obtained the fifth position from eight countries that participated. Two gold medals, two silver medals and two bonze medals were accomplished. On 30 September 2019, SAPS members participated in a cycling tour, as a build-up towards hosting a National Fitness Convention. A total number of 20 SAPS cyclists rode, from Boekenhoutkloof, in Pretoria, to Bethanie Police Station, in the North West, to open an outdoor gym, where after the cyclists proceeded to the SAPS Mankwe Academy, to open the Academy's gym. The National Fitness Convention was hosted, from 26 to 28 November 2019, at the SAPS Tshwane Academy and was attended by various internal and external stakeholders. After the convention, 16 cyclists participated in a cycling tour, from Benoni, to Welbekend Police Station, to open an outdoor gym. A total number of 60 434 Police Act members were exposed to summative Physical Fitness Assessments, in 2019/2020. A total number of 23 798 applicants were assessed in all nine provinces by trained Physical Fitness Coordinators and Assessors and 14776 or 62,09% were declared competent, as part of the recruitment of new entry level constables.

The SAPS also focused on the following, in 2019/2020:

Professionalisation of the SAPS through effectiv	e and efficient human resource development
The accreditation status of 48 SAPS Skills Development Providers were maintained, in order to provide and assess National Qualification Framework aligned training to SAPS personnel. One new accreditation application for the Human Resource Development Centre, in Pinelands, as well as the re-allocation for the Centre, in Paarl was submitted for accreditation by SASSETA. The registration status of 846 assessors and 519 moderators were maintained and 85 new applications for assessors and 51 moderators were forwarded for registration, ensuring that learner achievements are being endorsed against formal registered unit standards or qualifications.	A total of 26 accredited providers, including HRD Centres, Basic Police Development Academies, In-Service Police Development Academies and a Human Resource Development Recognition of Prior Learning (RPL) Centre were visited and prepared for verification purposes. A total of 9 605 verifications of learners' achievements were submitted to SASSETA, for the issuing of certificates, in terms of the National Certificate: Policing and 280 were verified through the process of RPL. A total number of 1 539 certificates for the Unit Standard Use of Firearms in the Law Enforcement Environment and 393 certificates for the National Certificate: Policing were received from SASSETA and distributed.
	irds and Qualifications
A total of 32 organisational standards were developed, which will be used in the development of learning programmes and against which members must prove their competence. The process of utilising organisational standards ensures the standardisation of Education, Training and Development (ETD) practices within the SAPS.	The Occupational Certificate: Detective: National Qualifications Framework (NQF) Level 6 qualification was developed and submitted for registration to the South African Qualifications Authority.
Education Training and I	Development Regulators
In order to regulate ETD practices within the SAPS, SOPs were developed/reviewed for the compilation and monitoring of the TPP, the SAPS-Internal Registration Body and Development of ETD Solutions. National Instructions were developed/reviewed for the Management of Training Testing and Issuing of Driving Licences in the SAPS, SAPS Bands, Official Funerals in the SAPS, SAPS Bursaries and Official Ceremonies in the SAPS.	The approval and implementation of official directives, including the Policy on Education Training and Development for the SAPS, the National Instruction on Library Services in the South African Police Service, as well as the SOPs on the Provisioning of ETD Interventions, the Procedure on Determination of Trainer-To-Learner Ratios for ETD and for Occupational Learning Programmes in the SAPS. The Strategy on Workplace Exposure for Basic Police Development Learners in SAPS, as well as the Terms of Reference on Tertiary Institutions Forum were developed.

Assessment Strategies and Assessments

Learning programmes and assessments are designed, in line with unit standards, qualifications or organisational standards. Assessment strategies were developed, in line with the SAPS regulators and the policies and procedures of the SASSETA, to ensure that the assessment principles of validity, fairness and transparency are adhered to. A total of 210 478 assessments were developed, reproduced and distributed to training providers. A total of 7 410 assessments based on organisational standards were developed, reproduced and distributed for different learning programmes to the different skills development providers.

ETD Research and Quality Management

A consultative and collaborative partnership between the SAPS and tertiary institutions was established, in order to professionalise the SAPS. Tertiary Institutions Forum offer a wealth of knowledge, skills and opportunities to enhance the expertise of members, which in turn promotes the professionalisation of policing in South Africa. A total of two tertiary institution meetings were held, at the SAPS Tshwane Academy, on 22 August 2019 and 20 February 2020, respectively. Various tertiary institutions and identified internal stakeholders, who were in attendance, gave their inputs on different aspects, in relation to the professionalisation of the police. Amongst the items discussed during the first meeting, were the SAPS Strategic Plan 2020-2025 and its influence on the ETD landscape and qualifications provided, the role of tertiary institutions in the professionalisation of the Police, the impact of the 4IR, different streams of recruitment and training, the creation of a database for qualifications and the impact of current qualifications on service delivery. Items discussed/ addressed during the second meeting were the Terms of Reference, professional streams of reservist training, training convention, safety in campus strategy, the Occupational Certificate: Non-Commissioned Officials registered by the South African Qualifications Authority and the Occupational Certificate: Detectives that is in the process of registration. Different papers were presented, in relation to the matters mentioned above.

A seminar on GBV was held, on 19 February 2020, at the SAPS Tshwane Academy. The purpose of the seminar was to bring the SAPS, GBV activists, tertiary institutions and community activists together, to discuss the scourge of this pandemic that has engulfed our communities. The seminar set a viable platform to discuss the impact of GBV that affects both policing and communities at large, by sharing research findings, strategies and support mechanisms. Various presentations on GBV were made by delegates from the SAPS Western Cape Investigative Psychology Unit, the University of South Africa, the Nelson Mandela Metropolitan University, the Tshwane University of Technology, the University of KwaZulu-Natal and the University of Limpopo, as well as an activist on GBV, Mr Patrick Shai of "Khuluma Ndoda". All papers were presented by speakers who are in the field of policing, law and GBV-based violence that is affecting both policing and our communities, at large. Solutions, best practices and current trends dealing with GBV were analysed. Key recommendations for implementation, by both the SAPS and external stakeholders were outlined from panel discussions. The report was disseminated to the National Commissioner, Deputy National Commissioners, Provincial Commissioners, as well as tertiary institutions.

ETD Curriculum Development: Policing

During 2019/2020, the Domestic Violence Learning Programme and the Disaster Management Learning Programme were completed and handed over to the In-Service Police Development Component for roll-out.

Technology Management and Support within the ETD Environment				
The SAPS developed, tested and finalised the Geographical	An additional six learning programmes were also tested for			
Intelligence System Programme, Orientation to SAPS	future implementation, including the Operational Planning			
Employees (SAPS Induction Programme) and the Discipline	and Monitoring System, Record Management, Service			
Management Processes Learning Programme.	Terminations and Disability Awareness.			
The SAPS also conducted six Train-the-Trainers to capacitate	The SAPS continued to develop essential prioritised			
the training environment in the roll-out of programmes for	programmes for the Organisation, focusing primarily on			
further training, to name a few: Geographical Intelligence	the review of the Basic Police Development Learning			
System, Supply Chain Management Asset Processes,	Programme, in 2019/2020, which is being aligned to			
Global Emergency Management Command and Control	a Quality Council for Trade and Occupations NQF6			
Centre and Discipline Management Processes.	Qualification.			

The SAPS has, through the years, forged very solid and mutually beneficial partnerships with other countries and organisations, both within and outside the African continent, as a member of INTERPOL and SARPCCO. The respective partnerships and collaborations has seen a steady increase in capacity building initiatives, in terms of the prevention, combating and investigation of transnational organised crime.

Summary of interventions, in 2019/2020

• `

Country/Organisation	Number of interventions	Members trained/capacitated
USA	11	84
France	1	25
United Kingdom	1	2
China	1	7
SARPCCO	24	134
Total	38	252

	Americas	and Europe		
Name of the intervention	Purpose	Dates	Number of delegates	Academy, host city and country
USA Leadership for Woman in Law Enforcement Course	Aimed at mid-level law enforcement, non-supervisory investigators. Designed to look at law enforcement leadership from a female perspective and explored the concepts of understanding and applying gender intelligence. The course focused on issues like male and female communication styles, creating a positive and motivating working climate, gender stereotypes, leadership personalities, strengths and weaknesses and career planning goals.	15 to 19 April 2019	Four participants from the Financial and Administration Services, Visible Policing and Detective Service Divisions	International Law Enforcement Academy (ILEA), in Gaborone, Botswana
France Cybercrime Train- The-Trainer Course	Aimed to introduce students to the history and interworking of the internet, as well as investigative tools and techniques, to assist in their investigations, as the internet has introduced many new crime problems, as many traditional crimes have migrated to the internet.	27 to 31 May 2019 and 13 to 23 August 2019	25 participants from all provinces	Paarl Academy, in the Western Cape and the Rietondale Academy, in Pretoria
USA Financial Investigation Course	Designed for a duration of one week with the objective of providing financial investigative techniques for individuals involved in investigating and prosecuting financial crimes. The target group was middle to upper-level supervisors or commanders, who are responsible for financial investigations.	3 to 6 June 2019	Three participants from the Detective Service and Crime Intelligence Divisions, as well as the DPCI	ILEA, in Gaborone, Botswana
USA Crime Scene Investigations Course	Designed for investigators, who specialises in various crime scene investigations. Intended for mid-level officers, who are not supervisors, in position to benefit directly from the training and implement it upon return. Focus to address crime scene management, in relation to the collection and presentation of evidence and will enable participants to explain the steps in crime scene preparation.	22 to 26 July 2019	Three participants from the Detective Service and Forensic Services Divisions	ILEA, in Gaborone, Botswana



	Americas	and Europe		
Name of the intervention	Purpose	Dates	Number of delegates	Academy, host city and country
USA Cybercrime Investigations Course	Intended for mid-level investigating officers, who would be able to implement the training received upon return. Presented by FBI subject matter experts aimed at introducing the history of the internet, investigative tools and techniques.	29 July to 8 August 2019	Two participants from the Crime Intelligence Division and the DPCI	ILEA, in Gaborone, Botswana
USA International Joint Bioterrorism Investigation Courses	To provide mid-level officials, who would be responsible for deterring, detecting, identifying and responding to a bioterrorism incident within their country, with a broad overview of bioterrorism and its relationship to weapons of mass destruction.	19 to 23 July 2019 and 3 to 7 February 2020	32 participants from the Crime Intelligence Division and the DPCI	Private venues, in Cape Town and Durban
USA Counter Proliferation Investigations Methods Workshop	Aimed at building enforcement and investigative capacity to pursue violations of law-related to the illegal cross-border movement of strategic good and provide an overall understanding of the complexities involved in combating the global proliferation challenge, including commodity identification and awareness, targeting and interdiction of the illicit global supply chain, investigative follow up and prosecution.	19 to 23 August 2019	14 participants from the Visible Policing, Detective Service and Operational Response Services Divisions, as well as the DPCI	Private venue, in Pretoria
USA Regional Advanced Narcotics Course	Provided traditional and specialised investigative techniques for complex investigations. Emphasis placed on supervision and management of the full range of drug-related investigations against transnational drug organisations and involved host country training officials and prosecutors in the training curriculum.	8 to 13 September 2019	Four participants from the Crime Intelligence Division and the DPCI	ILEA, in Gaborone, Botswana
USA Programme for Terrorism and Security Studies	Aimed at mid-level to senior level law enforcement officers to address numerous aspects of a threat that confronts nations around the globe. Focused on how a state can effectively combat terrorism, but still adhere to the fundamental values of a democratic society. Assisted participants to appreciate the nature and magnitude of today's threat, develop a common understanding of the definition and establish contacts within the international counterterrorism community.	3 August 2019 to 5 September 2019	One delegate from the Crime Intelligence Division	Garmisch, Germany

	Americas	and Europe		
Name of the intervention	Purpose	Dates	Number of delegates	Academy, host city and country
USA Cryptocurrency Investigations Courses	Designed to suit members, who are in the law enforcement environment, at supervisory investigation level. Members were skilled to display the understanding of cyber technology, software and procedure, in the criminal use of cryptocurrency. Aimed at providing participants with background on the technology software and learning the mechanics and operational elements of how cryptocurrencies work.	6 to 19 October 2019 and 30 November to 14 December 2019	Ten participants from the Crime Intelligence and Detective Service Divisions, as well as the DPCI	ILEA, in Gaborone, Botswana
Study visit undertaken to the FBI Academy	Best practices for the establishment of a SAPS Detection Academy.	16 to 23 November 2019	Delegation of four, including the National Head: DPCI, the Deputy National Commissioner: Crime Detection, the Divisional Commissioner: Detective Service and Advisory Service	Quantico, USA
UK Recurrent Sovereign Training	Compulsory refresher training to ensure safety and a proficient maintenance standard. Keep pilots conversant with the normal and emergency procedures, with regard to the operation of the aircraft, to build capacity and strengthen the pilot base.	25 January 2020 to 1 February 2020	Two pilots from the Operational Response Service Division	Farnborough, United Kingdom
USA Executive Leadership and Major Case Management Course	One-week course for senior investigators and/or law enforcement managers, aimed to provide a complete perspective on how to exercise leadership principles in the practical setting of managing a major criminal investigation/case. The course examined actual major cases for lessons learnt and examine how time pressure can influence major case decisions.	23 to 29 February 2020	Seven participants from the Detective Service and Human Resource Development Divisions, as well as the DPCI	ILEA, in Gaborone, Botswana

Africa, Asia and Middle East				
Name of the intervention	Purpose	Dates	Number of delegates	Host city and country
2 nd SARPCCO Executive Leadership and Knowledge Management Workshop	To capacitate the knowledge and skills for female senior managers, to enhance knowledge management and share best practices for female senior managers.	15 to 17 May 2019	Three senior managers from the National Commissioner's Office and the North West Provincial Commissioner's Office, as well as the DPCI	Mbabane, Kingdom of Eswatini

3

	Africa, As	ia and Middle Ea	ıst	
Name of the intervention	Purpose	Dates	Number of delegates	Host city and country
Forensic Deoxyribonucleic Acid (DNA) Training Course	To enhance participant's expertise in advance forensic DNA analysis, the ability to interpret DNA mixture, statistical analysis, including low template DNA mixture and examples interpretation.	28 to 30 May 2019	One SAPS member from the Forensic Services Division	Taipei, Taiwan
SARPCCO I-24/7 Expansion Workshop	Enhance the working capacity of countries that have already extended beyond the National Central Bureau (NCB), as well as to encourage and edge countries that are in the process of extending I-24/7 services beyond the NCB.	6 to 7 June 2019	Seven regional delegates and 12 SAPS members from the Crime Intelligence and the Technology Management Services Divisions and one delegate from the Department of Justice	SAPS Atteridgeville Academy, Pretoria, South Africa
SARPCCO Task Team Meeting	Development of a Terms of Reference on Training Needs Analysis and the review of the SARPCCO Training Policy.	24 to 28 June 2019	Three SAPS members from the Human Resource Development Division and 14 from SADC Member States	SAPS Atteridgeville Academy, Pretoria, South Africa
SARPCCO Crime Intelligence Officer's Workshop	To discuss and exchange experiences and best practices in the collection of information and share crime intelligence, especially on cross-border crimes with a view to enhance intelligence-led joint regional operations.	1 to 3 July 2019	Three SAPS members from the Detective Service and Crime Intelligence Divisions	Harare, Zimbabwe
SARPCCO Drug Trafficking and Identification of Chemical Course	Enhancement of the investigative skills and competencies of drug investigation, enhancement of the detection of drug- related crimes, broadening the understanding of the nature and sources of precursor chemicals and clandestine laboratories and enhancement of the regional and international sharing of information on the threat posed by illicit drugs and precursor activities.	1 to 12 July 2019	10 members of the SAPS and 14 participants from SARPCCO Member States	Pretoria, South Africa

	Africa, As	ia and Middle Ec	ist	
Name of the intervention	Purpose	Dates	Number of delegates	Host city and country
45 th International Senior Police Officers Course	Enhancing leadership capabilities amongst senior police officers, particularly in the area of command and control within police organisation, as well as creating a platform for sharing skills, knowledge and expertise to combat the ever changing threats in future policing.	8 to 27 July 2019	One senior manager from the Human Resource Development Division	Kuala Lumpur, Malaysia
INTERPOL Policing Capabilities programme	Skills and knowledge to utilise INTERPOL policing capabilities effectively, while promoting police cooperation, in order to prevent, detect and investigate transnational crime.	15 to 19 July 2019	One member from the Crime Intelligence Division	Rwanda
SARPCCO: Women Regional Training Conference	Develop knowledge, skills, attributes and competencies of Law Enforcement Women Personnel. Designed to comprehensively respond to contemporary policing needs and it is envisaged to enhance women empowerment and gender based violence and crimes against women and children.	22 to 25 July 2019	Five senior managers of the SAPS	Maputo, Mozambique
INTERPOL NCB Management Training	Equip NCB supervisors with requisite managerial knowledge, skills and attitudes to influence and enhance the performance of NCBs, in line with INTERPOL policing capabilities.	26 to 30 August 2019	Two SAPS members from the Crime Intelligence Division	Harare, Zimbabwe.
SARPCCO Counter Terrorism Course	Enhancing the capabilities of police officers to investigate cases of terrorism and related cases.	26 August 2019 to 14 September 2019	13 members from the region and eight SAPS members from the Crime Intelligence and Detective Service Divisions, as well as the DPCI	Pretoria, South Africa

5

	Africa, Asia and Middle East						
Name of the intervention	Purpose	Dates	Number of delegates	Host city and country			
7 th INTERPOL Global Conference on Human Trafficking and Migrant Smuggling and INTERPOL Specialised Operational Network Workshop	Intends to bring together law enforcement agencies, international organisations, non-governmental organisations and the private sector, to enhance international cooperation, exchange information and experiences and consolidate strong networks to combat organised criminal groups.	10 to 13 September 2019	One member from the Legal and Policy Services Division	Buenos Aires, Argentina			
SARPCCO Regional Trafficking in Human Persons Investigators Course	Aim of strengthening the capacities of law enforcement officers, in the areas on detection, investigation, prosecutions and mitigating the impact of trafficking in persons.	30 September 2019 to 11 October 2019	Nine members from the SAPS and 21 learners from the SADC Region	Pretoria, South Africa			
Seminar on Combating Cybercrime for SAPS	To capacitate participants with more comprehensive understanding of China's ways and means to combat cybercrime, which will provide a reference for the law enforcement of cybersecurity in South Africa and lay a good foundation for further exchanges and cooperation, between China and South Africa.	8 to 28 October 2019	23 members from the DPCI and the Crime Intelligence, Detective Service, Human Resource Development and Technology Management Services Divisions	China			
SARPCCO: Motor Vehicle Investigators Course	Enhance the investigative skills of Vehicle Crime Investigators at regional and international level. Participants had opportunities to discuss emerging motor vehicle crime trends, cases related to vehicle crime, effective organised vehicle crime fighting techniques, including the handling of exhibits and suspects, at international level and enhance the smooth sharing of intelligence and boost the capacity of operatives during vehicle crime investigations, in general and during regional or bilateral operations, in particular.	21 October 2019 to 1 November 2019	Two leaners and two trainers from the SAPS	Tanzania			

	Africa, Asia and Middle East						
Name of the intervention	Purpose	Dates	Number of delegates	Host city and country			
Formatrain Operational Training	To enhance the cooperation and creation of synergies with stakeholders in the fight against transnational vehicle crime, within the SADC Region. The course was meant for front police officers in the specialised vehicle crime environment, as well as border police officers to ensure that the correct target group is trained, viz in the vehicle crime.	24 to 28 October 2019	14 SAPS members from the Detectives Service, Visible Policing and Crime Intelligence Divisions, as well as 11 members from SADC Member States	Modimolle, Limpopo, South Africa			
National Eastern Africa Police Chiefs Cooperation Organisation/ SARPCCO Counter Terrorism Intelligence Course	To capacitate regional police officers on the investigation of terrorism- related cases and to enhance the state of preparedness for member countries to professionally manage real and potential threats of terrorism.	10 to 25 October 2019	One member from the Crime Intelligence Division	Victoria, Seychelles			
Taiwan Western Asia Forum on Regional Security and Transnational Crime	The aim of the forum is to bring together scholars and law enforcement officials from all over the world, to share their experiences and opinions on the impact of transnational crime on regional security.	11 to 15 November 2019	One senior member from the Human Resource Development Division	Taipei, Taiwan			
SARPCCO Small Arms and Light Weapons Course	Capacity building, in order to obtain knowledge and skills of police officers to empower them in handling firearm-related cases during cross-border operations. Familiarise police officers with skills to identify firearms and ammunition in their national and regional investigations, to efficiently and effectively use the iARMS database and the use of the iARMS Software Application and to harmonise the regional investigative skills and develop networks of the police officers, to encourage cooperation and mutual understanding during national, regional operations and joint investigations.	18 to 29 November 2019	Eight members from the SAPS and 16 members from SADC Member States	Pretoria, South Africa			

)

37

Africa, Asia and Middle East						
Name of the intervention	Purpose	Dates	Number of delegates	Host city and country		
Seminar on Criminal Investigation Technology	Aimed to improve the investigative capacity, via competent analysis-based on international standards and best practices.	13 November 2019 to 3 December 2019	22 SAPS members from the Detective Service and Human Resource Development Divisions and the Provincial Commissioners for Gauteng, the Eastern Cape, the Western Cape, the Northern Cape, Limpopo and KwaZulu-Natal	China		
SARPCCO Cybercrime Investigators Course	The aim of the course was to equip police officers from member states with knowledge and investigation skills of cybercrime and related offences.	25 November 2019 to 6 December 2019	One SAPS member	Harare, Zimbabwe		
SARPCCO 5 th intake: Diploma in Strategic Leadership and Management Course	A one-year programme, comprising of three semesters, inclusive of workplace learning with the aim of improving the skills, attributes and attitudes of middle managers, to fulfil the decision to improve leadership and managerial insight, when dealing with transnational crimes.	14 October 2019 to 22 December 2019	One SAPS learner and one trainer from the Human Resource Development Division	Harare, Zimbabwe		
INTERPOL Training Workshop on Controlled Deliveries	Enhance the investigative skills capacity for environmental crime investigators on controlled delivery, from a tactical and operational point of view at a Regional and International level.	16 to 18 December 2019	Two members from the DPCI	Nairobi, Kenya		
Study visit to the People's Republic of China	Study visit for best practices for the establishment of a SAPS Detection Academy	14 to 21 December 2019	A delegation of seven, including the National Commissioner, the National Head: DPCI, the Deputy National Commissioner for Management Advisory Services, a project manager in the Office of National Commissioner, the Divisional Commissioners: Detective Service and Human Resource Development and the Executive Secretariat and Information Management, in the Office of the National Commissioner	China		

A total number of 1 667 disciplinary cases were received, of which 1 153 cases were finalised within 60 calendar days, an achievement of 90,22% against the set target of 90%, within 60 calendar days. A total of 64 were finalised beyond the 60 calendar days' target. There were 215 cases still pending, at the end of March 2020, including 154 cases pending within the 60 calendar days and 61 beyond the 60 calendar days.

Prioritised work study investigations, processes, evaluations and analysis conducted by the Organisational Development Component, are aligned to the Strategic Plan and the APP of the SAPS. The sustained decline in the organisation's staff establishment, over the medium-term, will necessitate, not only smarter, technology-driven policing, but also prioritised capacitation and resourcing of the various functional areas that comprise the broader policing function. The SAPS will, therefore, focus on the continued capacitation of the detective service capability, specifically investigations relating to crimes against women and children and organised crime, as well as the SAPS' ability to ensure internal stability through POP and other specialised policing capabilities and the crime intelligence function, which supports both proactive and reactive policing. In addition, the counter intelligence measures instituted within the SAPS, play a critical strategic role, in terms of security risk and vetting assessments. The critical policing areas prioritised, during 2019/2020, which required intervention with regards to capacitation, in support of crime combating, were POP, FCS Units, organised crime within the detective environment and vetting within the crime intelligence environment.

A work study investigation was conducted, in 2015, resulting from ongoing violent protests in the country, leading to public unrest, damage and destruction to public and private property, injury and/or loss of life. The investigation focused on increasing POP capacity, the equal distribution of physical and human resources, ensuring dedicated investigating officers and information gatherers for planned and unplanned protest actions, as well as dedicated legal officials. A total number of 50 provincial POP Units and four reserve units were proposed, as well as a roll-out strategy, to enhance existing POP Units, including the re-establishment of previously existing POP Units and the establishment of new POP Units, for four years over two MTEF cycles, subject to the allocation of additional funds, as no additional funded posts were available. For the interim, funded posts (vacant or filled) were identified to accommodate needs. The roll-out strategy will be based on an average of 62% of the theoretical human resource requirements for the respective POP Units, which totals to a planned establishment of 7 903. In comparison to the establishment of POP Units, as at 31 March 2020, a total of 1 765 additional posts are still required within the POP environment.

The prevailing increase of GBVF compelled the Department to review and realign FCS capacity to its mandate, through a work study investigation, in order to review posts and resource requirements and to identify the challenges within the environment. A total number of 732 vacant funded posts were identified to be filled, in order to strengthen FCS Units for the effective investigation of cases. A further 496 personnel are required, including 236 Police Service Act personnel and 260 PSA personnel (cleaners and administrative personnel). One of the challenges identified was the need for officer's posts, which are planned to be addressed in a phased in approach, over a period of three years. This includes 165 posts in the first year, 165 in the second year and 166 in the third year. The filling of posts in the Serial and Electronic Crime Investigation environment has increased, due to the Cybercrime Bill that was submitted to Parliament. This section in the FCS has not been prioritised, despite the fact that it investigates serious cases, including child pornography, serial rapes and serial murders. The capacitation of the section will be prioritised, in 2020/2021, with a total number of 157 posts, within the various provinces, to bring about a direct impact on the service delivery of the FCS. A total number of 164 additional posts, including 25 posts for administrative personnel and 139 posts for cleaners, will be prioritised, in 2021/2022 and a further 164 posts, in 2022/2023. Another challenge is the allocation of vehicles, as vehicles in the FCS environment is old and rundown. According to the norm, based on the required posts, an additional 666 are required, mostly by units, in Gauteng, the Western Cape and the Eastern Cape Provinces. It was suggested that an equal distribution of 222 vehicles should be allocated, per year, over the next three years.

Order Policing

Public (

A work study investigation was concluded, in 2019/2020, to determine the number of Organised Crime Units within the Detective Service environment that should be established in the various provinces, to develop a post structure and to determine an interim post establishment for these units. Some provinces have allocated skeleton staff to the Organised Crime Investigation Section, due to the urgency of investigations and the influence it has on crime patterns that are associated with organised crime. These allocations deprived other units or police stations from its detective capacity. There is a lack of knowledge at police station level, to investigate these cases, as members with the required knowledge are currently within the DPCI. Cases which are not investigated by the DPCI created a gap in the successful detection, linkage and prosecution of these offences. Numerous queries were raised, regarding the closure and possible reopening of specialised investigation capabilities within the SAPS. The reintroduction of Organised Crime Investigation Units will enable the Detective Service, to enhance the capability and specialised investigation skills. Specialised focus will enable the re-establishment of specialised investigation desks, within the organised crime framework, to deal with priority issues, such as, inter alia, drug-related crime, transnational crime, human trafficking, as well as ferrous and non-ferrous metal investigations, such as gold and copper cable theft. The migration of posts from the DPCI was initially approved, based on the workload at the time, as a result of an investigation on the implementation of the SAPS Amendment Act, 2012 (Act No 10 of 2012). The indication was that the Detective Service would handle a minimum of 65% of the reported cases. The migration of resources (personnel and physical resources) did not realise, despite the fact that the workload migrated. The current rationalisation process, as well as the reduction of the compensation budget, which is already constrained, limits the establishment of additional units, as no additional funded posts are available. The establishment of these units can only realise if posts are being transferred from other operational business units within the respective provinces. Furthermore, vehicles are the most utilised resource within the detective environment. This requirement is adding to the financial implications. As per the work study investigation, a total number of 953 posts are required. It was recommended that the allocation of these posts be implemented in a phased in approach, i.e. 30%, in 2020/2021, 30%, in 2021/2022 and 40%, in 2022/2023. The Crime Detection Strategy is a critical structured approach in the improvement of the SAPS' investigative and crime intelligence capabilities. Therefore, the Crime Intelligence Corporate Renewal Strategy became a cornerstone of the framework and support the proactive and reactive intelligence requirements of the SAPS, through the optimisation of the quality and utilisation of intelligence products by conventional policing and specialised investigative capabilities within the SAPS. In addition, the counter intelligence measures instituted within the SAPS, play a critical strategic role within the Department. In terms of the National Strategic Intelligence Act, 1994 (Act No 39 of 1994), one of the functions of the SAPS, subject to Section 3 of the Act, are to; institute

counter-intelligence measures in the SAPS, in order to conduct vetting investigations and to counter any threat or potential threat to national security. The work study investigation has been conducted, to determine the required capacity, in order to perform vetting functions within the SAPS. The study was informed by the Vetting Strategy, as well. The work study investigation has been finalised to capacitate the SAPS with the required capabilities for vetting functionality. After the completion of the work study, the Accounting Officer requested that the structure and capacity requirements be revisited.

The continuous stamping of the authority of the State, as a result of escalated public protests and violent crimes facing the country, demanded the re-establishment and enhancement of specialised units, such as Anti-Gang Units (for the disruption of gangs and gang-related activities, murder and robbery, including taxi violence), the cold case investigative capability and the Modus Operandi Strategic Analysis Centre, in support of identified operational and investigative entities, among others. Work study investigations were approved and are being implemented in a phased in approach, starting with the Anti-Gang Units, due to the continuous plaguing of the South African landscape by gangs and gangsterism, which manifest in shootings, prison riots, intimidation, killings and organised crime.

Investigations relating to hotspot areas and the top 30 high contact crime weight stations were concluded and will be implemented accordingly, through the coordinated deployment of resources supported by the recent approved organisational structures.

90

Drganised Crime Investigation Units

Vetting

The way in which the Department is structured, plays a role and has impacted on how effectively services can be delivered through adequate, appropriate and integrated organisational staff establishment and structures, given the SAPS' Turnaround Vision, strategic priorities and regulatory framework. The restructuring and rationalisation of the SAPS recognises the fiscal constraints that is impacting negatively on the compensation budget, as well as the migration of resources from a strategic level to local level. The said structures are implemented accordingly, in a phased in approach, starting with the Gauteng Province.

IMPROVEMENT OF INFRASTRUCTURE DEVELOPMENT AND PUBLIC ACCESS TO POLICING SERVICES

Progress on police facility projects

Projects	Total infrastructure development 2019/2020	2019/2020 target	Actual completion	Percentage completed	Deviation from the planned target (80%) versus the actual achievement, 2019/2020
Site Clearance	37	10	8	80%	-
Planning and Design	32	17	-	0%	-80%
Execution	22	3	2	66,67%	-13,33%
Repair and Upgrading	39	7	17	242,86%	162,86%
Planning and Design Execution Repair and Upgrading Accessibility for persons with disabilities	98	28	28	100%	20%
Generators	86	18	11	61,11%	-18,89%
Air Conditioners	276	61	63	103,28%	23,28%
Total capital works	590	144	129	89,58%	9,58%
Planning and Design Execution	59	5	-	0%	-80%
	37	12	2	16,67%	-63,33%
Total planned maintenance	96	17	2	11, 76 %	-68,24%
Total infrastructure projects	686	161	131	81,37%	1,37%

Mobile Community Service Centres were introduced to increase awareness on crime and to help improve police presence, to ensure accessibility, to enhance service delivery in high crime areas, to swiftly report incidents and to ensure that crime is investigated and that criminals are charged. The objective of this project will also enhance and strengthen the relationship between communities and the police. A total of 15 chassis cab trucks were procured, in 2018/2019. The bid for conversion of chassis cab trucks was advertised, on 13 March 2019. The bid was cancelled, on 24 February 2020 and no chassis cab trucks could be converted, in the 2019/2020 financial year. A new requirement was submitted, on 3 March 2020, for the establishment of a conversion contract.



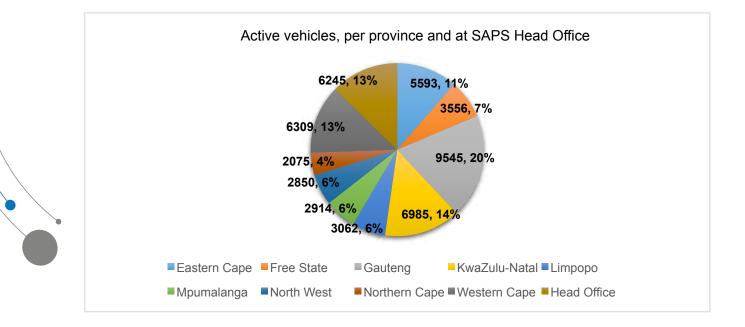
IMPROVEMENT OF REQUISITE RESOURCES TO SUSTAIN QUALITY SERVICE DELIVERY ON STRATEGIC PRIORITIES

The Department is continuously utilising National Treasury's Central Supplier Database for the sourcing of prospective suppliers, whenever a need arise, to procure goods or services on a price quotation basis. Bid committees, from cross-functional units are in place and meet, when required. Bid committee members are aware of their ethical obligations, as they are expected to sign a declaration of confidentiality and also declare any conflict of interest. Bid committee members, as well as Supply Chain Management practitioners are required to sign Codes of Conduct. Furthermore, Bid Adjudication Committee members are required to sign an oath of secrecy and to be vetted, together with senior officials and other personnel from the Supply Chain Management environment. The performance of suppliers and contractors are reviewed by endusers and reporting, to this effect, are submitted to Procurement and Contract Management. The Divisional Commissioner of Supply Chain Management appoints, on a rotational basis, members to oversee the bid opening processes. Responses, sealed in serialised tamper proof evidence bags and kept safe, are opened and registered, until such time that the appointed Bid Evaluation Committee Chairperson takes possession of the documents. This ensures the continuity of possession and restricted access to the documentation. A need was identified, to enhance compliance, monitoring and improving transparency and accountability with the management of contracts, in the Supply Chain Management environment. Subsequently, a Contract Management Strategy was developed and implemented as a National Instruction, during November 2019. The SAPS has reviewed the procurement pocket guide pertaining to the invitation and consideration of price quotations. The purpose of this guide is to spell out the procurement directives of the Department for the sourcing and approval of quotations for goods and services, as well as contract management. Furthermore, this guide will also mitigate irregular expenditure cases. It provides all stakeholders who are involved in the procurement process, with guidelines to ensure that all procurement transactions are carried out in a manner that is fair, equitable, transparent, competitive and costeffective, thereby promoting good governance. The Annual Procurement Forum, held during December 2019, was used to communicate and explain any new legislation, regulations and other important issues in the procurement environment. During the Forum, practitioners were again sensitised to manage irregular expenditure more effectively. All attendees were provided with a number of the pocket guides for distribution within their respective provinces and divisions.

The SAPS has 53 222 transport assets, including 49 134 vehicles, 34 aircrafts, 136 boats, 144 machinery (e.g. forklifts), 1 009 motorcycles and 2 765 trailers. The SAPS has an approved norm of an average of 4.51 personnel, per vehicle for effective policing in the country. The ratio, at the end of March 2020, was 3.81:1, based on 49 134 motor vehicles and 187 358 personnel.

Province		2018/2019			2019/2020		
	Number of active vehicles	Number of personnel	Personnel to vehicle ratio	Number of active vehicles	Number of personnel	Personnel to vehicle ratio	
Eastern Cape	5 596	18 652	3.33	5 593	18 197	3.25	
Free State	3 423	10 963	3.20	3 556	10 575	2.97	
Gauteng	9 550	32 749	3.43	9 545	31 967	3.35	
KwaZulu-Natal	7 244	23 844	3.29	6 985	23 322	3.34	
Limpopo	3 061	11 349	3.71	3 062	11 048	3.61	
Mpumalanga	2 737	9 913	3.62	2 914	9 673	3.32	
North West	2 855	9 055	3.17	2 850	8 857	3.11	
Northern Cape	2 101	7 344	3.50	2 075	7 142	3.44	
Western Cape	6 190	20 535	3.32	6 309	20 146	3.19	
Head Office	6 206	47 873	7.71	6 245	46 431	7.43	
Total	48 963	192 277	3.93	49 134	187 358	3.81	

Distribution of vehicles and personnel



Province	Vehicles	Aircrafts	Boats	Machinery	Motorcycles	Trailers	Total assets
Eastern Cape	5 593	0	6	4	118	292	6 013
Free State	3 556	0	15	5	106	305	3 987
Gauteng	9 545	0	9	11	126	222	9 913
KwaZulu-Natal	6 985	0	19	5	133	246	7 388
Limpopo	3 062	0	4	7	53	201	3 327
Mpumalanga	2 914	0	10	1	75	165	3 165
North West	2 850	0	7	3	56	218	3 134
Northern Cape	2 075	0	7	1	27	130	2 240
Western Cape	6 309	0	28	10	188	334	6 869
Head Office	6 245	34	31	97	127	652	7 186
Total	49 134	34	136	144	1 009	2 765	53 222

Transport asset distribution

Vehicles in the SAPS are procured, through the National Treasury Transversal Contract RT57. A total number of 4 662 vehicles, valued at R1 545 091 181.73, were ordered and 4 661 vehicles were delivered, of which 4 637 or 99,48% vehicles were paid for, in 2019/2020. The outstanding invoices will be paid, in the 2020/2021 financial year.

A total of 2 268 vehicles were auctioned, generating R81 152 814.60. A further R545 361.50 was generated from 575 vehicles, canopies and engines which were compacted.

Despite the delays in the late awarding of uniform manufacturing and supply contracts, the SAPS was able to issue uniforms to maintain the image of the SAPS, thereby, contributing to police visibility. Uniforms valued at R174 809 586.84, were issued to members, nationally, from three provisioning stores and six uniform shops situated, in the North West, the Eastern Cape, Limpopo, the Northern Cape, the Free State and Gauteng Provinces. It is standard for uniform to be ordered on the Provisioning Administration System and to be delivered to the accounting stations and thereafter, to be issued to the relevant personnel, if access to any of the uniform shops is not possible. Counter issues of clothing, at the respective uniform shops and a mobile issuing service to issue uniform, is also rendered. The SAPS has a road transport service, consisting of 23 trucks and 26 trailers that deliver uniforms and other goods, countrywide. A total of 415 755 km were covered, in 2019/2020.

Crime kits plays a key role in the investigation and detection of GBV and crime, in general. In 2019/2020, a total of 724 547 various crime kits were ordered through quotation and bidding processes and a total of 689 774 were delivered. A total amount of R137 205 101, 70 were used. A total of 34 800 crime kits, valued at R8 902 983.80, is yet to be delivered.

There are currently no contracts in place for the procurement of ammunition, pyrotechnics and BRVs. Ammunition is currently procured on a quotation basis. Bids were advertised, evaluated and are currently awaiting recommendation/approval from the Bid Adjudication Committee. A bid for BRV spare parts has been advertised and are currently been evaluated. There is no contract in place for the procurement of complete BRVs, as the SAPS is busy with a request for information for a new generation light weight BRV.

ENHANCING INFORMATION SYSTEMS/INFORMATION AND COMMUNICATION TECHNOLOGY, TO SUPPORT THE BUSINESS OBJECTIVES OF THE SAPS

Identified Information and Communication Technology Infrastructure deliverable

- » Existing radio high sites were successfully maintained, to ensure effective communication, in support of policing.
- » A total of 16 Radio High Sites were maintained, in the Eastern Cape.
- » A total of 35 Microwave links were installed and configured.
- » Maintenance of CCTV, in the FSL environment contributed to the safe custody of exhibits.
- » Existing WAN and LAN infrastructure were successfully maintained, to ensure effective and continued communication and systems availability for SAPS.
- » ICT Infrastructure and End-User Equipment (EUE) were fully commissioned at newly established police stations, namely; Kwa-Mhlushwa, in Mpumalanga and Pholile and Qhasa, in the Eastern Cape.
- » Enhancing the National IS/ICT Operation Centre by rolling-out the Smart IS/ICT Monitoring Solution for real time monitoring of the SAPS Network Services, Hosting Services, Application Systems and for service level monitoring solution and measuring the service levels, as provided by the respective SAPS IS/ICT Service providers.
- » SAPS bandwidth capacity (data line) for 276 sites were upgraded to improve data transmission.
- » Existing EUE were successfully maintained, to ensure SAPS business continuity.
- » EUE were operationalised.

Prioritised sites implemented with person management capabilities

» Implementation of PIVA at 338 sites of the 266 planned sites for the 2019/2020 financial year enabled identification, verification and arrest of wanted suspects. PIVA is upgraded to PVS, which include improved functionalities.

Prioritised IS solutions deliverables achieved

- » Development of functionalities, to enable the management and monitoring of the investigations/process related to cases of GBV.
- » SAPS systems were successfully maintained, to enable for example; forensic leads/hits management, generation of previous convictions for the purpose of opposing bail, to enable effective case management and to ensure SAPS business continuity.
- » The MySAPS application was launched, on 25 October 2019, in support of crime tip-off reporting.
- » Integration development of the Enhanced Firearms Register System (EFRS) and Police Financial Management System (POLFIN) for the verification of payment on the POLFIN System for every firearm application before it is further processed, was completed 09 March 2020.



- » An e-connectivity capability (eSubmission) interim solution that enables firearm dealers, manufacturers and gunsmiths to submit their stock, as required by the Firearms Control Act, 2000 was implemented, in August 2019.
- » Implementation of NPIS at 76 sites for a centralised digital photo capturing capability.

INCULCATE A CULTURE OF UNCOMPROMISING COMPLIANCE AND PERFORMANCE MANAGEMENT

The enabling national structure for the Inspectorate was approved by the National Commissioner, on 11 October 2018, which reverted Management Intervention back to the Inspectorate. The structure was only partially implemented with the appointment of the Divisional Commissioner, on 15 July 2019. The Inspectorate is responsible for the professional knowledge-based management of interventions, focusing on non-compliance and/or poor performance of the organisation towards achieving its constitutional objectives. In response to its functional mandate and operational strategy, the Inspectorate continued with the focus of Management Intervention to finalise the overall crimes methodology it employed. This required the execution of standards, in 2019/2020, which culminated in the handing-over certificates being handed over to the 270 policing sites that signalled the finalisation of the Inspectorate's involvement at the identified sites, as part of Management Interventions rolled over from Management Intervention), which included Management Intervention Projects relating to service terminations, SAPS Garages and the reduction of civil claims, were continued.

A Management Intervention Project was initiated, in 2016, due to the fact that service terminations were not finalised in the standard turnover time of 60 working days and therefore, has a financial impact on families of deceased members and members who exited the organisation. The aim of the intervention was to intervene in all processes from reporting a service termination to finalisation (exit documents submitted to pension funds), the finalisation (submission to the pension fund) of service terminations within 60 working days and the monitoring of pay outs by pension funds. Since 2016, various processes were put in place to achieve the desired result of an expedient process on terminating service within the organisation. During the 2019/2020 financial year, a total of 17 sites, throughout the country were inspected to determine compliance to the regulatory framework that underpins the management of service terminations.

A Management Intervention Project, was initiated in 2016, to evaluate the reasons for delays in vehicle repairs, services and maintenance, to implement proper corrective measures to resolve the challenges and to set sustainable standards to prevent the recurrence of similar practices. During 2019/2020, a total of 21 sites, throughout the country, were inspected to determine compliance to the regulatory framework that underpins the management of state garages.

A Management Intervention Project, was initiated in 2016, to address the root causes, establish ownership and accountability for the prevention of incidents, leading to civil claims. Although the project has achieved momentum in many areas, relating to policy, processes, procedures and instructions, more time and effort was required for results to be evident. During 2019/2020, a total of 22 thematic inspections were conducted at police stations, focusing on areas that could potentially result in civil claims. This was done primarily to determine compliance in high risk areas in the operational policing environment and to create an awareness regarding compliance to processes and procedures. The aim was to achieve proactivity towards reducing civil claims in areas, such as unlawful arrest and detention and state vehicle accidents, among others.

As part of a Gauteng Management proactive approach to improving on audit findings, the Inspectorate was tasked to inspect police stations, in the Gauteng Province, in order to ascertain the validity, reliability and correctness of information linked to performance indicators. These were assessed in line with Technical Indicator Descriptions for each applicable performance indicator detailing the process and controls that regulate it. A total of 30 sites were inspected and reported on.

Service Complaints address complaints of poor service delivery against the SAPS, which are received through various channels, such as the Presidential Hotline and the SAPS Call Centre for Service Complaints. The complaints received, ranged from police negligence, police misconduct, poor investigation, poor response, poor communication and complaints against SAPS management or member against member. At the end of the 2019/2020 financial year, an overall finalisation rate of 90,06% (10 496 from a total of 11 654) was achieved, of which 8 926 or 85,04% of complaints were finalised within 30 working days, exceeding the planned target of 70%.

The improved management of service complaints is underpinned by the establishment of the National and Provincial Service Complaint Forums.

AUDIT APPROACH, 2019/2020

The audit of performance information by the AGSA, for the 2019/2020 financial year, was initiated, during November 2019, focusing on performance information recorded, in the first two quarters of the financial year. The interim audit commenced according to plan and an interim audit management letter was issued, which the Department responded to.

On 15 March 2020, the President of South Africa declared a national state of disaster and announced a national lockdown, including measures, such as immediate travel restrictions. The introduction of the initial "hard" lockdown (Alert Level 5) and associated restrictions impacted negatively on the audit by the AGSA and most of the planned activities were suspended. With the easing of lockdown regulations, an opportunity unfolded to continue with the audit under strict circumstances.

The continuation of the audit amidst the COVID-19 pandemic required extraordinary measures, to ensure the safety of both SAPS and AGSA employees. Limited audit activities were initiated at the time COVID-19 infections were increasing, including an increase in the number of SAPS employees infected and affected. The audit of performance information was then limited to Programme 2 only.

The following measures were implemented, to mitigate the risks associated with exposure to COVID-19:

- » Entry and exit meetings were conducted virtually to limit interaction.
- » Central nodal points were established to facilitate the flow of information and documents required for audit purposes.
- » Supporting evidence were transported to central locations determined, in consultation with the AGSA.
- » Physical visits to audit locations were limited and where it was necessary, COVID-19 prevention protocols were strictly adhered to.

As a result of the aforementioned preventative measures, no incidents of infections were recorded.

Following the audit of the 2018/2019 performance information, the AGSA raised material findings, as a result of the SAPS's inability to provide detailed datasets relating to reported crime, detection rates, trial-ready rates and reaction time to complains. Due to the magnitude of the data required, alternative measures were explored by the SAPS and the AGSA. Regular meetings took place in this regard, including an assessment by the AGSA auditors specialising in information systems. As a result, the SAPS and the AGSA agreed on a revised methodology that essentially requires the submission of datasets after consideration of data schedules and sample selection by the AGSA.

DOWN MANAGEMENT OF CIVIL CLAIMS

The Compliance Policy: Policy 1 of 2020 for the SAPS, was approved by the National Commissioner. Amendments to the Policy is envisaged to align certain functions, which will form part of the implementation of the Policy. The draft implementation plan already assigns certain duties and will set the tone for ensuring proper implementation.

During the 2019/2020 financial year, a total of 14 845 new claims were registered, to the value of R2 033 295 750. A total of 49 040 claims to the value of R6 716 929 846 were still pending, as at 31 March 2020. These claims emanate from previous years, as well as the current year. A total of 38 045 claims were reduced (3 789 paid and 34 256 cancelled), during the 2019/2020 financial year. The significant increase in the "cancelled claims", is due to the project the organisation undertook to suspend dormant claims.

Office	Number of claims	Amount
Gauteng	17 313	R2 371 333 736
KwaZulu-Natal	12 504	R1 712 652 749
Eastern Cape	6 193	R848 245 239
Limpopo	4 1 18	R564 035 830
Mpumalanga	3 438	R470 897 325
North West	2 539	R347 762 742
Western Cape	1 288	R176 415 286
Free State	855	R117 107 973
Northern Cape	324	R44 377 758
Head Office	468	R64 101 207
Total	49 040	R6 716 929 845

The breakdown of civil claims pending at end of 31 March 2020, is as follows:

Civil claims are caused by the conduct of members. Operational environments are responsible in ensuring that incidents leading to civil claims are decreased. With regard to initiatives to curb the increase of civil claims, the civil claims project is being headed by the Inspectorate Division and each operational environment is responsible with regard to complying with all official directives, as claims are the result of non-compliance to these directives.

Other interventions to reduce civil claims, include the following:

- » The inclusion of a performance indicator on the reduction of civil claims in the annual operational plans of all provinces and operational divisions.
- » A monthly civil claims/litigation report to monitor and address trends.
- » The down management of incidents leading to civil claims, as a performance indicator, in the performance plans of managers.
- » Investigations into allegations of collusion and touting between members, attorneys of private firms and state attorneys.
- » Workshops conducted at police stations on search and seizures, arrests and detention, bail applications, the use of force, the Domestic Violence Act, 1998, statement taking and civil claims.
- » Conducting of legal risk inspections at police station level.
- » Creating awareness amongst members and officials on conduct that leads to unnecessary civil claims.
- » Distribution of informative material, in support of awareness campaigns.
- » Defending opportunistic litigation.
- » Availability of legal support, prior to operations.

From a management of litigation point of view, the following ongoing action steps have been taken to down manage pending civil claims (contingent liabilities):

- » The implementation of the civil claims litigation management plan.
- » The finalisation of dormant files, in terms of guidelines provided to all provinces.
- » The settlement of matters, which on merit are undefendable.
- » Case management, meaning that all pending litigation files must be monitored frequently, to ensure qualitative attention.
- » The management of data integrity, in respect of the capturing of all data on the Loss Control System.
- » An early warning plan and monthly reports relating to the Civil Claims Litigation Management Plan.
- » Performance ratings, with regard to the investigation of civil claims and decisions taken to determine whether or not a matter is defendable.
- » The monitoring of progress made with pending litigation files.
- » The implementation of shortened procedures.
- » Ensuring quality decision making, with respect to settlements, against the initial claim.
- » Engagements with the Offices of the State Attorney to resolve matters of common interest.

Legal and Policy Services are not responsible for consequence management, as discipline is a line function. When a letter of demand is received (within six months of the incident), the relevant provincial legal services informs the relevant police station, who must do an investigation and provide a report, with supporting documents to Legal Services. The station commander must

ascertain from the report whether disciplinary steps can be instituted. The Provincial Human Resource Management must also follow-up with the police station whether any disciplinary steps had to be instituted. Once a matter is finalised in court, which could be four to five years after the incident, a decision is made whether a member forfeits state cover, in terms of Treasury Regulations. Due to the fact that Treasury Regulations are so wide, members seldom forfeit state cover, as they have to act maliciously to forfeit state cover. If a member does forfeit state cover, the capital amount paid to a claimant is recovered from the member.

STATISTICAL PERFORMANCE INFORMATION

The SAPS has identified a set of performance information that provides general information about the organisation's performance, in respect of certain of the stated financial programmes, programme objectives and objective statements, in certain instances. The intention of performance information under this category has resulted from the performance information being a joint responsibility between departments and not the sole responsibility of the SAPS. In other instances, statistical performance information is important from a compliance-based perspective and should, therefore, be reported but which is not necessarily, directly associated with the objects of policing.

Objective statement	Performance Information	Estimated performance (2019/2020 to 2021/2022)	Actual performance, for 2019/2020
Transform and professionalise the Service	Extent of implementation of the Strategic Deliverable Schedule	Implementation of the Strategic Deliverable Schedule, focusing on evidence-based tracking of the completion of deliverables, supported by annual estimates of the extent of implementation	 The purpose of the Strategic Deliverable Schedule was to track the completion of the strategic commitments in the SAPS Strategic Plan 2014-2019 and the 2019/2020 APP. The Strategic Management Component completed an assessment of the implementation of the schedule, at the end of March 2020, which indicated the following: Total number of deliverables - 92. Finalised and approved - 41. Finalised and awaiting approval - 16. Draft - 31. Not yet initiated - 4.

Objective statement	Performance Information	Estimated performance (2019/2020 to 2021/2022)	Actual performance, for 2019/2020
Transform and professionalise the Service	Extent of implementation of the NDP, 2030 High-Level Action Plan	Implementation of the NDP, 2030 High-Level Action Plan, focusing on evidence- based tracking of the completion of deliverables, supported by annual estimates of the extent of implementation	A progress report on the extent of implementation of the NDP, 2030 High-Level Action Plan was compiled, at the end of the 1 st quarter, for submission to the PCoP. The evidence provided indicated that progress had been achieved, in respect of all of the deliverables highlighted in the Plan. The implementation of the NDP, 2030 High-Level Action Plan was, however, pre-empted by the review of the NDP, 2030 by the DPME, to inform a revised approach to the MTSF (2019- 2024), which culminated in the development of a detailed MTSF (2019-2024). The MTSF (2019-2024) subsequently guided the Department in the focused implementation of the NDP, 2030, providing the basis for the inclusion of specific interventions and performance measures in the Department's strategic plan and APPs.
	Extent of implementation of the Legislative Compliance Framework	Implementation of the Legislative Compliance Framework, focusing on evidence-based tracking of the completion of deliverables, supported by annual estimates of the extent of implementation	The Compliance Policy: Policy 1 of 2020 for the SAPS, was approved by the National Commissioner. Amendments to the Policy is envisaged to align certain functions. This will form part of the implementation of the Policy. The draft implementation plan already assigns certain duties and will set the tone for ensuring proper implementation.

•

• \

6

Objective statement	Performance Information	Estimated performance (2019/2020 to 2021/2022)	Actual performance, for 2019/2020
Transform and professionalise the Service	Number of internships undertaken	Increase, by 10% to 1 152, in 2019/2020	By the end of March 2020, a total number of 1 158 interns were placed within the SAPS.
	Percentage financial disclosures of specified categories of personnel submitted within prescribed timeframes	100% submission of financial disclosures as follows: Senior Management Service (SMS) members, by 30 April 2019	100% or 907 SMS members, by 30 April 2019.
		Middle Management Service (MMS) members, by 30 June 2019	2 221 or 96% MMS members, by 30 June 2019.
		Financial management and Supply Chain Management personnel, by 31 July 2019	10 602 or 95% financial management and supply chain management personnel, by 31 July 2019.
Establish an adequate human resource capability	Percentage decrease in murders of SAPS Act members on duty	Reduce over the medium- term	A total number of 35 SAPS Act members were murdered on duty, in 2019/2020, compared to 27, in 2018/2019, an increase of 29,63%. An analysis of incidents where members were killed on duty indicated that, most members were murdered when attending to complaints, during the apprehension and searching of suspects, as well as during crime prevention operations (stop-and-searches, etc.).
	Percentage of people with disabilities employed, in relation to the total workforce	Ensure human resource management practices support 2% of members with disability employed, in relation to the total workforce	1,64% (3 075 from a total of 187 358).

Objective statement	Performance Information	Estimated performance (2019/2020 to 2021/2022)	Actual performance, for 2019/2020
Establish an adequate human resource capability	Number of identified organisational structures evaluated	21 organisational structures, two national structures and 19 provincial structures (including two provincial offices, five districts and 12 high crime weight stations) evaluated	 Evaluations were conducted a the following environments: National structures Detective Service Academy Research FCS Units Murder and Robbery Taxi Violence Cold Case Investigation Unit Organised Crime Investigation Unit Commercial Crime Investigation Unit Executive Support within the Office of the Provincial Commissioner for all nine provinces Specialised units, within all nine provinces (Organised Crime Investigation Unit, Commercial Crime Investigation Unit, Commercial Crime Investigation Unit, Commercial Crime Investigation Unit, FCS, Murder and Robbery, Taxi Violence, Cold Case investigative capacity) Districts Five districts, in the Gauteng Province, including the Tshwane Metropolitan Municipality, Eurhuleni Metropolitan Municipality and the Johannesburg Metropolitar Municipality. High crime weight stations All 30 high crime weight
Establish an adequate human resource capability	Percentage of prioritised vacant funded posts filled, within the prescribed time frame, from the date of advertisement	90% of prioritised vacant funded posts filled, within 6 months, from the date of advertisement	92,95% (2 929 from a total of 3 151). A total of 296 posts were withdrawn and 49 posts were pending within the six months from the date of advertisement.

03

Objective statement	Performance Information	Estimated performance (2019/2020 to 2021/2022)	Actual performance, for 2019/2020
Sound financial management	Percentage of legitimate invoices paid within 30 days	99% paid, within 30 days	99,76% (1 435 080 from a total of 1 438 526). A total of 3 446 invoices were paid beyond the 30 days' target and payment for 124 invoices were still pending, at the end of March 2020.
Improvement of requisite resources to sustain quality service delivery on strategic priorities	Ratio of personnel to vehicles	Maintain a ratio of 4.51:1 personnel to vehicles	The ratio, at the end of March 2020, was 3.81:1, based on 49 134 motor vehicles and 187 358 personnel.
	Percentage of firearms to be distributed, in relation to the demand received from end-users	100% firearms to be distributed, in relation to the demand received	A total number of 1 500 Beretta PX4 Pistols were procured and received.
			A total number of 1 586 or 100% firearms were approved and distributed, in relation to the demand (1 247 Beretta PX4 pistols and 339 R5 assault rifles).
			A total number of 7 608 firearms were placed on the board of survey and disposed of, in the 2019/2020 financial year.
Enhancing IS/ICT, to support the business objectives of the SAPS	Percentage of IS/ICT governance deliverables achieved	Increase to 85,00%, in 2019/2020	IS/ICT Governance approved, implemented and improved within the SAPS:
			 The ICT implementation plan was approved, on 20 October 2019. The Technology Steering Committee was established, on 22 December 2019. The Technology Advisory Committee was adopted by the Board of Commissioners, on 26 February 2020. The Value Chain Management was adopted by the Board of Commissioners, on 26 February 2020.
Inculcate a culture of uncompromising compliance and performance management	Percentage of identified audit recommendations implemented	Ensure 100% implementation	Recommendations on audit findings issued by the AGSA, in 2018/2019 were, where feasible, incorporated into an Action Plan to address these findings.

OVERALL PERFORMANCE

The Administration Programme identified 34 targets, for the 2019/2020 financial year, compared to 30, in 2018/2019. A total number of 16 targets or 47,06% were achieved and 18 targets were not achieved, in 2019/2020.

STRATEGIES TO OVERCOME AREAS OF UNDERPERFORMANCE

The Administration Programme underperformed in the following areas, in 2019/2020:

- » Percentage of minimum workforce maintained against the approved establishment
- » Percentage of identified ICT Infrastructure deliverables achieved
- » Percentage of prioritised IS solutions deliverables achieved
- » Number of prioritised areas with approved fixed establishments
- » Percentage of operational personnel declared competent in the modules: Legal Principles and the Use of Firearms: Handgun
- » Planned police facility projects completed, as per the SAPS Infrastructure Development Programme in the following prioritised areas: Planned Maintenance
- » Planned police facility projects completed, as per the SAPS Infrastructure Development Programme in the following prioritised areas: Number of new mobile contact points procured
- » Percentage of BRVs distributed, in relation to the demand
- » Number of SAPS-owned firearms reported as stolen/lost
- » Number of identified digital radio communication infrastructure sites modernised and implemented (high sites)
- » Number of identified National Network Communication Infrastructure sites modernised and implemented (WAN and LAN)
- » Number of prioritised sites implemented with CCTV
- » Number of RPAS issued to prioritised areas
- » Number of prioritised sites implemented with case management capabilities (ICDMS)
- Number of prioritised sites implemented with modernised incident management capabilities (10111 Centres and Vehicle Monitoring Units)
- » Percentage of audits completed, in terms of the approved Internal Audit Plan
- » Percentage of planned forensic investigations finalised
- » Audit opinion on the SAPS's predetermined objectives by the AGSA

STRATEGIES THAT HAVE BEEN/WILL BE IMPLEMENTED TO ADDRESS THE UNDERPERFORMANCE

Percentage of minimum workforce maintained against the approved establishment

A total number of 3 000 active current serving reservists will be recruited, as permanent members, by 1 October 2020, subject to the audit of applications. A total of 500 former non-commissioned officers (constables, sergeants and warrant officers) will also be re-enlisted, by 1 October 2020 and additional PSA employees will be appointed. Posts will be re-advertised, based on the lifting of lockdown restrictions pertaining to the COVID-19 pandemic. An additional 300 posts will also be allocated for general workers, at police station level.

Percentage of identified ICT Infrastructure deliverables achieved

- » The procurement process for WAN equipment is in progress. The modernisation and implementation of WAN equipment will proceed, in 2020/2021.
- » The establishment of a SAPS procurement vehicle for LAN equipment.
- » The recommendation and awarding of the CCTV bid, to be concluded and proceed with installation.
- » The appointment of technical resources by SITA for the roll-out of Windows10 and the operationalisation of EUE will be expedited.
- » The modernisation of prioritised hosting capabilities to proceed, during 2020/2021.
- » Expedite the application for obtaining servitudes at identified radio high sites, caused by lease agreement issues between the Department of Public Works and Infrastructure, SAPS Facility Management and land owners.
- » The awarding of the bid for radio infrastructure at high sites by the SAPS.
- » The roll-out of smart IS/ICT monitoring solutions, related to hosting service monitoring and further application system/solution monitoring.

Percentage of prioritised IS solutions deliverables achieved

- » Expedite the appointment of resources to develop the IPM and an alternative resolution to the ICDMS Investigate Case projects by SITA.
- » The recommendation and awarding of the following bids to be expedited, during 2020/2021:
 - > AFIS
 - > Enterprise Risk Management System
 - > Field Terminal Devices
 - > Emergency Response System/Fleet Management Solution
 - > Radio Frequency Identification
 - > Labware Forensic Services
- » Reprioritise sites for the implementation of the E-TEL.
- » Strengthening of engagements through the governance structure for service delivery improvement.

Number of prioritised areas with approved fixed establishments

The work study investigations that are inclusive of the fixed establishments for FCS Units and Organised Crime were finalised, but not yet approved by the Accounting Officer. The work study investigation for Crime Intelligence was finalised, but additional tasks were requested by the Accounting Officer.

Percentage of operational personnel declared competent in the modules: Legal Principles and the Use of Firearms: Handgun

- » Firearm training was suspended, during 2019, due to the unavailability of training aids and was reactivated, in all nine provinces, in February 2020.
- » All training was suspended, due the Disaster Management Act, 2002 (Act No 57 of 2002): Regulations relating to COVID-19, during Lockdown Levels 4 and 5. A guideline for the reinstatement of training, including firearm training, are under development, following the introduction of Lockdown Level 3.

Planned police facility projects completed, as per the SAPS Infrastructure Development Programme in the following prioritised areas: Planned Maintenance

Planning and Design: The revision of the Terms of Reference for the appointment of consultants was initiated and is pending the legal opinion from the Legal Counsel.

Execution: The different stages of assessment by consultants will be reviewed to ascertain the classification, in order to avoid a delay during the preparation of tender documentation.

Planned police facility projects completed, as per the SAPS Infrastructure Development Programme in the following prioritised areas: Number of new mobile contact points procured

A new requirement was submitted, on 3 March 2020, for the establishment of a conversion contract.

Percentage of BRVs distributed, in relation to the demand

A bid for BRV spare parts has been advertised and are currently been evaluated. There is no contract in place for the procurement of complete BRVs, as the SAPS is busy with a request for information for a new generation light weight BRV.

Number of SAPS-owned firearms reported as stolen/lost

A letter was sent to the various provincial and divisional offices, to sensitise them on losses and preventative measures. Biannual inspections and certification of firearms are in place to prevent losses.

Number of identified digital radio communication infrastructure sites modernised and implemented (high sites)

» Expedite the application for obtaining servitudes at identified radio high sites, caused by

lease agreement issues, between the Department of Public Works and Infrastructure, SAPS Facility Management and land owners.

» The awarding of the bid for radio infrastructure at high sites.

Number of identified National Network Communication Infrastructure sites modernised and implemented (WAN and LAN)

- » The procurement process for WAN equipment is in progress. The modernisation and implementation of WAN equipment will proceed, in 2020/2021.
- » The establishment of a SAPS procurement vehicle for LAN equipment.

Number of prioritised sites implemented with CCTV

The recommendation and awarding of the CCTV bid, to be concluded and installation, to proceed.

Number of RPAS issued to prioritised areas

The awarding of the RPAS bid to be concluded, in 2020/2021 and procurement and implementation, to proceed.

Number of prioritised sites implemented with case management capabilities (ICDMS)

ICDMS Administer Case will be aligned to the network infrastructure upgrade at VSAT Sites.

Number of prioritised sites implemented with modernised incident management capabilities (10111 Centres and Vehicle Monitoring Units)

The awarding of the Fleet Management Solution and the Incident Management bid by SITA to be concluded and proceed with implementation.

Percentage of audits completed, in terms of the approved Internal Audit Plan

The Internal Audit Component was requested by management to address an irregular expenditure qualification, issued by the AGSA. As a result, resources were redirected and 22 audits that were planned for, in the 2019/2020 Internal Audit Plan, were replaced with 13 irregular expenditure audits. Furthermore, approval was granted by the SAPS Audit Committee to defer four audits, in terms of the approved Internal Audit Plan. The number of planned audits, in 2019/2020 was, therefore, 153. A total number of 13 audits will be finalised, as soon as restrictions pertaining to the COVID-19 pandemic are eased.

Percentage of planned forensic investigations finalised

Two forensic audits were not finalised, due to restrictions during the COVID-19 pandemic. The audits will be finalised, as soon as restrictions pertaining to the COVID-19 pandemic are eased.

CHANGES TO PLANNED TARGETS

There were no changes to planned targets, in 2019/2020.

LINKING PERFORMANCE WITH BUDGETS

SUBPROGRAMME EXPENDITURE

		2019/2020			2018/2019	
Subprogramme	Final appropriation	Actual expenditure	(Over)/ under expenditure	Final appropriation	Actual expenditure	(Over)/ under expenditure
	R'000	R'000	R'000	R'000	R'000	R'000
Ministry	53 061	53 061	-	50 193	50 193	-
Management	67 795	67 795	-	69 265	69 265	-
Corporate Services	19 887 642	19 658 635	229 007	18 472 564	18 349 957	122 607
Civilian Secretariat	143 051	143 051	-	131 219	131 219	-
Total	20 151 549	19 922 542	229 007	18 723 241	18 600 634	122 607



4.2 PROGRAMME 2: VISIBLE POLICING

PROGRAMME OVERVIEW

The purpose of the Visible Policing Programme is to enable police stations to institute and preserve safety and security; and to provide for specialised interventions and the policing of South Africa's borders. The programme objective is to discourage all crimes, by providing a proactive and responsive policing service that will reduce the levels of priority crimes.

The Visible Policing Programme comprises the following three subprogrammes:

Crime Prevention provides for basic crime prevention and visible policing services at police stations and community service centres.

Border Security provides for the policing of South Africa's borders.

Specialised Interventions provides for interventions in medium- to high-risk operations, including the air wing, the Special Task Force (STF) and crime combating units and the protection of valuable and dangerous cargo.

The Visible Policing and the Operational Response Services Divisions are the joint custodians of Programme 2: Visible Policing, as contained in the Strategic Plan and the APP of the SAPS. The Visible Policing Division is responsible for the outputs for the Crime Prevention Subprogramme and the Operational Response Services Division is responsible for the Border Security and Specialised Interventions Subprogrammes.

Tables 3, 4, 5 and 6 below, outline the actual performance for strategic performance indicators and annual performance indicators, against set targets for the subprogrammes under Programme 2.

STRATEGIC PERFORMANCE INDICATORS, PLANNED TARGETS AND ACTUAL ACHIEVEMENTS

SUBPROGRAMME: CRIME PREVENTION

Table 3: Actual performance against targets

Comment on deviation	Target not achieved. The increase in serious and violent crimes is due to social ills and other related factors, such as substance abuse (liquor and drugs).	There are an increase in new developments and a mushrooming of informal settlements. These developments are outgrowing police capacity to police all the areas.	Absence in local community safety plans, which are aligned to Independent Development Plans. Unemployment.
Deviation from planned target to actual achievement 2019/2020	-17 282		
Actual achievement 2019/2020	Reported serious crimes reduced, by 2,7%, from 1 681 328, in 2018/2019, to 1 635 896, in 2019/2020.		
Planned target 2019/2020	Reduce by 3,73%" to 1 618 614		
Actual achievement 2018/2019	Reported serious crimes increased, by 0,6%, from 1 6/0 574, in 2017/2018, to 1 681 328, in 2018/2019.		
Actual achievement 2017/2018	Reported serious crimes reduced, by 4,3%, from 1 745,355, in 2016/2017, to 1 670 574, in 2017/2018.		
Actual achievement 2016/2017	Reported serious crimes reduced, by 2,4% from 1 788 139, in 2015/2016, to 1 745 385, in 2016/2017.		
Performance indicator	Number of reported serious crimes		
Objective statement	Contribute to the reduction of serious crime ¹⁸		

Comment on deviation	Target achieved. Boetsap, Kubusiedrift and Mokopong Police Stations are exempted from having a CPF, as they have no community in the policing precinct, only seasonal workers. Qhasa Police Station, in the Eastern Cape and Moletlane Police Station, in the Limpopo Province do not have functional CPFs, as it are newly established police stations.
Deviation from planned target to actual achievement 2019/2020	0,57%
Actual achievement 2019/2020	99,57% (1 149 from a total of 1 154).
Planned target 2019/2020	99,00% of 1 149 police stations
Actual achievement 2018/2019	99,56% (1 144 from a total of 1 149) functional CPFs implemented at police stations, according to set guidelines.
Actual achievement 2017/2018	99,48% (1 140 from a total of 1 146 police stations) have functional CPFs, as per the set guidelines
Actual achievement 2016/2017	99,39% (1 137 from a total of 1 144 police stations) have functional CPFs, as per the set guidelines.
Performance indicator	Percentage of identified police stations that have functional Community Police Forums according to set guidelines
Objective statement	Strengthening the community- centred approach to policing

ANNUAL PERFORMANCE INDICATORS, PLANNED TARGETS AND ACTUAL ACHIEVEMENTS

SUBPROGRAMME: CRIME PREVENTION

Table 4: Actual performance against targets

Comment on deviation	Target not achieved. Most of these crimes are committed indoors between people who know each other, making it difficult to police. Liquor and substance abuse and environmental design play a key role in the commission of these crimes.
Deviation from planned target to actual achievement 2019/2020	-45 172
Actual achievement 2019/2020	Reported contact crimes increased, by 0,6%, from 618 472, in 2018/2019, to 622 206, in 2019/2020.
Planned target 2019/2020	Reduce by 6,7% to 577 034
Actual achievement 2018/2019	Reported contact crimes increased, by 2,6%, from 602 697, in 2017/2018, to 618 472, in 2018/2019.
Actual achievement 2017/2018	Reported contact crimes reduced, by 1,1%, from 609 413, in 2016/2017, to 602 697, in 2017/2018.
Actual achievement 2016/2017	New performance indicator, in 2017/2018.
Performance indicator	Number of reported contact crimes
Objective statement	Contribute to the reduction of serious crime

Comment on deviation	Target achieved. Continuous intelligence-led operations, such as Operations linked to the JCPS Economic Stimulus Package, Operation Safer Festive Season, Operation Thunder, in the Cape Flats, Operation Ganolimp/ GAUBULET (cash-in- transit heists) and the North West stabilisation operations. Force multipliers, such as reservists, K9 Units, Rapid Rail, Metropolitan Police Service, as well as other government departments joined resources during these operations.
Deviation from planned target to actual achievement 2019/2020	2 693
Actual achievement 2019/2020	Reported contact- related crimes reduced, by 4,3%, from 117 814, in 2018/2019, to 112 765, in 2019/2020.
Planned target 2019/2020	Reduce by 2% to 115 458
Actual achievement 2018/2019	Reported contact- related crimes increased, by 1,5%, from 116 086, in 2017/2018, to 117 814, in 2018/2019.
Actual achievement 2017/2018	Reported contact-related by 4,4%, from 121 424, in 2016/2017, to 116 086, in 2017/2018.
Actual achievement 2016/2017	New strategic performance indicator, in 2017/2018.
Performance indicator	Number of reported contact- related crimes
Objective statement	Contribute to the reduction of serious crime

Comment on deviation	Target achieved. Operations conducted at provincial, cluster and police station level by Intervention and Operational Teams. The utilisation of a coordinated and integrated multiclisciplinary against crime.	Target achieved. Continuous intelligence-led operations, such as Operations linked to the JCPS Economic Stimulus Package and Operation Safer Festive Season contributed to the decreased of other serious crimes.
Deviation from planned target to actual achievement 2019/2020	16 076	9 140
Actual achievement 2019/2020	Reported property- related crimes reduced, by 5,2%, from 498, 198, in 2018/2019, to 472 158, in 2019/2020.	Reported other serious crimes reduced, by 4,0%, from 446 844, in 2018/2019, to 428 767, in 2019/2020.
Planned target 2019/2020	Reduce by 2% to 488 234	Reduce by 2% to 437 907
Actual achievement 2018/2019	Reported property- related crimes reduced, by 2.5%, from 511 122, in 2017/2018, to 498 198, in 2018/2019.	Reported other serious crimes increased, by 1,4%, from 440 669, in 2017/2018, to 446 844, in 2018/2019.
Actual achievement 2017/2018	Reported property-related crimes reduced, by 6,0%, from 543 597, in 2016/2017, to 511 122, in 2017/2018.	Reported other serious crimes reduced, by 6,4%, from 470 951, in 2016/2017 to 440 669, in 2017/2018.
Actual achievement 2016/2017	New strategic performance indicator, in 2017/2018.	New strategic performance indicator, in 2017/2018.
Performance indicator	Number of property- related crimes	Number of reported other serious crimes
Objective statement	Contribute to the reduction of serious crime	

6

SOUTH AFRICAN POLICE SERVICE | ANNUAL REPORT 2019/2020

Comment on deviation	Target achieved. Intelligence-led operations. The allocation of resources to the identified 30 high crime weight stations. An integrated approach to policing, through the use of force multipliers, such as reservists, K9 Units, Rapid Rail, Metropolitan Police Service, as well as other government departments who joined resources during these operations. Cooperation between the SAPS and the community.
Deviation from planned target to actual achievement 2019/2020	24 809
Actual achievement 2019/2020	Reported serious crimes at the identified 30 high crime weight stations reduced, by 14,2% from 237 787 in 2018/2019 to 2019/2020.
Planned target 2019/2020	Reduce by 3,73% to 228 918
Actual achievement 2018/2019	Reported serious crimes at the identified 30 high crime weight stations reduced, by 2,11% from 242 921 in 2017/2018 to 237 787, in 2018/2019.
Actual achievement 2017/2018	New performance indicator, in 2019/2020.
Actual achievement 2016/2017	New strategic performance indicator, in 2019/2020.
Performance indicator	Number of reported serious crimes at the identified 30 high crime weight stations ²⁰
Objective statement	Contribute to the reduction of serious crime



(116

Comment on deviation	Target not achieved. Most of these crimes are committed indoors between people who know each other, making it difficult to police. Liquor and substance abuse and environmental design play a key role in the commission of these crimes.	Target not achieved. The non-circulation of firearms, due to the fact that the serial numbers have been filed off and the late circulation of firearms.
Deviation from planned target to actual achievement 2019/2020	-6 406	-1 200
Actual achievement 2019/2020	Reported contact crimes at the identified 30 high crime weight stations reduced, by 0,1%, from 94 131, in 2018/2019 to 94 230, in 2019/2020.	4 204
Planned target 2019/2020	Reduce by 6,7% to 87 824	Increase by 1,00% to 5 404 ²³
Actual achievement 2018/2019	Reported contact crimes at the identified 30 high crime weight stations increased, by 1,34% from 92 887 in 2017/2018 to 94 131, in 2018/2019.	7 141
Actual achievement 2017/2018	New performance indicator, in 2019/2020.	18 592
Actual achievement 2016/2017	New performance indicator, in 2019/2020.	17 260
Performance indicator	Number of reported contact crimes at the identified 30 high crime weight stations ²¹	Number of stolen/lost and illegal firearms recovered ²²
Objective statement	Contribute to the reduction of serious crime	

•

Comment on deviation	Target achieved. Continuous intelligence-led operations such as Operation Fiela, operations linked to the JCPS Economic Stimulus Package, Operation Safer Festive Season, Operation Emangusi, Operation Emangusi, Operation Emangusi, Operation Canolimp/ GAUBULET (cash-in- transit heists) and the North West stabilisation operations.	Target achieved. Intelligence driven operations and ongoing crime prevention actions, such as roadblocks, patrols, vehicle searches and stop- -and-searches, as well as the project to clear the Vehicle Safeguarding Services, in all Provinces.
Deviation from planned target to actual achievement 2019/2020	303	126
Actual achievement 2019/2020	459	36 674 vehicles were recovered, including 31 725 identified vehicles, 4 786 unidentified vehicles and 163 vehicles recovered during cross-border operations.
Planned target 2019/2020	10,00% to 156	Maintain the number of stolen/ robbed vehicles recovered at 36 548
Actual achievement 2018/2019	362	28 418 vehicles were recovered, including 22 442 identified vehicles, 5 773 unidentified vehicles and 203 vehicles recovered during cross- border operations.
Actual achievement 2017/2018	358	27 747 vehicles were recovered, including 22 093 identified, 5 499 unidentified vehicles and 1 55 vehicles recovered during cross- border operations.
Actual achievement 2016/2017	12	28 475 vehicles were recovered, including 23 311 identified and 5 164 unidentified vehicles.
Performance indicator	Number of identifiable stolen/lost SAPS firearms recovered ²⁴	Number of stolen/robbed vehicles recovered
Objective statement	Contribute to the reduction of serious crime	

	`	

Comment on deviation	Target achieved. The implementation of a National Detention Management Plan Implementation Implementation and the Mational Instruction, in relation to custody management to prevent escape incidents and other offences by detainees. Consequence management are incident.
Deviation from planned target to actual achievement 2019/2020	88
Actual achievement 2019/2020	A total of 680 persons escaped from police custody.
Planned target 2019/2020	to 769 by 2,00%
Actual achievement 2018/2019	A total of 656 persons escaped from police custody. The 656 represent 0,048% of the 1 360 319 persons arrested and charged, during 2018/2019.
Actual achievement 2017/2018	A total of 785 persons escaped from police custody. The 785 escapees represent 0,054% of the 1 467 217 persons arrested and charged, during 2017/2018.
Actual achievement 2016/2017	A total of 905 persons escaped from police custody. The 905 escapees represent 0,060% of the 1 510 940 persons arrested and charged, during 2016/2017.
Performance indicator	Number of escapees from police custody ²⁵
Objective statement	Contribute to the reduction of serious crime

Comment on deviation	Target not achieved. The slowness of the mainframe system. The system is unable to synchronise the scanned items with the application, e.g. photos, signature, etc. Delay in the finalisation of criminal record reports, due to system downtime.	Target achieved. Daily, weekly, monthly and quarterly monitoring.
Deviation from planned target to actual achievement 2019/2020	-9,42% points	00:13 seconds
Actual achievement 2019/2020	80.58% (81 976 finalised from a of total of 101 733 received).	17:24 minutes
Planned target 2019/2020	90,00% of new applications finalised within 90 working days	17:37 minutes
Actual achievement 2018/2019	70,31% (69 770 finalised from a of total of 99 236 received).	17:05 minutes
Actual achievement 2017/2018	78,41% (80 920 from a total of 103 205 finalised).	17:11 minutes
Actual achievement 2016/2017	79,82% (330 189 from a total of 413 643 finalised)² ² .	17:18 minutes
Performance indicator	Percentage of applications for new firearm licenses finalised within 90 working days	Average national police reaction time to Alpha Complaints
Objective statement	Enhance quality service delivery and responsiveness	

Y		

Comment on deviation	Target achieved. Daily, weekly, monthly and quarterly monitoring.	Target not achieved. Complex spatial design relating to the continuous mushrooming and increase of informal settlements across the country, characterised by environmental design factors, such as the lack of accessible streets, street lights, street names and house numbers, as well as poor road conditions/road infrastructure.	Target not achieved. Qhasa Police Station, in the Eastern Cape is a newly established police station and is not fully operational.
Deviation from planned target to actual achievement 2019/2020	00:15 seconds	-00:09 seconds	-0,09% points
Actual achievement 2019/2020	21:13 minutes	19:22 minutes	99,91% (1 153 from a total of 1 154) police stations compliant with 2 of the 3 set criteria.
Planned target 2019/2020	21:28 minutes	19:13 minutes	100% of 1 149 police stations compliant with 2 of the 3 set criteria ²⁷
Actual achievement 2018/2019	20:28 minutes	18:48 minutes	100% (All 1 149 police stations are rendering a victim-friendly service to victims of rape, sexual offences, domestic violence and abuse).
Actual achievement 2017/2018	20:42 minutes	18:47 minutes	100% (All 1 146 police stations are rendering a victim-friendly service to victims of rape, sexual offences, domestic violence and abuse).
Actual achievement 2016/2017	21:05 minutes	19:01 minutes	100% (All 1 144 police stations are rendering a victim- friendly service to victims of rape, sexual offences, domestic violence and abuse).
Performance indicator	Average national police reaction time to Bravo Complaints	Average national police reaction time to Charlie Complaints	Percentage of police stations rendering a victim-friendly service to victims of rape, sexual offences, domestic violence and abuse
Objective statement	Enhance quality service delivery and responsiveness		

121

Comment on deviation	Target achieved. A total number of two police stations, one each, in the Eastern Cape and the Western Cape Provinces, were incorrectly classified as rural or rural/ urban mixed police stations and could not implement the Rural Safety Strategy. A Rural Safety Coordinator could not be appointed at four police stations, in the Free State, due to a shortage of human capacity.
Deviation from planned target to actual achievement 2019/2020	2
Actual achievement 2019/2020	A total number of 877 from 883 identified police stations.
Planned target 2019/2020	865 from a total of 883 identified police stations
Actual achievement 2018/2019	A total number of 880 from 885 identified police stations.
Actual achievement 2017/2018	A total number of 827 from 888 identified police stations.
Actual achievement 2016/2017	A total number of 845 from 879 identified police stations.
Performance indicator	Number of rural and rural/ urban mixed police stations implementing the set criteria ²⁸ of the four pillars of the Rural Safety Strategy
Objective statement	Strengthening the community centred approach to policing



\ \			
•			
		•	

Comment on deviation	Target achieved. An imbizo regarding the crime situation, engagements by the Deputy Minister on school and campus safety and the roll- out of the Traditional Leadership Framework.	Target not achieved. The School Safety Programme was not implemented at 49 schools, in KwaZulu- Natal, as they were closed, from November 2019, due to public protests. One identified school, in Limpopo, namely; Letsiri Primary was closed.
Deviation from planned target to actual achievement 2019/2020	0	-50
Actual achievement 2019/2020	75 (23 national and 52 provincial).	1 250
Planned target 2019/2020	652° (20 at national level and 45 at provincial level)	1 300ª1
Actual achievement 2018/2019	98 (31 national and 67 provincial).	The School Safety Programme was implemented at 1 300 identified schools.
Actual achievement 2017/2018	88 (24 national and 64 provincial).	The School Safety Programme was implemented at 1 249 ³⁰ identified schools.
Actual achievement 2016/2017	83 (22 national and 61 provincial).	The School Safety Programme was implemented at 1 210 or 100% identified schools.
Performance indicator	Number of community outreach campaigns conducted	Number of schools identified to implement the School Safety Programme
Objective statement	Strengthening the community centred approach to policing	

strategic performance indicators, planned targets and actual achievements

SUBPROGRAMMES: BORDER SECURITY AND SPECIALISED INTERVENTIONS

Table 5: Actual performance against targets

viation																			
Comment on deviation		Target achieved.							larget achieved.										
Con		Targe							Targe										
Deviation from planned target to actual actual 2019/2020		1							1										
Actual achievement 2019/2020		Reacted to 100% crime- related hits	as a result of MCS/EMCS	screening of 2 304 wanted	persons and	2 204 stolen/	robbed	VEIIICIES.	100% (18 122,	including 7 441	containers and	4 041 cargo	profiled and	searched).					
Planned target 2019/2020	der Security	100%							100%										
Actual achievement 2018/2019	Subprogramme: Border Security	Reacted to 100% crime- related hits.	as a result of MCS/EMCS	screening of 2 780 wanted	persons and	2 895	circulated	vehicles.	100% (19 608	including 8 436	containers and	4 920 cargo).							
Actual achievement 2017/2018	Sub	Reacted to 100% crime- related hits.	as a result of MCS/EMCS	screening of 2 879 wanted	persons and	3 661	circulated	vehicles.	100% (21 425	including	7317	containers	and 3 521	cargo).					
Actual achievement 2016/2017		Reacted to 100% crime- related hits	as a result of MCS/EMCS	screening of 2 723 wanted	persons	and 3 411	circulated	vehicles.	100% (25 232,	including 8 787	containers and	8 635 cargo).							
Performance indicator		Percentage of crime-related hits reacted to	as a result of the Movement	Control System (MCS) and	Enhanced	Movement	Control System		Percentage of	profiled vehicles/	and cargo	consignment	searched for	illicit drugs,	robbed vehicles,	consignment,	smuggled persons	and counterfeit	goods/ contraband
Objective statement		Effective border security management																	

	•	

Comment on deviation		Target achieved.	Target achieved.	Target achieved.
Deviation from planned target to actual achievement 2019/2020			,	,
Actual achievement 2019/2020	SL	100% (12 244, including 8 608 peaceful and 3 636 unrest crowd management incidents polices/ stabilised).	100% (1 202, including 977 incidents responded to by NIU and 225 incidents responded to by STF).	100% protection was provided to 171 cargos with no security breaches.
Planned target 2019/2020	Subprogramme: Specialised Interventions	100%	100%	100% protection provided without security breaches
Actual achievement 2018/2019	amme: Speciali	100% (15 957, including 11 431 peaceful and 4 526 unrest crowd management incidents policed/ stabilised.	100% (2 094, including 1 920 incidents responded to by NIU and 174 incidents responded to by STF).	100% protection was provided to 199 cargos with no security breaches.
Actual achievement 2017/2018	Subprogr	100% (14 393, including 10 853 peaceful and 3 540 unrest crowd management incidents policed/ stabilised.	100% (2 629, including 2 407 incidents responded to by NIU and 222 incidents responded to by STF).	100% protection was provided to 206 cargos with no security breaches.
Actual achievement 2016/2017		100% (14 693, including 10 978 peaceful and 3 715 unrest crowd management incidents policed/ stabilised.	100% (2 420, including 2 204 incidents responded to by NIU and 216 incidents responded to by the STF).	100% protection was provided to 176 cargos with no security breaches.
Performance indicator		Percentage of crowd management incidents policed or stabilised	Percentage of medium to high-risk incidents responded to, in relation to requests received	Percentage of safe delivery of valuable and/ or dangerous government cargo, in relation to the number of cargo protection provided
Objective statement		Police or stabilise incidents of public disorder and crowd management	Police incidents of a security nature which require specialised intervention	Safeguarding of valuable and/or dangerous government cargo ³²

ANNUAL PERFORMANCE INDICATORS PLANNED TARGETS AND ACTUAL ACHIEVEMENTS

SUBPROGRAMMES: BORDER SECURITY AND SPECIALISED INTERVENTIONS

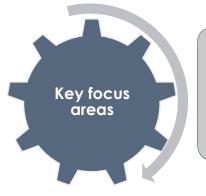
Table 6: Actual performance against targets

ation					ed			
Comment on deviation		robbed vehicles	Target achieved. Target achieved.		Percentage of profiled vehicles/containers and cargo consignment searched for illicit drugs, firearms, stolen/robbed vehicles, consignment, smuggled persons and counterfeit goods/contraband	Target achieved.	Target achieved.	Target achieved.
Deviation from planned target to actual achievement 2019/2020		o, as a result of MCS and ECMS screening on wanted persons/circulated stolen or robbed vehicles			tolen/robbed vehicles	1	1	1
Actual achievement 2019/2020		n wanted person	Reacted to 100% crime- related hits, as a result of MCS/EMCS screening of 2 304 wanted persons. Reacted to 100% crime- related hits, as a result of	MCS/EMCS screening of 2 204 stolen/ robbed vehicles.	drugs, firearms, st	100% (7 441)	100% (6 640)	100% (4 041)
Planned target 2019/2020	Subprogramme: Border Security	ECMS screening o	100%		searched for illicit	1 00%	100%	100%
Actual achievement 2018/2019	ubprogramme:	esult of MCS and F	Reacted to 100% crime- related hits, as a result of MCS/EMCS screening of 2 780 wanted persons. Reacted to 100% crime- related hits, as a result of	MCS/EMCS screening of 2 895 circulated stolen/ robbed vehicles.	'go consignment	100% (8 436)	100% (6 252)	100% (4 920)
Actual achievement 2017/2018	S		Reacted to 100% crime- related hits, as a result of MCS/EMCS ascreening of 2 879 wanted persons. Reacted to 100% crime- related hits, as a result of	MCS/EMCS screening of 3 661 circulated stolen/ robbed vehicles.	ontainers and cai ontraband	100% (10 587)	100% (7 317)	100% (3 521)
Actual achievement 2016/2017		Percentage of crime-related hits reacted	Reacted to 100% crime- related hits, as a result of MCS/EMCS ascreening of 2 723 wanted persons. Reacted to 100% crime- related hits, as a result of	MCS/EMCS screening of 3 411 circulated stolen/ robbed vehicles.	Percentage of profiled vehicles/container: persons and counterfeit goods/contraban	100% (8 787)	100% (7 810)	100% (8 635)
Performance indicator		Percentage of c	Reaction to hits (wanted persons) Reaction to hits (stolen or robbed vehicles)		Percentage of p persons and cou	Vehicles	Containers	Cargo
Objective statement		Effective	bolder security management					

Comment on deviation			Target achieved.	Target achieved.	Target achieved.	Target achieved.
Deviation from planned target to actual achievement 2019/2020		ing units:	1	1		
Actual achievement 2019/2020	tions	ved by the follow	100% (977) incidents responded to.	100% (225) incidents responded to.	100% (8 608) incidents policed.	100% (3 636) incidents stabilised.
Planned target 2019/2020	ialised Interven	n to requests recei	100%	100%	100%	100%
Actual achievement 2018/2019	Subprogramme: Specialised Interventions	ided to, in relatior	100% (1 920) incidents responded to.	100% (174) incidents responded to.	100% (11 431) incidents policed.	100% (4 526) incidents stabilised.
Actual achievement 2017/2018	Subpr	ik incidents respor	100% (2 407) incidents responded to.	100% (222) incidents responded to.	100% (10 853) incidents policed.	100% (3 540) incidents stabilised.
Actual achievement 2016/2017		Percentage of medium to high-risk incidents responded to, in relation to requests received by the following units:	100% (2 204) incidents stabilised.	100% (216) incidents stabilised.	100% (10 978) incidents stabilised.	100% (3 715) incidents stabilised.
Performance indicator		Percentage of n	National Intervention Units	Special Task Force	Percentage of peaceful crowd management incidents policed	Percentage of unrest crowd management incidents stabilised
Objective statement		Police	incidents of a security nature which require specialised	intervention	Police or stabilise incidents of public disorder and crowd management	

SERVICE DELIVERY ACHIEVEMENTS

VISIBLE POLICING



- Provides direction on the effective prevention and combating of crime, through the provisioning of a visible policing service.
- Provides a proactive and responsive policing service, striving towards the reduction of crime levels and to instil community confidence in the SAPS.
- Deals with the strategic, tactical and operational approach in policing, to address the incidence of crime, aimed to reduce and combat crime, improve the SAPS' response time, enhance community mobilisation and partnerships, encourage victim empowerment programmes, address the proliferation of firearms, address incidents of unlawful possession of and dealing in drugs, as well as the closure of markets for stolen goods.

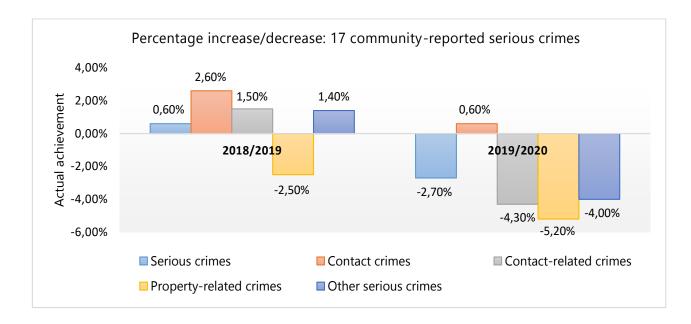
SUBPROGRAMME: CRIME PREVENTION

CONTRIBUTE TO THE REDUCTION OF SERIOUS CRIME

Continued efforts are made to address serious crime and the need for the protection of vulnerable sectors of society. The NDP, 2030 and the MTSF (2019-2024) prioritises the improvement of feelings of safety and security in communities, improved police visibility, the reduction of violent crime and violent crime against women and children.

In the June 2019 SONA, the President laid down the key priorities of Government, linked to the strategic direction of the country, as reflected in the NDP, 2030 and the MTSF (2019-2024). The President was clear in his expectation of the various clusters of Government and the departments that comprise these clusters. The requirement that was directed towards the JCPS Cluster and to the SAPS, in particular, is that violent crime must be halved, within a decade. This necessitated that the SAPS revise certain targets in its 2019/2020 APP, to appropriately respond to the SONA and the MTSF (2019-2024). The revised targets, in respect of crime performance indicators are reflected in an Addendum to the 2019/2020 APP. The President's call for a 50% reduction in violent crime in a decade, is directly associated with the need for improved feelings of safety in communities, which is an outcome that has been prioritised in the MTSF (2019-2024). Outputs, in this regard, focused on the reduction of levels of serious crime, including contact crime, targeting 30 identified high crime weight police station precincts with the highest reported incidence of serious and contact crime, which is reviewed annually, over the short and medium-term, as well as increasing recoveries of illegal firearms, illicit drugs and stolen and robbed vehicles, due to their association with violent crime. As directed by the SONA, specific emphasis was placed on increased patrols, targeting identified crime hotspots. Crime prevention and disruptive operations were also initiated, to ensure high visibility and crime deterrence, including Operation Fiela II, Safer Season and Operation Basadi.

Serious crimes include contact crimes, contact-related crimes, property-related crimes and other serious crimes (theft, shoplifting and fraud). The SAPS uses enhanced police visibility and targeted crime prevention operations to deter and detect prevailing threats, within a particular policing precinct, either at police station, cluster/district or provincial levels.



The number of reported serious crimes reduced, by 2,7%, from 1 681 328 reported serious crimes, in 2018/2019, to 1 635 896, in 2019/2020, against a set target of a 3,73% reduction. Contact crimes increased, by 0,6%, from 618 472 to 622 206, against a set target of a 6,7% reduction, contact-related crimes reduced, by 4,3%, from 117 814 to 112 765, property-related crimes reduced, by 5,2%, from 498 198 to 472 158 and other serious crimes reduced, by 4,00%, from 446 844 to 428 767. The set target for contact-related crimes, property-related crimes and other serious crimes was to reduce, by 2%.

Most contact crimes are committed indoors between people who know each other, thus making it difficult to prevent. Liquor and substance abuse and environmental design factors also play a key role in the commission of these crimes. A total number of 1 133 891 arrests were made for serious crimes, including 310 068 arrests for contact crimes, 43 141 for contact-related crimes, 183 636 for property-related crimes and 23 024 for other serious crimes. A total of 265 915 arrests were affected for crimes dependent on police action for detection.

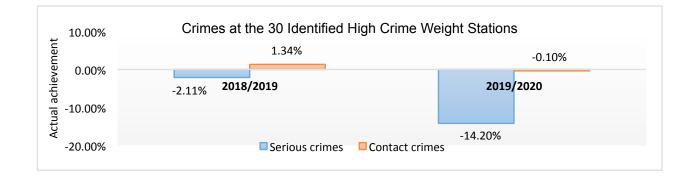
17 community-reported serious crimes, 2019/2020³³

Crime category	2018/2019	2019/2020	Case difference	% change
Contact	crimes (crimes	against the pe	rson)	
Murder	21 036	21 341	305	1,4%
Sexual offences	53 063	53 776	713	1,3%
Attempted murder	19 025	18 661	-364	-1,9%
Assault GBH	171 153	166 828	-4 325	-2,5%
Common assault	162 235	165 643	3 408	2,1%
Common robbery	51 846	51 879	33	0,1%
Robbery with aggravating circumstances	140 114	144 078	3 964	2,8%
Total	618 472	622 206	3 734	0,6%

Crime category	2018/2019	2019/2020	Case difference	% change		
	Total sexual	offences				
Rape	42 091	42 664	573	1,4%		
Sexual assault	7 557	7 833	276	3,7%		
Attempted sexual offences	2 1 4 6	2 088	-58	-2,7%		
Contact sexual offences	1 269	1 191	-78	-6,1%		
Total	53 063	53 776	713	1,3%		
Some sub	ocategories of a	aggravated rol	obery			
Carjacking	16 063	18 197	2 134	13,3%		
Robbery at residential premises	22 451	21 142	-1 309	-5,8%		
Robbery at non-residential premises	20 002	20 661	659	3,3%		
Bank robbery	4	0	-4	-100,0%		
Robbery of CIT	183	164	-19	-10,4%		
Truck hijacking	1 182	1 204	22	1,9%		
	Contact-relat	ed crimes				
Arson	4 159	3 852	-307	-7,4%		
Malicious damage to property	113 655	108 913	-4 742	-4,2%		
Total	117 814	112 765	-5 049	-4,3%		
	Property-relat	ed crimes				
Burglary at non-residential premises	71 251	69 729	-1 522	-2,1%		
Burglary at residential premises	221 058	206 104	-14 954	-6,8%		
Theft of motor vehicle and motorcycle	48 437	47 023	-1 414	-2,9%		
Theft out off or from motor vehicle	125 171	118 321	-6 850	-5,5%		
Stock theft	32 281	30 981	-1 300	-4,0%		
Total	498 198	472 158	-26 040	-5,2%		
Other serious crimes						
All theft not mentioned elsewhere	302 027	284 131	-17 896	-5,9%		
Commercial crime	84 646	84 752	106	0,1%		
Shoplifting	60 171	59 884	-287	-0,5%		
Total	446 844	428 767	-18 077	-4,0%		
Total 17 community-reported serious crimes	1 681 328	1 635 896	-45 432	-2,7%		

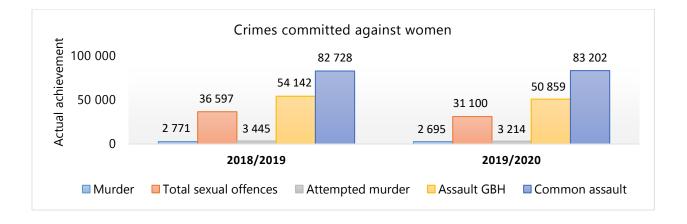
The SAPS has identified 30 police stations, in 2019/2020, in the Gauteng, the Western Cape, KwaZulu-Natal, Mpumalanga and the Free State Provinces, referred to as the "high crime weight stations", for focused attention over the short and medium-term, which will translate into the implementation of specific proactive and reactive interventions, on an annual basis. The intention is to monitor the application of these interventions, which relate to core policing functions, including the prevention and investigation of crime. The supposition underlying the identification of these stations is that, through the implementation of the aforementioned interventions, the reported incidence of the 17 community-reported serious crimes, will be sustainably reduced. The high crime weight stations are associated with, but very distinct in nature from, hotspot areas, which may emerge during the course of a year, depending on a range of factors that contribute to substantially elevated levels of socio-economic disruption and crime and dramatically reduced perceptions of safety and security. The addressing of these hotspots requires a unique policing methodology, which includes two fundamental approaches, namely; the stabilisation approach and the normalisation approach. The purpose of stabilisation is to mobilise specialised, mobile policing capabilities, such as Public Order Police, Tactical Response Teams (TRT) and National Intervention Units (NIU), to rapidly address the factors contributing to destabilisation, so as to restore the rule of law. Normalisation

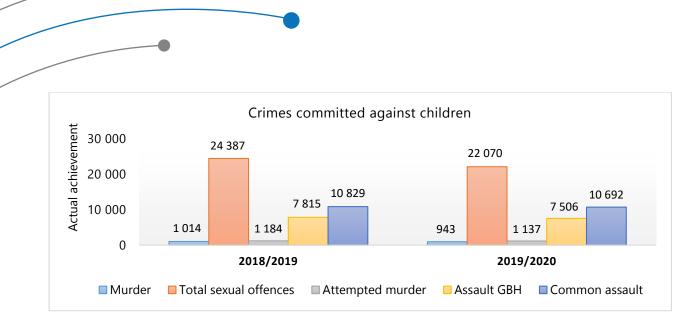
interventions are characterised by a community and stakeholder-centred approach to policing, to ensure a holistic, multifaceted response, which is sustainable, going forward. These operational approaches were informed by the SAPS Turnaround Vision, which identifies six critical focus areas, amongst others, stamping the authority of the state and community centred-policing.



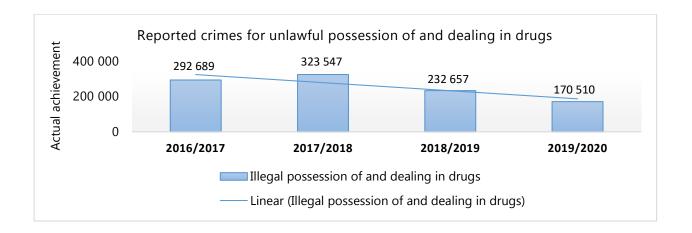
The following police stations were identified as the top 30 high crime weight stations: Gauteng (Johannesburg Central, Hillbrow, Dobsonville, Ivory Park, Kagiso, Honeydew, Temba, Alexandra, Pretoria Central, Moroka, Mamelodi East, Jeppe, Tembisa, Randfontein, Eldorado Park and Rietgat); Western Cape (Nyanga, Mitchells Plain, Khayelitsha, Delft, Kraaifontein, Mfuleni and Harare); KwaZulu-Natal (Umlazi, Inanda, Plessislaer, Durban Central and Empangeni); Mpumalanga (Witbank); and Free State (Park Road). The number of reported serious crime at the identified high crime weight stations reduced, by 14,20%, from 237 787, in 2018/2019, to 204 109, in 2019/2020, against a set target of 3,73%. Reported contact crimes at these police stations reduced, by 0,10%, from 94 131 to 94 230.

Crimes against women and children remains a concern, despite various initiatives by Government, the Department and other relevant stakeholders, to curb this scourge. Crimes against women indicated a 4,8% decrease, from 179 683, in 2018/2019 to 171 070, in 2019/2020. Murder charges decreased by 2,7%, sexual offences by 15,0%, attempted murder by 6,7% and assault GBH by 6,1%. However, assault common increased by 0,6%. A reduction of 6,4% was recorded for crimes against children, from 45 229, in 2018/2019 to 42 348, in 2019/2020. Murder charges decreased, by 7,0%, sexual offences, by 9,5%, attempted murder, by 4,0%, assault GBH, by 4,0% and common assault, by 1,3%.





Crimes for the unlawful possession and dealing in drugs decreased, by 26,71%, from 232 657, in 2018/2019 to 170 510, in 2019/2020. In terms of the confiscation of illicit drugs, a total of 159 234,402 kg cannabis, 920 659.75 Mandrax tablets, 638,288 kg Crystal Meth (Tik-Tik), 192,466 kg cocaine and 313,697 kg heroin was confiscated. Various targeted operations were conducted, with the support of Operational Command Centres (OCC) at hotspot police stations. However, the lack of intelligence and tip-offs from communities led to less drugs confiscated, compared to the previous financial year. A total number of 158 621 arrests were made for drug-related crime, including offences under the Drugs and Drug Trafficking Act, 1992 (Act No 40 of 1992) and the Medicines and related Substances Amendment Act, 1965 (Act No 101 of 1965).



Rapid Rail Police Units covers about 33 000 km rail lines, nationally. During 2019/2020, a total number of 15 416 crimes were reported in the rail environment, of which 10 660 were for the 17 community-reported serious crimes, 722 were crimes dependent on police action for detection and 4 034 were for less serious crimes. In terms of the 17 community-reported serious crimes, 2 044 were contact crimes, 469 contact-related crimes, 444 property-related crimes and 7 703 were other serious crimes. Overall, crimes reported in the rail environment reduced, by 8,21%, compared to 2018/2019. Contact crimes reduced, by 7,30%, contact-related crimes, by 23,24%, crimes dependent on police action for detection, by 49,37% and less serious crimes, by 33,05%. Property-related crimes increased, by 27,22% and other serious crimes, by 24,68%. The number of arrests reduced, by 37,64%, from 4 832, in 2018/2019 to 3 013, in 2019/2020.

l environmen
rail
the rail
.⊆
crime
Reported crime in 1

-

•

Province	Contact	Contact crimes	Cont	act-related crimes	Property-related crimes	-related nes	Other serious crimes	serious nes	Crimes dependent on police action for detection	nes lent on ction for ction	Less serious crimes	erious 1es	Total	a
	2018/ 2019	2019/ 2020	2018/ 2019	2019/ 2020	2018/ 2019	201 <i>9/</i> 2020	2018/ 2019	2019/ 2020	2018/ 2019	201 <i>9/</i> 2020	2018/ 2019	2019/ 2020	2018/ 2019	2019/ 2020
Gauteng North	332	249	73	131	53	58	850	1 1 1 9	281	173	987	614	2 576	2 344
Gauteng South	379	417	165	136	59	98	1 840	2 210	349	162	141	160	2 933	3 183
Limpopo	11	9	2	0	2	7	55	88	2	0	22	2	94	103
North West	10	15	8	6	4	7	132	318	5	e	16	12	175	364
Western Cape	1 196	1 098	182	20	110	94	1 519	1 444	443	289	977	388	4 427	3 383
Northern Cape	24	21	16	21	50	61	124	178	4	-	162	121	380	403
Eastern Cape	48	37	31	22	18	47	133	231	6	с	1 076	1011	1315	1 351
Free State	28	13	8	6	9	10	86	94	9	-	24	24	158	151
KwaZulu-Natal	149	167	92	41	29	33	816	1 190	321	89	2 594	1 677	4 001	3 197
Mpumalanga	28	21	34	30	18	29	623	831	9	-	26	25	735	937
Total	2 205	2 044	119	469	349	444	6 178	7 703	1 426	722	6 025	4 034	16 794	15 416
Increase/decrease	-7,30%	%0	-23,	-23,24%	27,22%	2%	24,68%	8%	-49,37%	17%	-33,05%	15%	-8,21%	1%

In support of the SAPS Strategic Plan, the Department implemented multidisciplinary crime fighting operations, such as Operation Fiela Reclaim II and JCPS Economic Stimulus Package and Stabilisation Operations, which is intended to assert the authority of the State, by stabilising identified high crime and hotspot areas. These operations were amalgamated to Operation Safer Season, 2019/2020, aimed at combating serious and violent crime, as well as Operation Safer Festive Season, aimed at ensuring that communities can enjoy a peaceful and safe festive season. High density clampdown policing is the cornerstone of these operations, comprising intelligence-led roadblocks, cordon-and-search operations, vehicle checkpoints, stop-and-search operations, as well as vehicle and foot patrols. These operations also involve confiscating typical crime generators, such as illegal firearms and ammunition, drugs, alcohol and stolen goods. Provinces redirected resources to areas where mostly required, especially at the high crime weight stations and other hotspot areas. Crime Prevention Units are also gradually introduced at police stations, enabling them to function to full capacity.

The policing of community protest actions in most areas around the country, CIT robberies, taxi violence, political killings and gang violence, impacted negatively on police stations, in the planning of crime prevention operations. As a result, priority committees were established at the National Joint Operational and Intelligence Structure (NATJOINTS), the operational arm of the JCPS Cluster, to assist provinces to stabilise these incidents, thereby enabling police stations to focus on day-to-day crime operations. The establishment of teams at all clusters has been initiated, to deal with high crime areas, the escorting of the South African Social Security Agency/South African Post Office pay-outs and the normalisation of crime in the area.

A total number of 32 769 roadblocks were conducted, countrywide, in 2019/2020, compared to 31 593, in 2018/2019. The significant increase in the number of roadblocks can be attributed to the adherence to directives, issued by the NATJOINTS, to all provinces. There was also a notable increase in the number of vehicle and premises searches, as well as shopping complex (malls and shopping centres) visits, indicating compliance to basic policing principles.

	Police actions	
Action	Number of actions 2018/2019	Number of actions 2019/2020
Roadblocks	31 593	32 769
Cordon-and-searches	4 595	2 783
Air support operations	209	141
Vehicle searches	5 714 246	6 289 939
Premises searches	951 675	1 069 160
Stop-and-searches	3 838 040	3 802 393
Person searches	18 186 486	1 512 045
Shopping complex visits	1 883 575	5 736 264
Spaza shop visits	4 201 016	4 519 733
ATM visits	5 517 841	5 736 246
Farm visits	1 047 217	1 088 033
Firearms checked	50 882	26 107
School visits (include patrols, attending to complaints, searches for drugs and weapons, attending meetings on school safety and other crime prevention initiatives)	2 143 543	2 287 184
Hostage and suicide incidents attended to	624	651

The circulation of reported stolen/lost and found illegal firearms plays a key role in the investigation and the detection of firearm-related crimes and ultimately, the efficient control of firearms, ensures an updated central firearm database, as required by the Firearms Control Act, 2000 (Act No 60 of 2000). In 2019/2020, a total number of 4 204 firearms owned by individuals, dealers and institutions were circulated as recovered, including 2 277 firearms recovered/found/confiscated and forfeited to the State. Firearms without serial numbers are issued with a Firearm Identification Number and are earmarked for destruction. The target of 5 404 was not achieved, due to the non-circulation of firearms without serial numbers and the late circulation of firearms. A national instruction was approved, aimed to streamline and standardise practices involved in the processing of stolen/lost and found firearms, as well as to provide guidance on the circulation of firearms.

The National Commissioner gazetted two firearm destructions, which took place, on 17 April 2019 and 5 November 2019, during which a total number of 53 202 firearms were destroyed, in terms of Section 136(1) of the Firearms Control Act, 2000.

Furthermore, the details of 8 007 firearms were circulated as stolen/lost, during the same period. A total number of 459 SAPS-owned firearms were also circulated as recovered and 673 firearms were circulated as stolen/lost. In terms of Section 9(2) of the Firearms Control Act, 2000, Parliament approved a firearm amnesty period, on 24 November 2019, for the period 1 December 2019 to 31 May 2020. The approval of the amnesty followed the Minister of Police's proposal, in terms of Section 139 of the Act. Subsequent to the approval by Parliament, the Ministry of Police declared an amnesty, in Government Gazette No 42852, dated 27 November 2019. An amendment of Notice 42911, dated 13 December 2019, was gazetted, to include a list of 46 police stations that were excluded from receiving amnesty firearms. A total of 14 099 firearms, 336 firearm components and 118 410 rounds of ammunition were surrendered, from 1 December 2019 to 31 March 2020. A total number of 18 999 arrests were made, in 2019/2020 for the illegal possession of firearms and ammunition.

From 1 April 2019 to 31 March 2020, a total number of 65 702 vehicles were reported stolen/robbed. In the same period, 36 674 vehicles were recovered, against a set target of 36 548, including 31 725 identified and 4 786 unidentified vehicles, as well as 163 vehicles recovered during cross-border operations. Most stolen/robbed vehicles were recovered, in the Gauteng (15 868), KwaZulu-Natal (6 491) and the Western Cape Provinces (6 013).

Liquor abuse is viewed as a contributor to violent, serious and contact crime in South Africa. Therefore, a concerted effort by the SAPS is necessary to enhance enforcement of compliance to national and provincial liquor legislation. To ensure that licensed liquor traders adhere to the provisions of the respective provincial and national liquor legislation, a total number of 668 196 compliance inspections were conducted at liquor retailer's and micro-manufactures and 6 060 compliance inspections were conducted at macro-manufactures and distributors of liquor, from 1 April 2019 to 31 March 2020. To address the reduction in contact-related crimes and the termination of illegal trade by unlicensed liquor outlets, a total number of 42 414 illegal liquor outlets were closed. This resulted in the confiscation of a total volume of 1 808 267 litres of liquor (30 375 litres home brew and 1 777 892 litres liquor). The SAPS planned targeted and conducted joint interdepartmental liquor compliance inspections in the Free State, Gauteng, the Eastern Cape, Limpopo, KwaZulu-Natal, Mpumalanga and the Northern Cape Provinces, in conjunction with the Department of Trade and Industry (DTI) (National Liquor Authority) and respective Provincial Liquor Boards/authorities, in order to enforce compliance to national and provincial liquor legislation. During the execution of compliance inspections, a total number of 693 liquor premises were inspected (214 national premises and 479 provincial premises), 21 compliance notices were issued



(non-compliance to the National Liquor Act, 2003 (Act No 59 of 2003), 61 (J534) fines were issued, valued at R75 100.00 and 28 illegal liquor outlets were closed with a total volume of 18 345.92 litres of liquor confiscated. Furthermore, joint interdepartmental liquor compliance operations were conducted, in the Sunnyside Police Precinct, to address the illegal sale/distribution of liquor by duty free liquor retailers. In order to address liquor abuse, as a contributor to contact crimes and serious and violent crimes, National Crime Combating Forum (NCCF) Instruction 2 of 2019 was issued, to address the policing of the legal and illegal liquor trade. All provinces were instructed to plan and execute joint liquor control operations, to ensure compliance by liquor traders with the provisions of national and provincial liquor legislation, focusing on licensed liquor premises and illegal liquor outlets in close proximity of schools, specifically. This focused operational approach ensured the termination of illegal liquor trade at 2 279 unlicensed liquor outlets, which were located in close proximity of schools. A good practice was identified, in the Northern Cape Province, to address liquor as a contributor of contact and contact-related crimes. The good practice was based on enhancing collaboration between the SAPS, the Northern Cape Provincial Liquor Board and licensed liquor traders/outlets in a police station area. The good practice was shared for roll-out and implementation by Designated Liquor Officers (DLOs) at police station level, in cooperation with the Provincial Liquor Boards/Authorities and identified liquor traders, in all provinces. An implementation toolkit was developed and distributed to all provinces to support the roll-out in an effort to enhance collaboration between the SAPS, Provincial Liguor Boards and licensed liguor traders. Broadly the good practice entailed the following:

- » Analysis of all contact crimes that were committed in close proximity of a licensed liquor premises.
- » Enhancing collaboration with the Provincial Liquor Board, to improve enforcement of compliance by licensed liquor traders/premises.
- » Engaging licensed liquor traders/premises to sign a pledge to comply to liquor legislation, specifically trading hours and serving liquor to minors and intoxicated persons.
- » Monitoring compliance to liquor legislation.
- » Establishing the impact of compliance, as a result of the enhanced collaboration.
- » Recognising compliance by licensed liquor traders/premises.

Procedural manuals were compiled for DLOs, in the Gauteng, KwaZulu-Natal and the Western Cape Provinces, in cooperation with the respective Provincial Liquor Authorities, aimed to enhance the knowledge and skills of DLOs, thereby, ensuring an evident and harmonised policing approach when implementing the provisions of the Gauteng Liquor Act, 2003 (Act No 2 of 2003), the KwaZulu-Natal Liquor Licensing Act, 2010 (Act No 6 of 2010) and the Western Cape Liquor Act, 2008 (Act No 4 of 2008).

A total number of 84 207 arrests were made for driving under the influence of alcohol and drugs.

Illegal gambling

A National Stakeholder Priority Committee was established to address illegal gambling activities, in South Africa and meet on a quarterly basis. The following was achieved by the Committee, in 2019/2020:

- An approved Response Plan (2019/2024), to address illegal gambling.
- An approved SOP, to address illegal gambling communicated to provinces for implementation.
- Four National Stakeholder Priority Committee meetings.
- Eight provincial information sharing sessions, focusing on measures to address illegal gambling activities.
- An operation was launched, in the Gauteng Province, focusing on the legal principles to close down internet cafes/ lounges fronting as illegal gambling premises.
- Issuing of NATJOINTS Instruction 24 of 2019, to direct the establishment of Provincial Stakeholder Priority Committees to address illegal gambling.
- Issuing of NCCF Instruction 1 of 2020, to address the implementation of measures to combat illegal gambling, in support of the operational pillars of the JCPS Cluster.

The main objectives of the Second-Hand Goods Act, 2009 (Act No 6 of 2009) are to regulate the business of dealing in second-hand goods and pawn brokering, to combat the illegal trade in stolen goods and to promote ethical standards in the second-hand goods environment that is accomplished, due to the effective administration of the registration of second-hand goods dealers and the conducting of compliance inspections at registered second-hand goods dealers premises, as well as accredited second-hand goods dealers' associations.

The number of registered second-hand goods dealers increased, since the implementation of the Second-Hand Goods Act, 2009. The total registered second-hand goods dealers varies, annually, due to the registration of new dealers and the closure of existing registered dealers. A total number of 23 473 registered second-hand goods dealers were recorded, on 31 March 2020, compared to 20 490, on 31 March 2019.

In order to advance the knowledge and skills of police officers in the second-hand goods environment, various internal messages relating to the Second-Hand Goods Act, 2009, as well as the Criminal Matters Amendment Act, 2015 (Act No 18 of 2015) were developed and circulated. In addition, provincial capacity building sessions were presented to 288 members, in eight provinces, in order to further enhance the knowledge and skills of members regarding the above mentioned legislation and to enhance the practical execution of the mentioned legislation.

In light of the fact that the second-hand goods environment is seen as a potential off-set market for stolen goods, e.g. cellular telephones, non-ferrous metals (copper cable) and essential infrastructure-related commodities, such as cellular telephone tower batteries, hotspots are identified and communicated to all provinces on a quarterly basis, in order to assist provinces with effective planning to combat these types of crimes.

A Compliance Inspection Toolkit was developed and implemented to guide Designated Second-Hand Goods Officers (DSOs) within the second-hand goods environment in the proper execution of their functions. The main purpose of the Toolkit is to establish a standardised approach and provide guidance when conducting compliance assessments at provincial and police station DSO Offices and inspections at registered second-hand goods dealers.

Eight compliance assessments were conducted at provincial second-hand goods offices, 29 assessments at identified police station second-hand goods offices and 372 compliance inspections at identified registered second-hand goods dealers and recyclers, in order to determine the level of compliance, in terms of the Second-Hand Goods Act, 2009. Furthermore, 137 165 compliance inspections were conducted at provincial and police station level, during day-to-day activities at registered second-hand goods dealers, resulting in 280 arrests, the registration of 68 case dockets, the issuing of 871 (J534) fines, the closure of 142 premises and the confiscation of 39 926 kg copper, 2 720 kg aluminium, 90 810 kg copper cable, 86 kg brass and 30 kg zinc.

In an effort to effectively regulate the business of dealing in second-hand goods, as well as to combat the trade in stolen goods, a threat assessment was conducted, in order to direct an intelligence-led approach in conducting operations and compliance inspections at non-compliant, problematic and unregistered second-hand goods dealers. Furthermore, crime prevention and disruptive operations, such as roadblocks and stop-and-searches were conducted, in order to curb the occurrence of non-ferrous metal theft, essential infrastructure-related offences, as well as cellular telephone theft in identified hotspots, as well as enforcing compliance, in terms of the Second-Hand Goods Act, 2009, with the primary focus on compliance inspections at scrap metal dealers, recyclers and communication equipment dealers, within identified hotspot station areas.

Forums/Committees

Biannual **National Second-Hand Goods Dealers' Forum** meetings are hosted comprising representatives from the SAPS, as well as the second-hand goods industry, to promote and establish ethical standards and to enhance cooperation and communication between the SAPS and the second-hand goods industry. A Second-Hand Goods Dealers' Forum Terms of Reference was jointly developed and ratified by all stakeholders, which aims to guide the functioning of Second-Hand Goods Dealers' Forums at national, provincial and police station level, to ensure a standardised approach and understanding of the roles and responsibilities of the respective stakeholders. The majority of police stations where second-hand goods dealers are registered, established Second-Hand Goods Dealers' Forums to address property-related crimes through mutual information sharing.

The scourge of non-ferrous metal and essential infrastructure-related crimes has raised concerns, nationally and internationally, as it impacts on sustainable economic security and growth and society at large, to name a few. This necessitated the establishment of a structure that will coordinate and vigorously address these crimes. The National Non-ferrous Metals Crime Combating Committee Forum (NFMCCC) is entrusted to focus and coordinate integrated intelligence driven crime combating operations for the prevention and combating of non-ferrous metal and essential infrastructure-related crimes. The NFMCCC is also responsible to raise awareness and drive communication initiatives to address these crimes. This approach strengthens key services, such as transport, energy, telecommunication, water and sanitation services, to ensure long-term sustainability. The NFMCCC is a national and provincial structure and supports the NDP, 2030 in that it strives towards a more efficient and competitive infrastructure to grow the economy and create employment opportunities to alleviate poverty and unemployment. The NFMCCC comprises, inter alia, representatives from government departments and organisations, such as the SAPS, the NPA, the Department of Justice and Constitutional Development (DOJ&CD), the South African Revenue Services (SARS), the International Trade Administration Commission, the National Intelligence Coordinating Committee (NICOC), state-owned entities (Transnet, Passenger Rail Agency of South Africa (PRASA), Eskom and Telkom), City Power, Metropolitan Police Departments, cellular telephone service providers and Business Against Crime South Africa (BACSA). A Turnaround Plan was compiled to improve the functioning of the NFMCCC and the implementation of its mandate, namely; to address and combat non-ferrous metals and essential infrastructure-related crimes in police station, rail and border environments, in partnership with all stakeholders within their respective mandates, in a coordinated, integrated and multidisciplinary manner.

In 2019/2020, a total number of 32 569 non-ferrous metal-related crimes were recorded, compared to 35 441, in 2018/2019, a decrease of 8,10%. During the same period, 8 011 essential infrastructure-related crimes, in terms of the Criminal Matters Amendment Act, 2015 were recorded, compared to 13 628, in 2018/2019, which represents a decrease of 41,22%. The decrease can be attributed to joint and intensified initiatives by all industry stakeholders represented at the NFMCCC.

The **Crime Intelligence Subcommittee**, which forms part of the NFMCCC Structure, was revived, as a result of the Turnaround Plan. The NICOC is responsible for the administration of the subcommittee, which comprises, inter alia, the DPCI, the Crime Intelligence, Detective Service and Visible Policing Divisions, including Firearms, Liquor and Second-Hand Goods Services (FLASH), the State Security Agency, SARS and Transnet.

The Legislative Subcommittee of the NFMCCC was also revived and functions under the auspices of the DOJ&CD. The Subcommittee oversee, coordinate and monitors legislative reforms that are required, in respect of metal theft and illicit mining. However, the relevant departments are still responsible for the consideration and promotion of the proposed legislative requirements, which falls within their respective areas of responsibility. The Legislative Subcommittee is responsible for the extension of powers of peace officers to law enforcement officers appointed by the municipalities, under Section 334 of the Criminal Procedure Act, 1977 (Act No 51 of 1977), which was Gazetted, on 19 October 2019.

A case docket analysis of cases registered, in terms of the Criminal Matters Amendment Act, 2015 was conducted by the SAPS Crime Registrar, in order to, *inter alia*, determine the spread and the consequences of theft of non-ferrous metals, determine the financial impact and method used for theft of non-ferrous metals and determine the offenders, as well as convictions.

A total of 680 persons escaped from police custody, during 2019/2020, against a set target of 769, compared to 656 persons, during 2018/2019, an increase of 24 more escapees than the previous year. The SAPS re-arrested 437 or 64,26% escapees, of which 178 or 26,18% escapees were arrested, within 24 hours after the incident. The most escapees escaped from Gauteng (152), KwaZulu-Natal (105), Limpopo (97) and the Western Cape (85) Provinces from the police station holding cells (212), Community Service Centres (83) and police station loading zones (79).

The total of 22 SAPS **10111 Command Centres** received 10 966 851 calls, in 2019/2020, compared to 23 233 385, in 2018/2019, a decrease of 52,80% in the number of calls received, compared to 2018/2019. Approximately 4 060 273 or 37,02% of the 10 966 851 calls were registered as police-related emergency calls, compared to 4 257 157 or 18,32%, in 2018/2019. There was a decrease of 63,60% in calls not related to the SAPS from 18 976 228, in 2018/2019 to 6 906 578, in 2019/2020. Calls not related to SAPS emergencies are classified as hoax, prank, nuisance and abusive, not-police-related emergency enquiries, e.g. fire and ambulance and general enquiries or matters relating to service information to the public. The large number of calls received that were not related to SAPS emergencies, places a heavy burden on personnel at command centres, to render an effective service, as every call received is considered an emergency, unless otherwise determined. Non-police-related emergency calls have an impact on the prioritisation of legitimate emergency calls and hampers service delivery.

Flying Squad Units are currently used as a force multiplier, in support of police stations and other units. The Flying Squad has been mandated to ensure an effective response to priority or serious and violent crimes in progress, which require immediate response and police assistance and less serious crimes/complaints, if no other response vehicle is available. There are currently 30 Flying Squad Units, countrywide. During 2019/2020, Flying Squad Units attended to 75710 complaints, secured 22 955 arrests, conducted 2 892 700 searches of vehicles and persons, conducted 107 211 patrols, 35 757 Vehicle Check Points (VCPs) and 2 960 roadblocks. These actions resulted in the recovery of 854 illegal firearms, 5 906 stolen/ robbed vehicles and drugs, valued at R21 533 439.00.

Hostage negotiators have been involved in hostage and related crisis incidents, such as hostage, barricade and kidnapping incidents, as well as dealing with suicidal or mentally disturbed persons, nationally and internationally. The SAPS currently has 264 active negotiators. During 2019/2020, hostage negotiators attended to 651 incidents, compared to 624, in 2018/2019. Approximately 49% of the incidents were related to hostage takings, while 31% were related to suicide. Hostage negotiators spent approximately 14 040 working hours on hostage negotiations, in 2019/2020, which is approximately 4 000 more hours than in the previous year (10 601). Exercises focusing on multi-role player cooperation and collaboration were conducted, in the Mpumalanga, Gauteng, KwaZulu-Natal and the Western Cape Provinces. Visits and inspections were also conducted, in all provinces, to ensure that this secondary function is effectively provided. The implementation of National Instruction 11 of 2015: Hostage and Related Crisis Negotiation in the SAPS, as well as management guidelines contributed to the rendering of an effective and equitable service in the field of hostage negotiations.

Water Policing and Diving Services are rendered as a secondary service and are mobilised where necessary. This service includes the recovery of the bodies of drowned victims, exhibits submerged in water, hazardous liquid or substance and ensures adherence to water safety regulations. Water Policing and Diving Services members also participate in policing operations relating to organised water sports or recreational events. The SAPS currently has 143 active divers and 88 vessel handlers. During the period under review, police divers conducted 1 458 dive-related operations, which is 217 more than the previous year. More than 14 593 hours were spent on these operations, during which 917 bodies of drowned victims were recovered. A number of 572 bodies were recovered from usually inaccessible locations and a further 2 253 persons were rescued. More than 10 219 hours were also spent on crime prevention.

Disaster Management is rendered as a secondary service and are mobilised where necessary. The SAPS was represented at four National Disaster Management Forum meetings and three meetings at the South African Maritime and Aeronautical Search-and-Rescue Organisation. The SAPS also participated in the Incident Management Organisation, established to attend to oil spill contingency planning and contributed to the SOPs related to this environment. Coordinators assisted in the deployment of SAPS members where support was required in major incidents, such as floods, veld fires and aircrafts in distress. All provinces were visited for inspection and all members assigned to the environment were trained in Disaster Risk Reduction. The Disaster Management Learning Programme was finalised. Evacuation exercises were attended to, in the Mpumalanga, Gauteng, KwaZulu-Natal and Western Cape Provinces. Members were also involved in the monitoring, planning and management of the COVID-19 pandemic, since January 2020 and will continue to provide services where required, until the pandemic is effectively dealt with.

The SAPS has dedicated **Accident Combating Units** and teams functioning within the various provinces. Members attached to these teams/units have been specifically trained to ensure that emergency responses are provided to serious and high profile road accidents, including on scene investigation and the recording and collection of evidence. Members assigned to these units/teams also conduct re-construction of road accidents, on request from investigating officers and courts and are highly skilled to conduct mechanical investigations of vehicles involved in these accidents, where there were, e.g. five or more fatalities in a single accident, spilling of dangerous material resulting in a fatality and where the Road Traffic Management Corporation has declared a road accident as a high profile accident. A total number of 9 873 fatal road accidents were attended to, in 2019/2020, compared to 12 740, in 2018/2019. The SAPS presented two Road Crime Crash: First Responder Train-the-Trainer Courses, during which 34 members were declared competent and coordinated two Road Crime Crash Investigation Courses, during which 20 members were declared competent. Provincial Accident Combating Coordinators are appointed to facilitate and coordinate responses to road accidents and participate in Road Incident Management Systems.

There are currently 20 Visible Policing Mounted Units, countrywide, with 255 active mounted riders and 218 active police horses. Mounted units are utilised for high visibility crime prevention patrols in identified areas, including in rural areas, in support of the Rural Safety Strategy, during national elections, at taxi ranks, during crime combating and crime prevention operations, at organised roadblocks, during search-and-rescue operations, to locate lost and drowned persons, assisting with stock theft crime prevention and recovery operations, as well as deployments at major events, to manage crowds. Mounted units also conduct high visibility patrols during peak holiday seasons at beaches, recreational areas and at dams. Wakkerstroom Mounted Unit, in the Mpumalanga Province is in a process of being capacitated. The horses from this Unit were transferred to the Middelburg Mounted Unit, in the same Province and the premises and facilities are utilised during crime combating operations, by the Middelburg Mounted Unit. Barkley East Mounted Unit, in the Eastern Cape Province has been capacitated with mounted riders, horses, equipment and vehicles and is fully functional. A national work study investigation will be conducted for the establishment of additional mounted units in rural environments and the capacitation of units that are already functional in rural areas. The Mounted Service was involved in the procession during the SONA, in February and June 2019 and the annual State of the Province Address, in all nine provinces. Furthermore, the Mounted Service took part in the Presidential Inauguration, from 20 to 26 May 2019. Patrols were done at the outer parameters and other riders assisted with access control, at the Loftus Versfeld Stadium, in the Gauteng Province. Approximately 114 312 horse hours were spent on horseback. Mounted units participated in a total number of 77 987 searches, recovered 40 vehicles, 24 firearms, as well as 645 units of livestock. The Mounted Service is currently participating in research of a new light weight BRV, which will also be suitable for mounted riders. The concept policy document for Community Mounted Patrollers, has been developed and submitted for a legal comment/opinion pertaining to the implementation of the policy in practise. The Eastern Cape Province interacts with the identified environments, to establish relationships with the community and traditional leaders. The Mpumalanga Province commenced with a similar initiative, with the Ka-Hhoyi Mounted Community Patrollers initiative, which must be established in the Province. The launch is planned, for July 2020. The Mounted Services is currently part of the National Priority Committee for Rural Safety and will also assist with the establishment and capacitation of mounted units, in identified rural environments, which commenced with the approval of a feasibility study. National Instruction 1 of 2019: Mounted Service was approved and implemented at all mounted units, from 1 April 2019.

14(

The SAPS has 107 K9 Units, nationally, including 91 Visible Policing K9 Units, 10 Protection and Security Services K9 Units, three Presidential Protection Service K9 Units and three Operational Response Services K9 Units. The SAPS K9 Service deployed active K9 handlers and dogs from 11 K9 disciplines (patrol, narcotic, tracker, explosives, search-and-rescue, biological human body fluid, fire investigation, protected species, carcass and hide, currency and sheepdogs). During the period under review, the K9 Service conducted compliance inspections at all 107 K9 Units and the operational standards of 223 K9 handlers and their dogs were assessed. Furthermore, various operational procedures were reviewed and approved for implementation. An additional eight K9 assessors and five K9 moderators were developed, assessed and appointed to maintain national operational standards of K9 handlers and dogs. From 1 April 2019 to 31 March 2020, the K9 Units conducted 659 420 searches, confiscated 2 992 stolen/robbed vehicles and 1 682 illegal firearms, attended to 85 250 complaints and made 40 929 arrests. K9 Units were deployed on a monthly rotational basis in various crime combating operations, such as the Emangusi Presidential Operation, in the KwaZulu-Natal Province, Operation Lockdown, in the Western Cape Province, as well as during identified railway operations during the festive season. The K9 Service is actively involved with deployments at identified ports of entry and is currently deployed, at Emanguzi, in the KwaZulu-Natal Province, as part of a presidential initiative. Resulting from these deployments, 39 stolen vehicles and 19 firearms were recovered and 261 arrests were made for serious and less serious crime incidents. During the safer festive period, the K9 Service was deployed at ports of entry, in the North West and the Free State Provinces. The K9 Units also assisted in various crime prevention operations, high visibility patrols, provided support at organised roadblocks, attended major events, policed national and local elections and swept event centres before high profile delegates attended conferences, meetings and events. Furthermore, they were actively involved with various search-and-rescue operations, including cross-border operations, to assist neighbouring countries, Zimbabwe and Malawi, during the devastating floods caused by tropical cyclones to find and indicate drowned persons. The deployment, in Malawi consisted of an advanced reconnaissance operation, to assess the viability to deploy K9 handlers with search-and-rescue dogs. The implementation of a Turnaround Plan was also approved, to address the shortage of trained dogs for trained K9 handlers without dogs and candidate K9 handlers still to be trained. A National SOP for National Deployment of K9 Handlers and Dogs at Ports of Entry and Crime Combating Operations was revised, in 2019/2020.

The **SAPS Veterinary Services** aims to provide a professional and compassionate animal welfare service, in accordance which relevant legislative framework, as prescribed by the Animal Protection Act, 1962 (Act No 71 of 1962), the Animal Diseases Act, 1984 (Act No 35 of 1984), the Medicines and Related Substance Control Act, 1965 (Act No 101 of 1965) and the Veterinary and Para-Veterinary Professions Act, 1982 (Act No 19 of 1982). To alleviate the challenge on the recruitment of veterinarians and its impact on service delivery, the Department of Agriculture Forestry and Fisheries assigned three compulsory community service veterinarians to serve within the SAPS, for period January to December 2019. During September 2019, an outbreak of Parvo Virus Infection erupted, at the K9 Academy Roodeplaat breeding units, which resulted in a catastrophic loss of vulnerable puppies. The SAPS Veterinary Services, with the assistance and support of the community service veterinarians, the National Society for the Prevention of Cruelty to Animals (NSPCA) and the Tshwane Society for the Prevention of Cruelty to Animals, managed to provide supportive treatment to sick puppies, humane euthanasia of medically compromised puppies and the vaccination of healthy puppies and placed a strict quarantine protocol at the breeding units. The Tshwane NSPCA conducted follow-up inspections to ensure compliance, as prescribed by the Animal Protection Act, 1962 and the Animal Diseases Act, 1984 and were satisfied with the significant drop in morbidity and mortality rates, as well as the effectiveness of interventions implemented to prevent future serious outbreaks.

Animal welfare interventions, during 2019/2020								
Primary health care								
Veterinary inspections at K9 Units	81							
Veterinary inspections at mounted units	15							
Deworming (dogs and horses)	4 190							
Vaccinations (dogs and horses)	3 146							
Horses shod	2 522							
Secondary health care								
Medical consultations (dogs and horses)	3 480							
Surgical consultations (dogs and horses)	245							

	Secondary health care					
Medical consultations (dogs and horses	3 480					
Surgical consultations (dogs and horses	;)	245				
Dentals (dogs and horses)	Dentals (dogs and horses)					
	Tertiary health care (referrals)					
Practice name	Specialisation	Number of animal patients				
University of Pretoria: Onderstepoort	Orthopaedic surgery	5				
Veterinary Academic Hospital	Abdominal surgery	19				
	Dentistry	1				
	Medicine	24				
	Skin specialist	4				
	Eye specialist	4				
Total referrals		57				

Combined assurance compliance visits were conducted at 30 police stations, in all provinces, to monitor compliance within the Visible Policing environment.

STRENGTHEN THE COMMUNITY-CENTRED APPROACH TO POLICING

Despite the gains that have been made towards the overall reduction in levels of serious crime over the medium-term, public trust and confidence in the SAPS are not at the desired levels, which necessitates a concerted effort by the SAPS to involve the public and relevant stakeholders in the prevention, combating and investigation of crime. The implementation of community policing concepts, such as CPFs and sector crime forums, continues to serve as platforms of engagement between the SAPS and the community, in an effort to encourage a shared responsibility, in matters relating to the prevention of crime and community safety.

The implementation of the Community Policing Strategy and the Community-in-Blue Concept will further enhance community-police partnerships in the fight against crime, through a multidisciplinary collaboration, focusing on public education, building community-resilience to crime and thereby enabling the SAPS to promote cooperation between the Service and the community, to improve and fulfil the service delivery needs of the community and to strengthen partnerships to prevent crime or reduce the fear of crime, by jointly identifying the root causes of crime. During 2019/2020, the SAPS implemented 99,57% or 1 149, from a total of 1 154 functional CPFs, at police stations, against a target of 99%. Boetsap, Kubusiedrift and Mokopong Police Stations are exempted from having a CPF, as they have no community in the policing precinct, only seasonal workers. Qhasa, in the Eastern Cape and Moletlane, in the Limpopo Province, do not have functional CPFs, as they are newly established police stations. The SAPS intensified participative policing, in 2019/2020, by establishing the National Community Police Consultative Forum, where all Provincial Community Policing Forum Chairpersons engage on strategic matters. An action plan was developed, to empower CPFs across the country and development programmes were accredited, in collaboration with the University of the Witwatersrand Business School. The recruitment of community members, as part of the Community in Blue Concept, was also intensified. There are currently approximately 15 702 community patrollers across the country. A total of 852 of the 875 identified police stations implemented sector policing, at the end of March 2020, aimed to bring policing closer to the communities and to improve response times and 877 of the 883 identified rural and rural/urban mixed police stations implemented the set criteria of the four pillars of the Rural Safety Strategy. Two police stations were incorrectly classified as rural or rural/urban mixed police stations and Rural Safety Coordinators could not be appointed at four police stations, in the Free State Province, due to a shortage of human capacity. As a result, these police stations could not implement the Strategy. The Rural Safety Strategy, 2011 has been reviewed, in 2019/2020 and was launched by the Minister of Police, in Makhado, on 11 October 2019. The reviewed strategy aims to address rural safety as an integrated day-to-day policing approach, by creating a safe and secure rural environment, in support of ensuring a better life for all.

In furthering the SAPS' stated intention of ingraining a community-centred approach to policing, specific attention is paid to the establishment and maintenance of sustainable partnerships with key local, national (including the public and private sectors) and international stakeholders. These partnerships, include international policing organisations, such as the INTERPOL and the SARPCCO, seeking to harness innovative solutions to common challenges impacting on safety, security and economic prosperity, by focusing efforts to align and integrate the application of resources, in addressing crime-related issues that constrain or undermine socio-economic development in the country.

To address violent crimes, Government committed to increase visibility at identified tourist attraction sites and establish a reserve police capacity and to focus on the policing of tourist attraction sites. Multidisciplinary measures are implemented to address tourist safety. To this end, the SAPS and the Department of Tourism (DoT) entered into a partnership, focusing on the prevention, combating and investigation of crimes that impact on the tourism industry and the safety and security of tourists. A National Tourism Safety Forum was established. The Forum is a subcommittee of the NATJOINTS, responsible for the coordination and integration of the Tourism Safety Programme and the implementation of a multidisciplinary Integrated Tourist Strategy that will include the establishment of a tourism reserve police capability. The Forum will be cascaded to provincial, cluster/district and police station levels. A Memorandum of Understanding was signed, in December 2019, between the SAPS and the DoT.

The ultimate aim of community outreach campaigns is to achieve long-term lasting behavioural changes regarding crime and crime-related matters. Awareness raising, addresses the knowledge of individuals and aims to ensure that communities understand the impact of crime and take action to respond to crime. The main purpose is to inform the community about a current problem by highlighting and drawing attention to it, in such a way, that the information and education provided can solicit action to make changes. In 2019/2020, the SAPS conducted 75 community outreach campaigns, including 23 at national level, during which matters of national importance were addressed, which involved the Minister and/or the Deputy Minister of Police and the National Commissioner or a senior officer duly nominated to represent him/her and 52 at provincial level, initiated by a Provincial Commissioner, Corporate Communication and Liaison or Visible Policing, which involves the Member of the Executive Council of Community Safety and/or the Provincial Commissioner or a senior officer duly nominated to represent him/her. National community outreach campaigns consist of the official opening of police stations, the launch of projects, community mobilisation/engagement, ministerial outreach programmes or visits, dialogues, izimbiso and crime summits.

School safety is often an obstacle to learning. Crime, violence and abuse affect all aspects of our communities and schools are not always free from fear, intimidation and victimisation. The School Safety Programme was implemented at 1 250 identified schools, in partnership with the Department of Basic Education to prevent, manage and respond to incidents of crime and violence in schools. Schools are encouraged to establish and maintain a Safe School Committee. The KwaZulu-Natal Province has identified a total number of 322 schools for the implementation of the Programme. However, the Programme was not implemented at 49 of these schools, as they were closed, from November 2019, due to public protests. One identified school, in Limpopo, namely; Letsiri Primary School closed. CFPs can also play a vital and pivotal role in school safety, as these structures are an ideal platform to address crime and violence in the community. Representation of the school on the CPF should be encouraged, as information regarding, for example, drug suppliers and pedlars within the community can be shared at the CPF. Active participation will also assist in finding cohesive solutions to the crime challenges faced by schools within communities.

Traditional Leadership in Policing Framework

The purpose of the Framework is to enhance the role of traditional leaders and other relevant structures in the fight against crime through:

- maximising the participation and mobilisation of traditional leadership in crime prevention;
- improving the moral fibre of society through public education and awareness campaigns;
- intensify community education and awareness on crime and matters, which relates to safety and security;
- implementing integrated and focused crime prevention programmes or projects in a coordinated manner, which draws on the resources of all government agencies, including civil society;
- developing a set of national and local programmes, which serves to kick-start and focus the efforts of various
 government departments in delivering quality service and addressing root causes or contributing factors to crime;
 and
- promoting community participation in crime prevention activities.

The Framework was approved and is being rolled-out in all Provinces.

Eyes and Ears Project

The Eyes and Ears Project is a joint crime fighting initiative between the SAPS, BACSA and the PSIRA. The purpose of the initiative is to enhance the situational awareness and appropriate response by the SAPS, through collaboration with the PSIRA to be additional eyes and ears of the SAPS. The PSIRA has a large geographical deployment footprint, which can be used by the SAPS as an information resource in the fight against crime. The objectives of the Ears and Eyes Project are to:

- implement the Project operationally, in all provinces, through the Provincial OCCs or any other identified suitable centres, based on operational requirements;
- develop a model for improved situational information sharing between the SAPS and the PSIRA; and
- enhance operational response to crime hotspot areas and TRIO crimes, with specific emphasis on crimes which are heavily dependent on situational information and a shared concern for both the SAPS and the PSIRA.

The SAPS has adopted an innovative approach, using stakeholders as force multipliers, in support of the policing capability at local level. The SAPS will, therefore, intensify the roll-out of the Community In Blue and the Traditional Policing Concepts and through direct engagement with various stakeholders in all sectors, at all levels, facilitate the implementation of the Safer Cities Framework in identified cities. The reservist system provides for the active involvement of the community in policing, to support a community-oriented policing approach. A reservist is a member from the community who volunteers his or her time and services, or expertise, without any expectation of remuneration to create a safe and secure environment where he or she resides, as part of the formal approved SAPS structures. An audit on reservists was undertaken, in 2019/2020, as many inactive reservists still reflected on the system. The total number of active reservists is 6 920, at the end of March 2020, compared to 10 144, at the end of March 2019. The SAPS also embarked on a recruitment drive for reservists. Reservists were called up to perform duties during the National Elections, Festive Season Operations and to enhance tourism safety at identified hotspots, in Mpumalanga, as well as to perform duties in support of the implementation of the Regulations for the containment and management of the COVID-19 pandemic. A total budget of R25 million was utilised for the remuneration of the reservists, during 2019/2020.

Municipal (Metropolitan) Police Services was established, in terms of Section 64 of the SAPS Act, 1995 (Act 68 of 1995). Section 64E of the Act mandates the Municipal (Metropolitan) Police Services to perform crime prevention functions. A SAPS and Municipal (Metropolitan) Police Services Collaboration Strategy was developed, after an Indaba, held from 7 to 8 March 2019 and was approved by the National Commissioner, on 19 November 2019. The Strategy will assist to enhance coordination between the SAPS, the Municipal (Metropolitan) Police Services as well as the cooperation of joint services. The SAPS and the Municipal (Metropolitan) Police Services also developed the National Standard of Policing for Municipal (Metropolitan) Police Services on uniforms, ranking structure and insignia. The proposed uniform, ranking structure and insignia has been Gazetted and published for public comment.

REVITALISING OF STRATEGIC PARTNERSHIPS

The existing partnership between the DTI, the National Liquor Authority and the SAPS to address the enforcement of compliance by macro-manufacturers and distributors of liquor was strengthened through the review of the current Memorandum of Agreement, which mandates the appointment of SAPS members as liquor inspectors, to ensure compliance and enforcement of the provisions of Liquor Act, 2003 (Act No 59 of 2003).

The SAPS has intensified its partnership with diverse stakeholders as a strategy, to respond to crime more proactively. The collaborations are part of the SAPS' drive to enhance community policing and a culture of participative policing, in order to respond more efficiently to social complexities of crime and address the root causes.

The SAPS is involved in a number of partnerships, including business partnerships, community-based partnerships, international partnerships and partnerships with faith-based organisations, traditional leaders and non-governmental organisations. The SAPS is, therefore, committed to establishing effective and efficient partnerships, as an attempt to deter and prevent crime that is influenced by social factors.



Memorandum of Understanding/agreements s	igned between the SAPS and strategic partners
Bombela Concession Company (Pty) Ltd and Bombela Operating Company (Pty) Ltd	Old Mutual Life Assurance Company
BACSA	PRASA
CSPS	PSIRA
Consumer Goods Council of South Africa	Premier Soccer League
Department of Cooperative Governance and Traditional Affairs	Railway Safety Regulator
Cross-Border Transport Agency	Road Traffic Infringement Agency
Department of Government Communication and Information System	South African Banking Risk Information Centre
Department of Health	South African Human Rights Commission
DoT	Transnet Freight Rail
Financial Intelligence Centre	University of South Africa
Moral Regeneration Movement	
Other agreem	ents/protocols
Framework of Cooperation - SAPS and the Consumer Goods Council of South Africa	Protocol - SAPS and the Department of Correctional Services
School Implementation Protocol - SAPS and the Department of Basic Education	Safer Cities Framework
	of SAPS crime prevention strategies/high-level action cept documents
Anti-Gangsterim Strategy	JCPS Post COVID-19 Economic Recovery Implementation Plan
Child Justice Act Implementation Plan	Youth Crime Prevention Strategy
Community Policing Strategy	Firearm Destruction Action Plan
Community In Blue Concept	Normalisation and Stabilisation Concept
Eskom Plan	Spiritual Crime Prevention Strategy
Rural Safety Strategy	Integrated Tourism Strategy
Illegal Mining Strategy	SAPS/Metropolitan Police Collaboration Strategy
Illegal Gambling Action Plan	Reservist Action Plan
Departmental Drug Master Plan	Administrative Adjudication of Road Traffic Offences Implementation Plan
Integrated Sexual Offences and Gender-Based Violence Strategy	Sport and Recreation against Crime
Integrated Action Plan for Policing of People with Disabilities	Non-Ferrous Metal Crime Combating Forum
Eyes and Ears Project	
Forums with internal an	d external stakeholders
Stakeholders Priority Committee for Illegal Gambling, to ensure an integrated approach in addressing illegal gambling, in South Africa	Interdivisional Forum, to address crimes against women, children and vulnerable groups
Business Forum, to oversee and provide strategic direction to the SAPS and the business sector on issues of safety and security	National Consultative Forum between the SAPS and PSIRA, responsible to initiate, coordinate and make recommendations on all actions required by the SAPS and the PSIRA to enhance collaboration with the private security industry, but does not have executive authority

ENHANCE QUALITY SERVICE DELIVERY AND RESPONSIVENESS

The Central Firearm Register (CFR) has the responsibility to contribute towards the creation of a safe and secure, crime free environment that is conducive to social and economic stability, supporting a better life for all, by effectively improving control over the proliferation of firearms and responsible firearm ownership in the country. The CFR is mandated to administer firearm applications and issue firearm licences, in accordance with the prescripts of the Firearms Control Act, 2000 (Act No 60 of 2000). In 2019/2020, the CFR received a total number of 107 631 new firearm licence applications from individuals and organisations. From the 107 631 applications received, a total of 101 733 were finalised and 81 976 of these were finalised within 90 working days. This represents an achievement of 80,58% against a target of 90,00%, in 2019/2020. The underachievement was due to the inability of the EFRS to synchronise scanned documents with the application, e.g. photos, signatures, etc. The mainframe system is also slow and there is a delay in the finalisation of criminal record reports, due to system downtime. Most applications received were finalised, in the prescribed time frame, in Gauteng (31 255), KwaZulu-Natal (10 312), the Western Cape (7 762), Mpumalanga (7 265), the Free State (6 849), Limpopo (6 646) and North West (6 113) Provinces. In addition, the CFR received a total number of 154 016 applications for competency certificates, 90 880 applications for the renewal of firearm licenses, 221 temporary authorisation applications, 12 643 individual import/ export permit applications and 1 846 commercial import/export permit applications.

Category of applications	Number of applications received	Number of applications finalised	Number of applications finalised, within 90 working days	Number of applications finalised (received, prior to 1 April 2019)
Competency applications	154 016	135 144	68 430	45 036
Firearm licences (individuals/institutions)	107 631	101 733	81 976	33 918
Renewals (individuals/institutions)	90 880	78 656	45 799	28 031
Temporary authorisations	221	421	243	199
Import/export (individuals and institutions)	12 643	14 252	12 264	1 959
Import/export (commercial)	1 846	1 815	980	381
Total	367 237	332 021	209 692	109 524

Firearm-related applications received and finalised, in 2019/2020

The accreditation of business entities, associations and organisations, forms a fundamental part of the implementation of the firearm control legislation, in South Africa. A total number of 40 institutions were accredited, in 2019/2020, which brings the total number of accredited institutions to 2 701, at the end of March 2020, compared to 2 661, at the end of March 2019.

Section 20 (2)(a) of the Firearms Control Act, 2000 also provides for the issuing of licences to security companies. Such firearms may only be used, as specified on the licence. The security company must, amongst others, be registered with the PSIRA to qualify for such a firearm licence. A requirement, in terms of Section 146 of the Act, read with Regulation 102 of the Firearms Control Regulations, 2004 is that whenever such a security service provider discontinue business, for any reason, notify the CFR in writing and dispose of the firearms and ammunition, within 90 days. A total of 556 deregistered security service providers were visited, 8 658 firearms and 8 743 rounds of ammunition were confiscated and seven arrests were made for the contravention of the Act. A total of 180 compliance inspections were conducted at identified non-official institutions, including firearm dealers, manufacturers, gunsmiths, security companies and training providers, while 115

compliance inspections were conducted at identified official institutions, including municipalities, Metropolitan Police Departments, state departments, museums and SANParks.

The SAPS 10111 Call Centres, as well as the police stations serves as a medium of communication between the SAPS and the community, to lodge emergency complaints, by utilising the 10111 Police Emergency Number, to request urgent police assistance/intervention. The 10111 emergency calls will be directed to the police station, located nearest to the complainant/caller. The national average police reaction time for crimes in progress (Alpha Complaints), including incidents where serious crimes were committed was 17:24 minutes, 21:13 minutes for crimes that have already taken place (Bravo Complaints), with no immediate threat to the complainant or property and 19:22 minutes for crimes of a less serious nature (Charlie Complaints). The set target of 19:13 minutes for the national average police reaction time for Charlie Complaints was not achieved, due to complex spatial design, relating to the continuous mushrooming and increase of informal settlements across the country, characterised by environmental design factors, such as the lack of accessible streets, street lights, street names and house numbers, as well as poor road conditions/ road infrastructure.

	Reaction time to complaints													
Province	Alp	ha	Bra	ivo	Charlie									
	Target	Actual	Target	Actual	Target	Actual								
Eastern Cape	20:58	21:58	25:38	29:29	24:23	26:19								
Free State	18:13	20:10	23:22	24:56	20:40	22:09								
Gauteng	13:10	13:01	15:17	14:33	14:37	13:53								
KwaZulu-Natal	22:23	25:26	25:37	29:00	22:11	26:24								
Limpopo	17:34	20:11	19:32	22:58	18:16	20: 52								
Mpumalanga	18:44	19:53	21:56	23:43	19:13	19:58								
North West	18:38	20:01	21:26	21:33	19:16	20:40								
Northern Cape	16:24	18:10	21:24	24:53	17:01	18:49								
Western Cape	15:32	14:59	18:22	17:34	16:58	16:25								
National	17:37	17:24	21:28	21:28 21:13 19:13 1										

RESPONSIVE POLICING TO GENDER-BASED VIOLENCE AND FEMICIDE

In recognition of the multitudes of challenges confronting our society today, especially women, youth and people with disabilities, the MTSF (2019-2024) emphasises these cross-cutting focus areas for the SAPS' developmental vision. This was reaffirmed by the President's declaration, that in 2019, we would intensify the fight against GBV and create safer communities. The SAPS participates on the Task Teams of the Interim GBV Steering Committee and provides inputs to the development of the National Strategic Plan 2020 - 2030 on GBVF. An Integrated Sexual Offences and GBV Strategy for the JCPS Cluster is in the process of being developed. The strategic intent of the Strategy, is to intensify and accelerate efforts to prevent acts of sexual offences and GBV, by creating multi-sectoral, short, medium and long-term strategic interventions.

Pillars of the Integrated Sexual Offences and Gender-Based Violence Strategy



Interventions to address GBV

- SOP on Respect, Protect and Promote the Rights of Lesbian, Gay, Bisexual, Transgender, Intersex+ Persons developed and approved for implementation.
- Conducted a total number of 515 capacity building sessions, in all nine provinces, from 1 October to 29 November 2019, to enhance effective delivery of quality service by SAPS members to diverse communities and vulnerable children.
- Conducted a total number of 18 capacity building sessions, in all provinces, reaching 368 members, to address the shortfalls in the implementation of the Child Justice Act, 2008 (Act No 75 of 2008).
- Conducted public education and awareness campaigns, including:
 - ° Bring a Child to Work Campaign
 - ° Launch and closing of Child Protection Week
 - ° Dialogue with female law enforcement by the Minister of Police
 - National Crime Victim Rights Week Campaign
 - ° Izimbizo on the 16 Days of Activism Campaign on No Violence against Women and Children
 - Consultative dialogue with civil society organisations and relevant stakeholders that are providing services to victims of GBV
 - ° Door-to-door campaigns and visit to victims/survivors of GBV
 - Deputy Minister izimbizo to engage with the community, to confront the scourge of GBV and violent attacks on vulnerable groups
 - ° Dialogue on International Human Rights Day

Victim-friendly services are rendered to reduce secondary victimisation and enable victims to provide details that assist in investigations. The SAPS continues to make an effort to improve services rendered to victims of sexual offences and domestic violence, by ensuring that victim-friendly services are rendered, at all police stations. In an effort to enhance quality and service delivery and responsiveness to victims of crime, a total number of 1 153 from a total of 1 154 police stations rendered a victim-friendly service to victims of rape, sexual offences, domestic violence and abuse, at the end of March 2020. There are 1 090 VFRs, including 1 001 at police stations, 38 at satellite police stations, one at a contact point, two at international airports and 48 at FCS Units.

In order to ensure compliance to disability inclusiveness and to embrace the rights of persons with disabilities, the Guidelines on Policing of Persons with Disabilities was approved, on 9 August 2019. An Integrated Action Plan on Policing People with Disabilities was approved, on 16 April 2019. The aim of the Plan is to dismantle barriers to services confronting persons with disabilities. Various forms were enhanced, in order to record statistics for victims and offenders with disabilities and was published on the SAPS Intranet.

The Trafficking in Persons Learning Programme was piloted, from 18 to 29 November 2019 and the revised Domestic Violence Learning Programme was approved and the official handing over was done, on 4 February 2020.



OPERATIONAL RESPONSE SERVICES

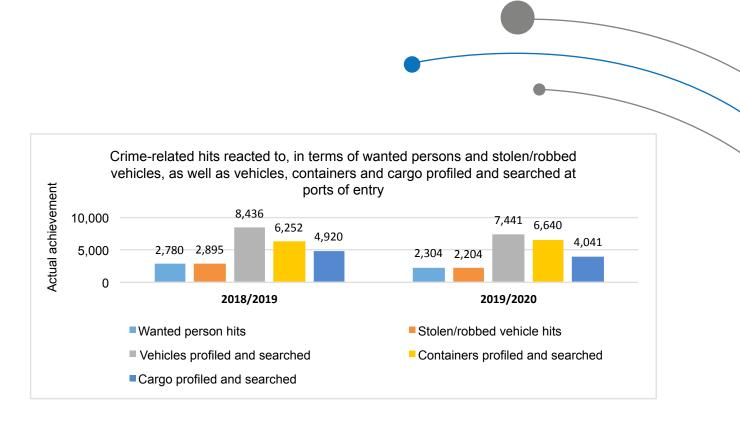


- Maintenance of public order and crowd management.
- Conducting of medium- to high-risk operations to enable normal policing.
 Safeguarding and securing of all ports of entry.
- Provisioning of operational support to all Divisions within the SAPS, including the rendering of airborne support and the rendering of support to all operational-related and national coordinated operations, as well as the deployment of members to neighbouring countries in peacekeeping missions.
- Coordination, planning, implementation and monitoring of all integrated police specific and interdepartmental (all-of-government) operations, to address priorities for the SAPS and the JCPS.
- Ensuring safety and security during major events.
- Safeguarding of valuable and dangerous government cargo.

SUBPROGRAMME: BORDER SECURITY

EFFECTIVE BORDER SECURITY MANAGEMENT

Ports of entry are a portal for the flow of people and goods. The effective management of the 72 ports of entry, including 53 land ports, nine seaports and 10 international airports, is vital in ensuring the enforcement of the relevant legislation and the prevention of the flow of, *inter alia*, contraband, illegal drugs, undocumented persons, stolen/robbed vehicles, stolen firearms, as well as to combat human smuggling and trafficking. The main focus is to prevent and combat transnational organised crime and illegal border crossing and migration; to enhance national security, to optimise territorial integrity; and to prevent terrorist and related activities, as well as a balance between trade and security. The port of entry environment monitors the movement of wanted persons and circulated stolen/robbed vehicles (land ports), containers (seaports) and cargo³⁷ (airports) that are identified as high-risk, focusing on suspicious persons and vehicles, goods from identified risk countries and the commission of serious crime, including illicit drugs, illegal firearms, stolen vehicles, consignment, smuggled persons, counterfeit goods and contraband.



Wanted person and circulated stolen/robbed vehicle hits, resulted in the arrest of 520 wanted persons for whom a warrant of arrest had been issued and the recovery of 66 circulated stolen/ robbed vehicles.

A total number of 13 people were arrested for corruption at ports of entry, inclusive of two SAPS members, nine immigration officials and two Swiss port employees.

The SAPS took part in the establishment process of the Border Management Authority, led by the Department of Home Affairs. The Border Management Authority Bill, aimed to provide for the establishment, organisation, regulation, functions and control of the Border Management Authority, was submitted to Parliament for consideration and approval.

The SAPS embarked on a recruitment drive to capacitate Border Policing Reaction Teams at Durban, Port Elizabeth and Ngqura Harbours and at King Shaka International Airport, in order to conform to international prescripts in the border policing environment. A total number of 15 members completed the first Border Policing Reaction Team Course comprising of Weapons, Rural and Urban Phases. The members who successfully completed these phases, were selected to participate in the Advanced Border Policing Reaction Team Learning Programme that will commence, in 2020/2021.

A total number of 3 781 planned crime prevention and combating actions were undertaken, including 340 roadblocks, 56 560 vehicle patrols, 10 588 vehicle checkpoints, 88 632 foot patrols and 1 247 vessel patrol inspections³⁸, to enhance the national security and territorial integrity at ports of entry.

A total of 189 police officials, including members at police station level, were deployed on a rotational detached duty system, at the borders between South Africa and Namibia.

The SAPS participated in bilateral collaborations with neighbouring countries, including the Bi-National Commission, led by the President of South Africa, in Zimbabwe, to address the socioeconomic challenges experienced by the two countries, as well as bilateral meetings between South Africa and Mozambique on a shooting incident during routine patrol, in June 2019, along the border in KwaZulu-Natal, that involved SANDF members and members of the Mozambican Police.



A total number of 110 police members assigned to the aviation environment have been trained in the Aviation Policing Learning Programme. The purpose of the Programme is to secure and police the international civil aviation environment, to assure the protection of and safeguarding of passengers, crew, ground personnel, the general public and airport infrastructure.

The SAPS implemented the Border Policing Strategy that was approved, on 26 July 2019, which is aimed at the seamless movement of persons and goods in and out of the country, by effectively safeguarding and securing all borders, policing crimes that may threaten the safety and security of the Republic, ensuring that the repression and prevention of transnational organised crime, illegal migration and corruption are dealt with and preserving the territorial integrity of the Republic.

Five pillars of the Border Policing Strategy



Successes achieved at ports of entry: 2018/2019 and 2019/2020

Firearms and ammunition											
Success/confiscation	2018/2019	2019/2020									
Arrests	51 for illegal possession of firearms 24 for illegal possession of ammunition	43 for illegal possession of firearms 37 for illegal possession of ammunition									
Number of firearms and ammunition recovered	49 illegal firearms and 847 rounds of ammunition	46 illegal firearms and 1 160 rounds of ammunition									
	Illicit drugs										
Arrests	788	1 076									
	Drug confiscations										
Heroin	55,690 kg	50,815 kg									
Cocaine	891,179 kg	216,574 kg									
Crystal meth (Tik-Tik)	160,801 kg	26,332 kg									
Cannabis (dry)	10 772,137 kg	6 272,958 kg									
Cannabis (plants)	1 420 plants	266 plants									
Ecstasy tablets/powder	6 709 tablets	1 316 tablets									
Mandrax tablets	1 663.5 tablets	11 650.5 tablets									
Crack cocaine rocks	2 rocks	1 rock									
	Stolen and robbed vehicles										
Arrests	290	269									
Number of vehicles recovered	225	232									
Violations, in ter	ms of the Immigration Act (undocun	nented persons)									
Arrests	8 984	9 716									
Transnatio	onal commerce-related crimes (illeg	al goods)									
Arrests	15	43									
	Maritime-related offences	· · · · · · · · · · · · · · · · · · ·									
Arrests	184	226									

	Other	crimes (crimes not mentioned in this	table)	
Arrests		1 060	1 188	
		Human trafficking		
Arrests		0	0	
		Stock theft		1

SUBPROGRAMME: SPECIALISED INTERVENTIONS

POLICING/STABILISATION OF PUBLIC DISORDER AND CROWD MANAGEMENT

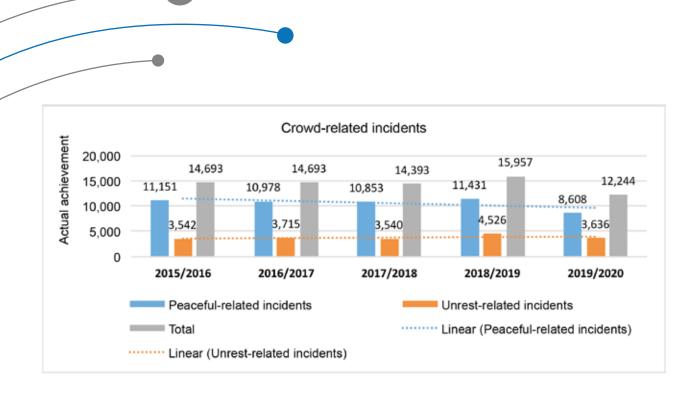
POP is mandated, in terms of Section 205 (3) of the Constitution of the Republic of South Africa, 1996, to maintain public order, through crowd management and the combating of crime. The SAPS continues to capacitate the 45 Provincial POP Units, as well as the four reserve units (in Pretoria, Durban, Cape Town and Mbombela) that it has at its disposal, to manage community protests, including the training and equipping of members to deal with crowd management. The human resource capability increased, with 320 from 5 818 members, in 2018/2019, to 6 138 members, in 2019/2020, comprising 5 734 SAPS Act members and 404 PSA personnel.

A total number of 12 244 crowd-related incidents were responded to and successfully policed/ stabilised by POP Units, in 2019/2020, including 8 608 peaceful incidents, such as assemblies, gatherings and meetings and 3 636 unrest-related incidents, such as tertiary institution conflicts, conflict between communities and gangs, labour disputes in the mining sector, e.g. the Association of Mineworkers and Construction Union, strikes at Eskom, election campaigns, funerals, land invasion, demarcation, attacks on foreign nationals, taxi industry violence and dissatisfaction with service delivery protests by local municipalities. A total number of 3 678 arrests were made by POP, comprising 14 arrests for peaceful incidents and 3 664 arrests for crowd unrest incidents. The number of peaceful incidents decreased, with 2 823 incidents, while unrest-related incidents decreased, with 890 incidents, compared to 2018/2019.

The secondary function of POP, is to conduct intelligence-driven crime combating and prevention operations. A total number of 5 633 intelligence-driven crime combating and prevention operations, 500 unrest (other) incidents³⁹ and 10 045 specialised operational support-related incidents⁴⁰ were policed. A total number of 15 886 arrests were made, comprising 13 594 arrests for intelligence driven crime combating and prevention operations, 1 862 arrests for specialised operational support-related incidents and 430 arrests for unrest (other) incidents.

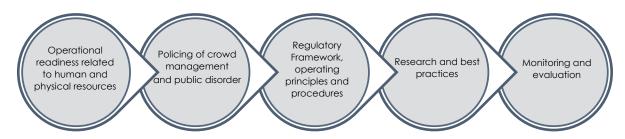
As part of JCPS Cluster interaction to counter violent protest actions in the country, the National Joint Operational Centre (NATJOC) increased its capacity, to coordinate and monitor all public order-related incidents, on a 24/7 basis.





In order to achieve the creation of a demilitarised, professional and well-resourced POP capacity within the SAPS, which is capable of addressing the 21st century policing demands, the SAPS implemented the POP Strategy that was approved, on 28 June 2019.

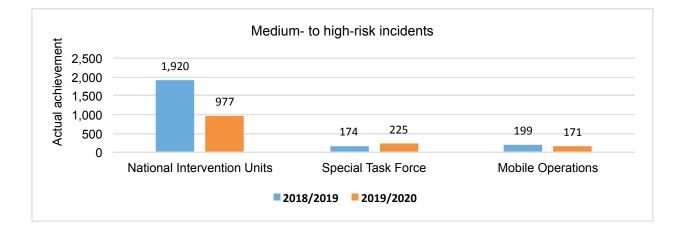
Five pillars of the POP Strategy



Training provided to members within the POP environment

Type of POP training	2018/2019	2019/2020
Water cannon operators	10	20
Crowd Management for Platoon Commanders	12	14
Crowd Management for Platoon members, inclusive of the Metropolitan Police Department	348	553
Public Order Police Refresher's Training	931	581
Dangerous Weapons Act, 2013 (Act No 15 of 2013)	14	1 277
Crowd Conflict Management Training	0	28
First Aid	1 369	68
2 nd Generation Nyala/Water Canon Induction Course	156	180
New Generation Nyala Mechanical Workshop	98	113

POLICING OF INCIDENTS OF A SECURITY NATURE, WHICH REQUIRE SPECIALISED INTERVENTION



National Intervention Unit

National Intervention Units (NIU) provide a rapid response capability for intervening in medium- to high-risk incidents, where conventional policing has been compromised. This includes interventions dealing with serious and violent crime, the escorting of dangerous criminals, the safeguarding of Very Important Persons (VIPs), safeguarding big events and specialised operational assistance to police stations, as well as other government departments. These Units are situated in Cape Town, Durban, Mthatha and Pretoria.

The 977 medium- to high-risk incidents responded to comprised 414 operational support incidents, 347 escorting duties, 67 protection of VIPs and/or event operations, as well as 149 national deployments. During these incidents a total number of 85 arrests were made and 50 firearms (handguns and rifles), 883 rounds of ammunition and nine vehicles were confiscated. A total of 1 202 Mandrax tablets, 287 ecstasy tablets and 26 863 heroin capsules were also confiscated, as well as R107 819.00 in cash.

The NIU also performed 1 001 self-initiated operations, intelligence driven operations, as well as planned and targeted deployments, to address specific incidents of crime. The respective units conducted operations on gangsterism, firearms and ammunition, drugs, stolen vehicles and counterfeit goods. These operations resulted in 216 arrests and the confiscation of 120 firearms (handguns and rifles), 1 365 rounds of ammunition and 58 vehicles. A total of 15,786 kg cannabis, 488,5 Mandrax tablets, 0,400 kg Crystal Meth (Tik-Tik) and 1 008 cocaine rocks were confiscated, as well as R50 804.50 in cash.

Special Task Force

The primary function of the STF is to manage medium- to high-risk incidents, such as hostage situations, high-risk crime incidents (interventions to combat acts of terrorism, organised crime, serious and violent crime and anti-poaching), protection of VIP and high-risk persons, search-and-rescue operations and operational support (transportation of ammunition and money), which require specialised skills, training and equipment. There are three STF Units in Cape Town, Durban and Pretoria.



The 225 medium- to high-risk incidents comprised 34 hostage situations, 117 high-risk incidents, five search-and-rescue operations, 39 protection of VIPs and high-risk persons and 30 operational support incidents. During these incidents, a total number of 171 arrests were made and through specialised operational assistance to Crime Intelligence, the DPCI and other government departments, a total number of 85 firearms (handguns and rifles), 1 661 rounds of ammunition and 37 vehicles were confiscated, as well as R212 448 037.00 in cash.

Tactical Response Teams

TRTs were officially established, in April 2010 and its mandate is to provide a tactical response capability to resolve confirmed medium- to high-risk, serious and violent crimes, which are in progress. It also provides tactical operational support through planned operations or specific requests, within the province, as well as a tactical intervention solution to safely resolve confirmed medium-to high-risk crime threats, which have escalated beyond the capabilities of generic policing skills. There are currently 29 TRT Units in the nine provinces, including nine, in KwaZulu-Natal, two each, in the Western Cape, the Free State and Mpumalanga, four each, in Gauteng, the Eastern Cape and the North West and one each, in Limpopo and the Northern Cape.

TRT Units attended to 415 tactical response activities (responding to serious crimes in progress, crowd management, crisis incidents in progress and assisting other units when a tactical capability is required); attended to 17 590 tactical operational support operations and activities (antipoaching, cross-border operations and the transporting of dangerous criminals); executed 448 tactical intervention activities (active shooter situations, cordon-and-search operations to search persons, vehicles and premises); executed 455 self-initiated operations, focusing on trio-related crimes, (aggravated robberies, theft of motor vehicles, drug-related crimes and firearms and ammunition) and attended to 134 670 day-to-day operations and generic activities. During these activities 2 422 arrests were made for various offences and 1 256,040 kg cannabis, 5 936 Mandrax tablets, 0,237 kg Crystal Meth (Tik-Tik), 0,578 kg cocaine, 4 473 ecstasy tablets, 373 illegal firearms, 43 883 rounds of ammunition, 316 stolen/robbed vehicles and 1 kg of gold were confiscated, as well as R559 523.90 in cash.

Mobile Operations

Mobile Operations is responsible for the safeguarding of valuable⁴¹ and/or dangerous⁴² government cargo. There are two Mobile Operation Units, in Pretoria and Cape Town.

No security breaches occurred during the protection of valuable and/or dangerous government cargo by Mobile Operations. In addition, 38 self-initiated operations and two crime prevention operations were executed, during which two persons were arrested and two canon printers with two cartridges, two photocopy machines, two keyboards and 580 counterfeit bus tickets were confiscated, as well as R4 500.00 in cash.

External Deployments

The SAPS renders specialised policing services to neighbouring countries in fulfilment of Outcome 11 of Government's Programme of Action: "Enhanced Africa Agenda and Sustainable Development". It includes the deployment of members on peacekeeping missions⁴³ and other interventions, in accordance with the UN Security Council Resolutions, the AU Constitutive Act and SADC agreements, as agreed by the RSA Cabinet.

A total number of 69 members were deployed in AU/UN peacekeeping missions, including 32 members, in South Sudan and 35 members as police advisors, in Darfur. One member is appointed in the UN Office of Rule of Law and Security Institution, in New York and one female member is appointed as the Senior Police Coordinator, in Somalia. The SAPS representative appointed as the United Nations' Police Advisor in the UN's Office of Rule of Law and Security Institutions, in New York was nominated by the Under-Secretary-General in the UN's Department of Peacekeeping Operations as Mission Coordinator for the UN/AU Mission, in Darfur and backup coordinator for the UN' Mission, in South Sudan, in terms of integrated responsibilities for all Nations' Office of Rule of Law and Security Institutions Sections. The SAPS representative, appointed as the UN's Police Sector Commander, in Darfur, after returning from Darfur, was appointed as Senior Police Coordinator, in Somalia, to assist with the building of the Federal Government's capacity to promote respect for human rights and women empowerment, child protection, to prevent conflict-related sexual gender-based violence; and strengthen justice institutions.

According to the SADC Standby Force Agreement and other mandating authorities, a total of 500 members must be trained and on standby for deployment, annually, as per cabinet approval. During the reporting period, a total of 584 members were trained and placed on standby for deployment in peacekeeping missions.

Airborne Support

The SAPS Air Wing provides air support for crime-related matters to police stations, other units and specialised forces. The SAPS currently has 49 aircraft, including 37 helicopters and 12 fixed wing aeroplanes. The 37 helicopters, include 13 BO105 helicopters, which have been removed from service, due to ageing and serviceability constraints and two AS350B3 (H125) helicopters grounded for boarding, due to accident and lifespan maturity. By the end of March 2020, there were 53 pilots in the SAPS, including 32 helicopter pilots, 14 fixed-wing pilots and seven dual-rated pilots, who were flying both helicopters and fixed-wing aeroplanes. A total of 54 Airborne Law Enforcement Officers were in the Air Wing, by the end of March 2020.

A total of 3 178.5 hours were flown, including 2 416.5 operational hours for crime-related matters, such as call-outs (464.8 hours), crime prevention (659.2 hours), planned operations (1 134.1 hours) and assistance to the specialised forces (158.4 hours). A total of 762.0 hours were flown for noncrime related flights, including communication flights (265.1 hours), shows (41.1 hours), training (311.6 hours) and maintenance flights (144.2 hours). A total of 116 self-initiated operations, focusing on high visibility air patrols to prevent crimes, such as trio-crimes, business and residential robberies, coastal patrols and others, were conducted.

Mobilisation Support

Mobilisation Support is rendering transport and/or vehicle-related equipment, to support operational-related and national coordinated operations and events, including armoured vehicles, support to operational deployments, such as cross-border operations, the building/ maintaining of camps, the deployment of chefs and camp supervisors, the supplying of equipment and consumables, such as speed fencing, riot helmets, flags, chairs, tables, tents, lawnmowers and furniture removals.

A total of 598 requests were successfully attended to, with regard to transport activities. These are inclusive of assistance to approved official funerals, officials attending courses, training and maintenance shooting, shuttle services for high ranking officer visits, officials attending the



National Police Commemoration Day and the National Excellence Awards, as well as the towing of armoured vehicles. In 2019/2020, assistance was provided to border policing-related detached duties, to the Northern Cape, deployment duties for the national elections, to the Eastern Cape and Mpumalanga Provinces, deployment duties during Operation Lockdown, speed fencing to Ellis Park Rugby Stadium for the ANC Rally, the Minister of Police's visit, to Carletonville, the Judicial Commission of Inquiry into Allegations of State Capture, in Parktown and the Inauguration of the President, at Loftus Versfeld Stadium.

A total of 124 requests were successfully attended to, with regard to support activities. These activities include providing assistance for training camps, the erecting of speed fencing, firearm destruction operations and the hosting of work sessions/meetings.

Armoured vehicles play an important role in the SAPS and, more specifically, in the POP environment, as a force multiplier and a vehicle capable of protecting occupants from arms fire, petrol bombs, etc. At the end of March 2020, a total of 555 selective armoured vehicles were active, of which 244, inclusive of 90 second new generation armoured vehicles, were reported as operable/serviceable.

MANAGEMENT OF MAJOR EVENTS AND CRIME COMBATING OPERATIONS

National Operational Coordination (NOC) is responsible for coordinating, implementing and monitoring interdepartmental and police specific operations, to address JCPS and SAPS priorities, managing cabinet-approved major events, as well as other events, in terms of the Safety at Sports and Recreational Events Act, 2010 (Act No 2 of 2010). NOC serves as the coordinating structure and the secretariat of the NCCF and the Interdepartmental NATJOINTS - an operational arm of the JCPS Cluster, responsible for coordinating all security and stability operations, throughout the country. The SAPS holds the chairpersonship of the NATJOINTS.

- NOC planned, coordinated, evaluated and executed 73 intervention operations and stabilised identified hotspots, successfully. A total of 15 cabinet approved and high-risk categorised events, in terms of the Safety at Sports and Recreational Events Act, 2010, were managed by NOC.
- National and Provincial Elections, on 8 May 2019.
- Presidential Inauguration, on 25 May 2019, at Loftus Versfeld Stadium, in Pretoria.
- The Counsel of Southern Africa Football Association Cup Tournament, from 25 May to 8 June 2019, at various stadiums, in Durban.
- National Youth Day Celebrations, on 16 June 2019, at the Polokwane Cricket Club, in the Limpopo Province.
- SONA, on 20 June 2019, at the Parliament of South Africa, in Cape Town.
- National Women's Day Celebrations, on 9 August 2019, at the Vryburg Showgrounds, in the North West Province.
- World Economic Forum on Africa, from 4 to 6 September 2019, at the Cape Town International Convention Centre.
- Official State Funeral of the late Deputy Minister Bavelile Hlongwa, on 21 September 2019, at the Durban International Convention Centre.
- National Heritage Day Celebrations, on 24 September 2019, at Mxolisi Jacobs Stadium, in Upington.
- South Africa Investment Forum Conference, from 5 to 7 November 2019, at the Sandton Convention Centre.
- Africa Investment Forum, from 11 to 13 November 2019, at the Sandton Convention Centre.

- African Ministerial Conference on the Environment, from 11 to 15 November 2019, at the Olive Convention Centre, in the KwaZulu-Natal Province.
- National Reconciliation Day, on 16 December 2019, at the Bergville Sports Ground, in the KwaZulu-Natal Province.
- SONA, on 13 February 2020, at the Parliament of South Africa, in Cape Town.
- SANDF Armed Forces Week, from 14 to 21 February 2020, in Polokwane.

HIGHLIGHTS

On 18 September 2019, Upington Border Police and a K9 Unit arrested three suspects and confiscated 42 bags of cannabis, valued at R1.2 million, as well as a vehicle belonging to the suspects.

Three suspects were arrested by the DPCI Serious Organised Crime Investigating Team, the stock theft unit, the Local Criminal Record Centre (LCRC) and members from the Vioolsdrift Port of Entry, on 7 February 2020, in the Northern Cape, on charges of illegal dealing in rhino horn, valued at approximately R648 000. Members received information regarding a suspicious vehicle that was standing 20 km outside the Vioolsdrift Port of Entry. Upon arrival, a search was conducted and a bag containing two rhino horns was found in the vehicle.

On 8 February 2020, during an integrated multidisciplinary operation, three drug mules, two males and a female, were arrested at the OR Tambo International Airport (ORTIA). The female was carrying over 21 kilograms of a substance suspected to be cocaine in her check-in luggage and the male, over four kilograms. In another incident, on the same day, a 49-year-old male, from Brakpan was arrested at ORTIA, just as he was about to depart to Hong Kong. The male was found with over five kilograms of cocaine. This was the second time, in less than a month that an alleged drug mule carrying cocaine and travelling to Hong Kong, was intercepted at ORTIA. On 12 January 2020, another female was intercepted and arrested at the airport after she was found in possession of cocaine.

POP members took part in Provincial Stabilisation Operations, in Gauteng (3 to 30 September 2019), in Mpumalanga (7 to 31 March 2020) and in Jozini, Emanguzi, Ladysmith and Harding, in KwaZulu-Natal (17 to 31 March 2020), to assist with violent protest actions, including the destruction of property and the barricading of roads, taxi violence and to restore normality to various areas within these provinces. During these operations, the 72-Hour Activation Plan was executed, during which all the necessary resources were mobilised.

On 29 February 2020, the Absa Premiership soccer match, between Orlando Pirates and Kaizer Chiefs soccer teams took place, at the First National Bank Stadium. The expected crowd capacity for the match, was 87 436 spectators. On the same day, the Ultra Music Festival, Africa's largest electronic music festival took place, at the NASREC Expo Centre, with, approximately 25 000 participants, which was in the same precinct as the soccer match. POP members and other law enforcement agencies conducted a joint operation for both events and successfully policed the events without any injuries, damage to property or loss of life.

A total number of 36 members from the National POP Reserve Unit, in Pretoria were deployed to the Ranch Hotel, in the Limpopo Province, from 13 to 15 March 2019 that was identified as a quarantine zone for 121 South Africans being repatriated from Wuhan, China, as a result of the COVID-19 pandemic. Members assisted with the escorting and safeguarding of the evacuees.

A 32 year old suspect linked to the murder of Captain Dumisani Mhlanzi, at Kwamaphumulo, was arrested, in June 2019, by the NIU and the DPCI in a joint operation. The suspect was found in possession of an unlicensed firearm and rounds of ammunition.

Two police members, suspected of a robbery at a post office, were killed during operations conducted by the NIU, the DPCI and Crime Intelligence, in the Dalton, Greytown and Wartburg Areas, in October 2019. Members attempted to flag down a police patrol vehicle, but instead of stopping, the member from the patrol vehicle allegedly opened fire on the team, who had to return fire. An angle grinder, a jack hammer and other implements, as well as ink stained cash were found inside the patrol vehicle.

The NIU, STF and the DPCI acted on information received about suspects involved in multiple cash-in-transit heists, in the Eastern Cape, in November 2019. They were intercepted, whilst traveling on the N1, near Paarl. The occupants of the taxi allegedly fired at the team and the police returned fire. A total of 11 suspects were arrested and three suspects were fatally wounded. Those arrested faced charges of attempted murder and possession of suspected stolen property.

A 42-year-old suspect was arrested, at Valhalla Park, in the Western Cape, on a charge of dealing in drugs by the NIU and other law enforcement members, in November 2019. Various bags containing cannabis and Mandrax tablets, were confiscated. In another incident, a vehicle was found after the occupants fled the scene. A .38 Revolver was found



inside the vehicle, together with 209 Mandrax tablets worth R9 405.00. NIU and members from various law enforcement also arrested two drug dealers, in Phoenix, on 28 November 2019. Drugs with an estimated street value of R148 030.00 were recovered.

A total of 1 212 suspects were arrested, in the Western Cape for gang-related crimes ranging from murder, attempted murder, illegal possession of unlicensed firearms and ammunition, possession of prohibited firearms, illegal possession of ammunition and possession of drugs. A total of 134 firearms, 1 380 rounds of ammunition, 83 vehicles and 41 177 Mandrax tablets and other drugs were confiscated.

A total of 224 suspects were arrested, during the Emanguzi Presidential Intervention Operation, along the Northern KwaZulu-Natal Borderline, for crimes ranging from possession of suspected stolen vehicles, possession of suspected stolen property, hijacking and possession of counterfeit goods, illegal possession of unlicensed firearms and ammunition, possession of prohibited firearms, illegal possession of ammunition, murder and attempted murder. A total of 22 firearms, 216 rounds of ammunition, 98 vehicles and 29 690 counterfeit goods were confiscated.

STATISTICAL PERFORMANCE INFORMATION

Objective statement	Performance Information	Estimated performance (2019/2020 to 2021/2022)	Actual performance, for 2019/2020					
Revitalising strategic partnerships	Number of identified functional strategic partnerships	Performance will be tested, during 2019/2020	Three identified functional strategic partnerships, including the partnership with the Premier Soccer League signed, on 27 February 2020, the Department of Tourism signed, on 4 December 2019 and the Cross-Border Transport Agency signed, on 5 December 2019.					
Contribute to the reduction of serious crime	Number of reported crimes against women	Reduce by 6,7% per annum	Crimes against women indicated a 4,8% reduction, from 179 683, in 2018/2019 to 171 070, in 2019/2020.					
	Number of reported crimes against children	Reduce by 6,7% per annum	A reduction of 6,4% was recorded for crimes against children, from 45 229, in 2018/2019 to 42 348, in 2019/2020.					
	Number of reported crimes for unlawful possession and dealing in drugs	Increase the number of reported crimes for unlawful possession of and dealing in drugs	Crimes for the unlawful possession and dealing in drugs decreased, by 26,71%, from 232 657, in 2018/2019 to 170 510, in 2019/2020.					
Recovery of illicit drugs:	1	I						
	Cannabis	Increase the seizure of all categories of drugs	Decreased, by 33,29%, from 238 679,605 kg, in 2018/2019 to 159 234,402 kg, in 2019/2020.					
	Cocaine		Decreased, by 75,46%, from 784,176 kg, in 2018/2019 to 192,466 kg, in 2019/2020.					
	Crystal Meth (Tik-Tik)		Increased, by 5,74%, from 603,655 kg, in 2018/2019 to 638,288 kg, in 2019/2020.					
	Heroin		Increased, by 46,72%, from 213,801 kg, in 2018/2019 to 313,697 kg, in 2019/2020.					

Objective statement	Performance Information	Estimated performance (2019/2020 to 2021/2022)	Actual performance, for 2019/2020
Recovery of illicit drugs:			
	Mandrax		Decreased, by 33,73% from 1 389 204 tablets, in 2018/2019, to 920 659.75 tablets, in 2019/2020.
Strengthening the community centred approach to policing	Percentage of identified police stations where sector policing has been implemented according to the set implementation criteria	Ensure that 95% of identified police stations have implemented sector policing according to the set implementation criteria	At the end of March 2020, 852 of the 875 identified police stations implemented sector policing.

OVERALL PERFORMANCE

The Visible Policing Programme identified 34 targets, for the 2019/2020 financial year, compared to 33, in 2018/2019. A total number of 26 targets or 76,47% were achieved and eight targets were not achieved, in 2019/2020.

STRATEGIES TO OVERCOME AREAS OF UNDERPERFORMANCE

The Visible Policing Programme underperformed in the following areas, in 2019/2020:

- » Number of reported serious crimes
- » Number of reported contact crimes
- » Number of reported contact crimes at the identified 30 high crime weight stations
- » Number of stolen/lost and illegal firearms recovered
- » Percentage of applications for new firearm licenses finalised, within 90 working days
- » Average national police reaction time to Charlie Complaints
- » Percentage of police stations rendering a victim-friendly service to victims of rape, sexual offences, domestic violence and abuse
- » Number of schools identified to implement the School Safety Programme



STRATEGIES THAT HAVE BEEN/WILL BE IMPLEMENTED TO ADDRESS THE UNDERPERFORMANCE

Number of reported serious and contact crimes, including crimes reported at the 30 identified high crime weight police stations

- » Stabilisation and high density basic policing interventions are running in all the provinces, complemented by normalisation interventions, such as:
 - > The deployment of resources, as per Crime Pattern Analysis and Crime Threat Analysis.
 - > Continue with high visibility patrols and ensure the involvement of Crime Intelligence.
 - Continue with high density operations, such as Operations Fiela and Festive Season, Vala, in KwaZulu-Natal, Lockdown, in the Western Cape, Stabilisation Operations, in the North West Province, etc.
 - The establishment and resourcing of dedicated Crime Prevention Units, at police station level, to enable them to conduct 24-hour visibility patrols (Crime Prevention Units are in a process of establishment, commencing with the 30 identified high crime weight police stations, as part of migrating resources to police station level).
 - > Provincial crime prevention summits and the development of provincial and local crime prevention frameworks.
 - > Ministerial izimbizo.
 - > Community engagements by the Minister and police leadership, in all provinces.
 - > Community awareness programmes.
 - > Youth crime prevention projects.
 - > Intensified street patrols, as part of the Community in Blue Concept.
 - > Intensified police visibility.
 - > The utilisation of reservists.
 - > The enforcement of the Liquor Act, by police stations, as well as weekly compliance inspections at liquor outlets.
 - > Firearm amnesty.
 - > Intensification social crime prevention campaigns, focusing on drug and substance abuse, dangerous weapons, sexual offences, etc.
 - > The activation of local municipalities to address challenges relating to environmental design, as part of a Safety Framework for Informal Settlements (long-term intervention).
 - > The implementation of an Action Plan for the Departmental Drug Master Plan, to address substance abuse (the reduction of supply and demand).
 - Inter-cluster engagements to develop a holistic response on cross-cutting root causes of crime.

- gy.
- > Review of the National Crime Prevention Strategy.

Number of stolen/lost and illegal firearms recovered

- » Firearm Amnesty.
- » Intensified cordon-and-search and stop-and-search operations, including roadblocks.
- » Compliance inspections at security companies and gun shops.
- » Establishment of task teams to clear storage facilities.

Percentage of applications for new firearm licenses finalised within 90 working days

- » The development of a firearm application process flow, to expedite the finalisation of new firearm licenses, within 90 working days.
- » The acquisition of a new Firearms Control System.
- » The acquisition of a building for the CFR.
- » The completion of walk ways for 10 storage containers.

Furthermore, the Turnaround Plan for FLASH that was approved, on 16 July 2019 will be implemented to enhance the effective functioning of FLASH services. The Plan is based on the following pillars:

- » Organisational restructuring/building capacity.
- » Enhanced understanding and application of legislation.
- » Enhanced administration and enforcement of compliance to legislation.
- » Effective monitoring and evaluation.

Average national police reaction time to Charlie Complaints

- » Directives for the compilation of daily, weekly and monthly complaints status reports.
- » The implementation of the revised Rural Safety Strategy.
- » Weekly blue and white blue patrols.
- » The deployment of reservists during peak times.
- » The availability of serviceable vehicles.

Number of schools identified to implement the School Safety Programme

» Review of the School Safety Protocol.

Underperformance in the Crime Prevention Subprogramme will be further addressed, through the implementation of various strategies, including the Rural Safety Strategy (the reviewed strategy was launched, on 11 October 2019, in the Limpopo Province); the Integrated Sexual Offences and GBV Strategy (the pillars of the Strategy was revised, to be in line with the draft National Strategic Plan on GBVF 2020 – 2030 and an Integrated Sexual Offences and GBV Strategy is in the process of being developed for the JCPS Cluster); the Integrated National Youth Crime Prevention Strategy (the Strategy was finalised and is awaiting approval); the Community Policing Strategy (the Strategy was launched, in all provinces), together with the Community in Blue Concept (there are currently approximately 15 702 community patrollers across the country); the Municipal (Metropolitan) Police Service Collaboration Strategy (the Strategy was approved, on 19 November 2019); the Stabilisation and Normalisation Framework (a task team was established and an action plan was developed. Criteria/a blue print is to be finalised, by the end of September 2020 and thereafter, it will be tested in identified provinces); the Eyes and Ears Initiative (the initiative was piloted, in the Gauteng Province, in May 2019, the implementation plan and the Terms of Reference was approved, on 31 October 2019 and an Eyes and Ears Executive Committee was appointed); the Traditional Leadership Policy Framework (the framework was approved, piloted, in the Eastern Cape Province and has being rolled-out to four other provinces); the Anti-Gangsterism Strategy Implementation Plan (the Plan was approved and the implementation, is being monitored); and the Safer Cities Concept (a Safer Cities Summit was held, from 18 to 20 March 2020, a working group was established, on 4 July 2019, a Terms of Reference was approved, a draft Safer Cities Framework was developed and a new approach for the development and implementation of the Concept was approved. A dedicated project team will be appointed to attend to the implementation of the Concept at 10 identified pilot cities).

CHANGES TO PLANNED TARGETS

There were no changes to planned targets, in 2019/2020.

LINKING PERFORMANCE WITH BUDGETS

		2019/2020		2018/2019								
Subprogramme	Final appropriation	Actual expenditure	(Over)/ under expenditure	Final appropriation	Actual expenditure	(Over)/ under expenditure						
	R'000	R'000	R'000	R'000	R'000	R'000						
Crime Prevention	38 834 120	38 788 773	45 347	36 473 478	36 473 478	-						
Border Security	2 155 632	2 155 632	-	2 021 487	2 021 487	-						
Specialised Interventions	4 542 265	4 542 265	-	4 639 810	4 638 130	1 680						
Facilities	4 261 712	4 261 712	-	3 984 183	3 984 183	-						
Total	49 793 729	49 748 382	45 347	47 118 958	47 117 278	1 680						

SUBPROGRAMME EXPENDITURE

4.3 PROGRAMME 3: DETECTIVE SERVICES

PROGRAMME OVERVIEW

The purpose of the Detective Services Programme is to enable the investigative work of the South African Police Service, including providing support to investigators, in terms of forensic evidence and criminal records. The programme objective is to contribute to the successful prosecution of offenders by investigating, gathering and analysing evidence.

The Detective Services Programme comprises the following four subprogrammes:

Crime Investigations provides for detectives at police stations who investigate crimes, including crimes against women and children.

Specialised Investigations provides for the prevention, combating and investigation of national priority offences, including the investigation of organised crime syndicates, serious and violent crime, commercial crime and corruption.

Criminal Record Centre provides for effective and credible Criminal Record Centres, in respect of crime scene management or processing and provides criminal records and related information.

Forensic Science Laboratory funds Forensic Science Laboratories, which provide specialised, evidence-related technical analysis and support to investigators.

The Detective Service and Forensic Services Divisions, as well as the DPCI, are the joint custodians of Programme 3, as contained in the Strategic Plan and the APP of the SAPS. The Detective Service Division is responsible for the outputs of the Crime Investigations Subprogramme. The Forensic Services Division is responsible for the outputs of the Criminal Record Centre and the Forensic Science Laboratory Subprogrammes and the DPCI for the outputs of the Specialised Investigations Subprogramme. The performance of the DPCI is included in a separate section, at the end of Programme 3.

Tables 7, 8, 9 and 10 below, outline the actual performance for strategic performance indicators and annual performance indicators, against set targets for the subprogrammes under Programme 3. Tables 11 and 12 outline the actual performance for strategic performance indicators and annual performance indicators, against set targets for the DPCI.



strategic performance indicators, planned targets and actual achievements

SUBPROGRAMME: CRIME INVESTIGATIONS

Table 7: Actual performance against targets

Comment on deviation		Target not achieved.	The combined serious crime	category decreased, by	2,/3% or 45 833 less charges, in comparison with the previous	financial year. The crime	categories contributing to the	increase are contact crimes	and other serious crimes.	Murder attempted murder.	sexual assault, assault	common, fraud, attempted	robbery aggravated with a	firearm, common robbery,	attempted common	robbery, rape, attempted	burglary business, attempted	theft out off/from motor	vehicle, contact sexual	assault and attempted theft	(other) contributed to the	underperformance.	Complex cases resulted in	difficulty to identify suspects	(e.g. gang and public	violence, as well as domestic	violence-related incidents).
Deviation from planned target to	actual achievement 2019/2020	-1,08% points																									
Actual achievement 2019/2020		Detection rate of 36.17%	(751 720 from	a total of	serious crimes.																						
Planned target 2019/2020		37,25%																									
Actual achievement 2018/2019		Detection rate of 36.37%	(771 674 from	a total of	z i z i ouoj i u serious crimes.																						
Actual achievement 2017/2018		Detection rate of 35.97%	(747 890 from	a total of	serious crimes.																						
Actual achievement 2016/2017		Detection rate of 36.22%	(781 830 from	a total of	serious crimes.																						
Performance indicator		Detection rate for serious	crimes																								
Objective statement		Effective investigation	of serious	crime																							

Comment on deviation	The late reporting of cases by victims (lack of forensic evidence to link suspects to the crime).	Alcohol-related cases result in poor to no recollection of incidents, including crime scenes.	Crimes committed by minor offenders are becoming more prevalent, resulting in a slower turnaround time.	Turnaround time on the finalisation of a decision on case dockets.	Inability of complainants to identify suspects (e.g. due to intoxication, mental incapacity, disguised suspects).	Long outstanding Toxicology Reports (between one and 10 years).	Difficulty in tracing and arrest of unidentified and undocumented repeat offenders (forensic leads and linkages).	A shortage of specialised skills required to investigate fraud cases.
Deviation from planned target to actual achievement 2019/2020								
Actual achievement 2019/2020								
Planned target 2019/2020								
Actual achievement 2018/2019								
Actual achievement 2017/2018								
Actual achievement 2016/2017								
Performance indicator								
Objective statement	Effective investigation of serious crime							

Comment on deviation	Target achieved. The conducting of performance improvement and compliance inspections at identified underperforming police stations, to ensure that case dockets are fully investigated, which can be used by the NPA to proceed with the trial of an offender(s), on charge(s) linked to the case docket.
Deviation from planned target to actual achievement 2019/2020	8,92% points
Actual achievement 2019/2020	Trial-ready rate of 93.26% (363 899 from a total of 390 195) for serious crimes.
Planned target 2019/2020	84,34%
Actual achievement 2018/2019	Trial-ready rate of 89,92% (359 861 from a total of 400 217) for serious crimes.
Actual achievement 2017/2018	Trial-ready rate of 84,41% (322 217 from a total of 381 721) for serious crimes.
Actual achievement 2016/2017	Trial-ready rate of 84,21% (313 981 from a total of 372 835) for serious crimes.
Performance indicator	Trial-ready case docket rate for serious crimes
Objective statement	

168

ANNUAL PERFORMANCE INDICATORS PLANNED TARGETS AND ACTUAL ACHIEVEMENTS

SUBPROGRAMME: CRIME INVESTIGATIONS

Table 8: Actual performance against targets

Comment on deviation	Target not achieved. Offences within the contact crime category increased, by 0,72% or 4 442 more charges reported, in comparison with the previous financial year. Murder, attempted murder, sexual assault, assault common, attempted with a firearm, common robbery, attempted common robbery, attempted common robbery, rape and contact sexual assault contributed to the underperformance. Inability of complainants to identify suspects (e.g. due to intoxication, mental incapacity, disguised suspects). Long outstanding Toxicology Reports (between one and 10 years).
Deviation from planned target to actual achievement 2019/2020	-6,09% points
Actual achievement 2019/2020	Detection rate of 49,13% (395 255 from a total of 804 478).
Planned target 2019/2020	55,22%
Actual achievement 2018/2019	Detection rate of 50,58% (401 222 from a total of 793 213).
Actual achievement 2017/2018	Detection rate of 51, 12% (391 528 from a total of 765 846).
Actual achievement 2016/2017	Detection rate of 52,28% (407 349 from a total of 779 149).
Performance indicator	Detection rate for contact crimes
Objective statement	Effective investigation of serious crime

Comment on deviation	Difficulty in tracing and arrest of unidentified and undocumented repeat offenders (forensic leads and linkages).	Complex cases resulted in difficulty to identify suspects (e.g. gang and public violence, as well as domestic violence-related incidents).	The late reporting of cases by victims (lack of forensic evidence to link suspects to the crime).	Alcohol-related cases result in poor to no recollection of incidents, including crime scenes.	Crimes committed by minor offenders are becoming more prevalent, resulting in a slower turnaround time.	Turnaround time on the finalisation of a decision on case dockets.
Deviation from planned target to actual achievement 2019/2020						
Actual achievement 2019/2020						
Planned target 2019/2020						
Actual achievement 2018/2019						
Actual achievement 2017/2018						
Actual achievement 2016/2017						
Performance indicator						
Objective statement	Effective investigation of serious crime					



170

	•	

Comment on deviation	Target achieved. The conducting of performance improvement and compliance inspections at identified underperforming police stations, to ensure that case dockets are fully investigated, which can be used by the NPA to proceed with the trial of an offender(s), on charge(s) linked to the case docket.	Target not achieved. The total number of charges reported decreased, by 1,28% or 2 193 less charges, in comparison with the previous financial year. Murder, attempted rape, sexual assault and contact sexual assault and contact sexual assault contributed to the underperformance. Inability of complainants to identify suspects (e.g. due to intoxication, mental incapacity, disguised suspects). Turnaround time on the finalisation of a decision on case dockets. Long outstanding Toxicology Reports (between one and 10 years).
Deviation from planned target to actual achievement 2019/2020	9,15% points	-2,18% points
Actual achievement 2019/2020	Trial-ready rate of 92,94% (227 374 from a total of 244 635).	Detection rate of 72,92% (144 384 from a total of 198 012).
Planned target 2019/2020	83,79%	75,10%
Actual achievement 2018/2019	Trial-ready rate of 90,14% (213 702 from a total of 237 088).	Detection rate of 73,81% (147 933 from a total of 200 422).
Actual achievement 2017/2018	Trial-ready rate of 84,19% (190 017 from a total of 225 694).	Detection rate of 74.29% (143 638 from a total of 193 346).
Actual achievement 2016/2017	Trial-ready rate of 83,63% (183 087 from a total of 218 922).	Detection rate of 72,86% (150 007 from a total of 205 879).
Performance indicator	Trial-ready case docket rate for contact crimes	Detection rate for crimes committed against women 18 years and above (murder, attempted murder, all sexual offences, common assault and assault GBH)
Objective statement	Effective investigation of serious crime	

SOUTH AFRICAN POLICE SERVICE | ANNUAL REPORT 2019/2020

Comment on deviation	Target achieved. The conducting of performance improvement and compliance inspections at identified underperforming police stations, to ensure that case dockets are fully investigated, which can be used by the NPA to proceed with the trial of an offender(s), on charge(s) linked to the case docket.	Target not achieved. The total number of charges reported decreased, by 2,99% or 1 399 less charges, in comparison with the previous financial year. Inability of complainants to identify suspects (e.g. due to intoxication, mental incapacity, disguised suspects). Turnaround time on the finalisation of a decision on case dockets.
Deviation from planned target to actual achievement 2019/2020	10,79% points	-3,91% points
Actual achievement 2019/2020	Trial-ready rate of 92,99% (64 708 from a total of 69 584).	Detection rate of 66,14% (38 047 from a total of 57 529).
Planned target 2019/2020	82,20%	70,05%
Actual achievement 2018/2019	Trial-ready rate of 90,08% (63 631 from a total of 70 638).	Detection rate of 69, 19% (40 807 from a total of 58 975).
Actual achievement 2017/2018	Trial-ready rate of 83,56% (55 329 form a total of 66 215).	Detection rate of 69,90% (38 298 from a total of 54 786).
Actual achievement 2016/2017	Trial-ready rate of 82,11% (60 113 form a total of 73 211).	Detection rate of 69,91% (39 629 from a total of 56 684).
Performance indicator	Trial-ready case docket rate for crimes committed against women 18 years and above (murder, attempted murder, all sexual offences, common assault and assault GBH)	Detection rate for crimes committed against children under 18 years (murder, attempted murder, all sexual offences, common assault and assault GBH)
Objective statement	Effective investigation of serious crime	

SOUTH AFRICAN POLICE SERVICE | ANNUAL REPORT 2019/2020

(172

	•
)

Comment on deviation	Shortage of Forensic Social Workers not conversant in specific languages in certain provinces. Crimes committed by minor offenders are becoming more prevalent, resulting in a slower turnaround time.	Reports required by the CJS (Criminal Capacity, Intermediary Reports, Department of Social Development Reports and Cape Mental Health Reports), resulted in a slower turnaround time.	Children are easily intimidated by suspects and are, therefore, afraid to name the suspects, especially where suspects are relatives.	Target achieved. The conducting of performance improvement and compliance inspections at identified underperforming police stations, to ensure that case dockets are fully investigated, which can be used by the NPA to proceed with the trial of an offender(s), on charge(s) linked to the case docket.
Deviation from planned target to actual achievement 2019/2020				12,71% points
Actual achievement 2019/2020				Trial-ready rate of 91,36% (31 192 from a total of 34 142).
Planned target 2019/2020				78,65%
Actual achievement 2018/2019				Trial-ready rate of 86,12% (31 597 from a total of 36 688).
Actual achievement 2017/2018				Trial-ready rate of 80, 17% (27 580 form a total of 34 402).
Actual achievement 2016/2017				Trial-ready rate of 78,51% (29 681 from a total of 37 806).
Performance indicator				Trial-ready case docket rate for crimes committed against children under 18 years (murder, attempted murder, all sexual offences, common assault and assault GBH)
Objective statement	Effective investigation of serious crime			

73

Comment on deviation	Target achieved. Case dockets where the suspects are known/identified and the availability of forensic leads, such as fingerprints, are effectively investigated before the court process. Continuous engagement in case-flow management and Enhancement Efficiency Committee meetings for prompt decisions on contact- related cases, led to the successful detection of reported cases.	Target achieved. The conducting of performance improvement and compliance inspections at identified underperforming police stations, to ensure that case dockets are fully investigated, which can be used by the NPA to proceed with the trial of an offender(s), on charge(s) linked to the case docket.
Deviation from planned target to actual achievement 2019/2020	2,61% points	7,74% points
Actual achievement 2019/2020	Detection rate of 50,31% (64 886 from a total of 128 983).	Trial-ready rate of 94,99% (24 473 from a total of 25 764).
Planned target 2019/2020	47,70%	87,25%
Actual achievement 2018/2019	Detection rate of 49,81% (66 986 from a total of 134 483).	Trial-ready rate of 92.76% (22 842 from a total of 24 625).
Actual achievement 2017/2018	Detection rate of 48,06% (63 706 from a total of 132 564).	New performance indicator, in 2018/2019.
Actual achievement 2016/2017	New performance indicator, in 2017/2018.	New performance indicator, in 2018/2019.
Performance indicator	Detection rate for contact- related crimes	Trial-ready case docket rate for contact- related crimes
Objective statement	Effective investigation of serious crime	

Comment on deviation	Target achieved. Case dockets where the suspects are known/identified and the availability of forensic leads, such as fingerprints, are effectively investigated before the court process.	Increased linkages of fingerprints. Ensuring that all crime scenes are attended by the LCRC.	Linking suspects to outstanding cases. Increased use of CCTV	Target achieved. The conducting of performance improvement and compliance inspections at identified underperforming police stations, to ensure that case dockets are fully investigated, which can be used by the NPA to proceed with the trial of an offender(s), on charge(s) linked to the case docket.
Deviation from planned target to actual achievement 2019/2020	0,92% points			8,95% points
Actual achievement 2019/2020	Detection rate of 15,67% (92 459 from a total of 590 174).			Trial-ready rate of 93,80% (44 900 from a total of 47 869).
Planned target 2019/2020	14,75%			84,85%
Actual achievement 2018/2019	Detection rate of 15,51% (96 380 from a total of 621 412).			Trial-ready rate of 90,89% (43 316 from a total of 47 657).
Actual achievement 2017/2018	Detection rate of 14,74% (92 450 from a total of 627 103).			New performance indicator, in 2018/2019.
Actual achievement 2016/2017	New performance indicator, in 2017/2018.			New performance indicator, in 2018/2019.
Performance indicator	Detection rate for property- related crimes			Trial-ready case docket rate for property- related crimes
Objective statement	Effective investigation of serious crime			

•

75

Comment on deviation	Target not achieved.	The total number of charges reported decreased, by 4,36% or 19 465 less charges, in comparison with the previous financial year.	Fraud is the main contributing offence causing the underperformance. The number of charges increased with 35.	Inadequate specialisation in fraud-related investigations.	Investigations are delayed, due to statements required from external stakeholders.	This type of investigation is complex and requires skilled investigators.	Target achieved.	The conducting of performance improvement and compliance inspections at identified underperforming police stations, to ensure that case dockets are fully investigated, which can be used by the NPA to proceed with the trial of an offender(s), on charge(s) linked to the case docket.
Deviation from planned target to actual achievement 2019/2020	-0,90% points						8,61% points	
Actual achievement 2019/2020	Detection rate of 35.90%	(199, 120 from a total of 554 590).					Trial-ready rate of 93,36%	(67 152 from a total of 71 927).
Planned target 2019/2020	36,80%						84,75%	
Actual achievement 2018/2019	Detection rate of 36.16%	(207 086 from a total of 572 695).					Trial-ready rate of 88,06%	(80 001 from a total of 90 847).
Actual achievement 2017/2018	Detection rate of 36.15%	(200 206 from a total of 553 787).					New performance	indicator, in 2018/2019.
Actual achievement 2016/2017	New Derformance	indicator, in 2017/2018					New performance	indicator, in 2018/2019.
Performance indicator	Detection rate for other	serious crimes					Trial-ready case docket	rate for other serious crimes
Objective statement	Effective investigation	of serious crime						

SOUTH AFRICAN POLICE SERVICE | ANNUAL REPORT 2019/2020

(176

d d t	Target achieved. Focused investigations supported by established teams, specifically dealing with public protest action-related cases. The utilisation of video footage during public protest incidents assist in the identification and the apprehension of suspects.	Target achieved. The conducting of performance improvement and compliance inspections at identified underperforming police stations, to ensure that case dockets are fully investigated, which can be used by the NPA to proceed with the trial of an offender(s), on charge(s) linked to the case docket.
Deviation from planned target to actual achievement 2019/2020	2,21% points	9,63% points
Actual achievement 2019/2020	Detection rate of 46,91% (1 245 from a total of 2 654).	Trial-ready rate of 95,63% (1 334 from a total of 1 395).
Planned target 2019/2020	44,70%	86,00%
Actual achievement 2018/2019	Detection rate of 48,23% (1 626 from a total of 3 371).	Trial-ready rate of 92,81% (1 265 from a total of 1 363).
Actual achievement 2017/2018	Detection rate of 42,73% (1 235 from a total of 2 890).	Trial-ready rate of 86,36% (981 from a total of 1 136).
Actual achievement 2016/2017	Detection rate of 44,55% (1 308 from a total of 2 936).	Trial-ready rate of 84,07% (918 from a total of 1 092).
Performance indicator	Detection rate for criminal and violent conduct during public protests	Trial-ready case docket rate for criminal and violent conduct during public protests
Objective statement	Effective investigation of serious crime	

Comment on deviation	Target not achieved. The following police stations contributed to the underperformance: Alexandra, Durban Central, Empangeni, Harare, Hillbrow, Honeydew, Inanda, Ivony Park, Jeppe, Johannesburg Central, Khayelitsha, Kraaifontein, Mamelodi East, Mfuleni, Mitchells Plain, Nyanga, Park Road, Plessislaer, Pretoria Central, Rietgat, Tembisa and Witbank. Complex cases resulted in difficulty to identify suspects (e.g. gang and public violence, as well as domestic violence, as well as domestic violence to link suspects to the crime). Alcohol-related cases result in poor to no recollection of incidents, including crime scenes. Crimes committed by minor offenders are becoming more prevalent, resulting in a slower furnaround time.
Deviation from planned target to actual achievement 2019/2020	-6,85% points
Actual achievement 2019/2020	Detection rate of 30,80% (83 627 from a total of 271 515).
Planned target 2019/2020	37,65%
Actual achievement 2018/2019	New performance 2019/2020.
Actual achievement 2017/2018	New performance indicator, in 2019/2020.
Actual achievement 2016/2017	New performance indicator, in 2019/2020.
Performance indicator	Detection rate for serious crimes at the identified 30 high crime weight stations
Objective statement	Effective investigation of serious crime

(178

	•	

Comment on deviation	Turnaround time on the finalisation of a decision on case dockets.	Inability of complainants to identify suspects (e.g. due to intoxication, mental incapacity, disguised suspects).	Long outstanding Toxicology Reports (between one and 10 years).	Difficulty in tracing and arrest of unidentified and undocumented repeat offenders (forensic leads and linkages).	Target achieved. The conducting of performance improvement and compliance inspections at identified underperforming police stations, to ensure that case dockets are fully investigated, which can be used by the NPA to proceed with the trial of an offender(s), on charge(s) linked to the case docket.
Deviation from planned target to actual achievement 2019/2020					6,56% points
Actual achievement 2019/2020					Trial-ready rate of 93,48% (41 844 from a total of 44 762).
Planned target 2019/2020					86,92%
Actual achievement 2018/2019					New performance indicator, in 2019/2020.
Actual achievement 2017/2018					New performance indicator, in 2019/2020.
Actual achievement 2016/2017					New performance indicator, in 2019/2020.
Performance indicator					Trial-ready case docket rate for serious crimes at the identified 30 high crime weight stations
Objective statement	Effective investigation of serious crime	2			

79

Comment on deviation	Target not achieved. The following police stations contributed to the underperformance: Alexandra, Delit, Dobsonville, Durban Central, Eldorado Park, Empangeni, Harare, Hillbrow, Honeydew, Inanda, Ivory Park, Jeppe, Johannesburg Central, Kagiso, Khayelitsha, Kraaifontein, Mamelodi East, Mfuleni, Mitchells Plain, Moroka, Nyanga, Park Road, Plessislaer, Pretoria Central, Rietgat, Temba, Tembisa, Umlazi and Witbank. Inability of complainants to identify suspects (e.g. due to intoxication, mental incapacity, disguised suspects). Long outstanding Toxicology Reports (between one and 10 years). Difficulty in tracing and arrest of unidentified and undocumented repeat offenders (forensic leads and linkages).
Deviation from planned target to actual achievement 2019/2020	-19,04% points
Actual achievement 2019/2020	Detection rate of 36,92% (47 150 from a total of 127 711).
Planned target 2019/2020	55,96%
Actual achievement 2018/2019	New performance indicator, in 2019/2020.
Actual achievement 2017/2018	New performance indicator, in 2019/2020.
Actual achievement 2016/2017	New performance indicator, in 2019/2020.
Performance indicator	Detection rate for contact crimes at the identified 30 high crime weight stations
Objective statement	Effective investigation of serious crime



Comment on deviation	Complex cases resulted in difficulty to identify suspects (e.g. gang and public violence, as well as domestic violence-related incidents).	The late reporting of cases by victims (lack of forensic evidence to link suspects to the crime).	Alcohol-related cases result in poor to no recollection of incidents, including crime scenes.	Crimes committed by minor offenders are becoming more prevalent, resulting in a slower turnaround time.	Target achieved. The conducting of performance improvement and compliance inspections at identified underperforming police stations, to ensure that case dockets are fully investigated, which can be used by the NPA to proceed with the trial of an offender(s), on charge(s) linked to the case docket.
Deviation from planned target to actual achievement 2019/2020					4,56% points
Actual achievement 2019/2020					Trial-ready rate of 92,48% (26 676 from a total of 28 846).
Planned target 2019/2020					87,92%
Actual achievement 2018/2019					New performance indicator, in 2019/2020.
Actual achievement 2017/2018					New performance indicator, in 2019/2020.
Actual achievement 2016/2017					New performance indicator, in 2019/2020.
Performance indicator					Trial-ready case docket rate for contact crimes at the identified 30 high crime weight stations
Objective statement	Effective investigation of serious crime				

SOUTH AFRICAN POLICE SERVICE | ANNUAL REPORT 2019/2020

Comment on deviation	Target achieved.	Increased utilisation of the PIVA System.	Enhanced profiling of suspects.	Implementation of the Bail Defence Strategy.	Biweekly tracing operations conducted.	Purification of the list of wanted suspects.
Deviation from planned target to actual achievement 2019/2020	5,87% points					
Actual achievement 2019/2020	15,87% (7 139 from a total of	44 974).				
Planned target 2019/2020	10,00%					
Actual achievement 2018/2019	New performance	indicator, in 2019/2020.				
Actual achievement 2017/2018	New performance	indicator, in 2019/2020.				
Actual achievement 2016/2017	New performance	indicator, in 2019/2020.				
Performance indicator	Percentage reduction in	outstanding wanted	persons already circulated at	the identified 30 high crime weight stations		
Objective statement	Effective investigation	of serious crime				

SOUTH AFRICAN POLICE SERVICE | ANNUAL REPORT 2019/2020

182

strategic performance indicators, planned targets and actual achievements

SUBPROGRAMMES: CRIMINAL RECORD CENTRE AND FORENSIC SCIENCE LABORATORY

Table 9: Actual performance against targets

Actual Deviation Comment on deviation achievement from planned 2019/2020 target to actual 2019/2020	ų	85% 1,85% points Target achieved. 229 250	from a total of The implementation of affactive workflow processes	vious	conviction	generated within	15 calendar	ys.	itory	27,06% (98 238 -17,06% points Target not achieved.	110m a total of 22.0 27.0 27.0 27.0 27.0 27.0 27.0 27.0							
	cord Centre	96,85% (1029250	-					days.	Subprogramme: Forensic Science Laboratory				_					
Planned ent target 9 2019/2020	Criminal Re	95,00% original			generated	calendar	days	ys.	ensic Scien		exceeding							
Actual achievemeni 2018/2019	Subprogramme: Criminal Record Centre	98,22% (1 117 190	from a total of 1 137 4551	of original	previous conviction	reports	generated,	within 15 calendar days.	gramme: For	2,49% (10 609	110m a 101a	or 420 / / / J		(cotrice) cot	(entries) not	(entries) not yet finalised exceeding	(entries) not yet finalised exceeding prescribed	(entries) not yet finalised exceeding prescribed time frames.
Actual achievement 2017/2018	Subp	97,92% (1 185 210	from a total of 1 210 422) of	original previous	conviction reports	generated,	within 15	calendar days.	Subpro	1,12% (7 164	110m a 101al 01	avhihite (antriae)			not yet finalised, exceeding the	not yet finalised, exceeding the prescribed time	not yet finalised, exceeding the prescribed time frames.	not yet finalised, exceeding the prescribed time frames.
Actual achievement 2016/2017		97,89% (1 178 912	from a total of 1 204 3791	of original	previous conviction	reports	generated,	within 15 calendar days.		1,36% (9 849	110m a total	01 / 24 004) Care exhibite			(entries) not vet finalised	(eniries) nor yet finalised, exceeding	(entries) nor yet finalised, exceeding the prescribed	ternities) not yet finalised, exceeding the prescribed time frames.
Performance indicator		Percentage of original	previous conviction	reports	generated					Percentage	ot registered	(antriac)			the prescribed	the prescribed time frame	the prescribed time frame	the prescribed time frame
Objective statement		Improve the processing	of fingerprint searches and	maintenance	of criminal					Enhance the	processing of Ecremeic				(entries)	(entries)	(entries)	(entries)

ANNUAL PERFORMANCE INDICATORS PLANNED TARGETS AND ACTUAL ACHIEVEMENTS

SUBPROGRAMMES: CRIMINAL RECORD CENTRE AND FORENSIC SCIENCE LABORATORY

Table 10: Actual performance against targets



Comment on deviation		Target not achieved.	Procurement bids cannot be advertised without a	certificate confirming the availability of funds.	The operational/baseline	budget is inadequate,	resulting in procurement to be facilitated through the	quotation process.	Target achieved.	The implementation	of effective workflow	processes.	Close management of	production by managers.
Deviation from planned target to actual achievement 2019/2020		-11,25% points							9,67% points					
Actual achievement 2019/2020	ory	63,75% (122 609 from a total of	192 319), within 35 calendar	days.					79,67% (3 794	4 762), within 113	calendar days.			
Planned target 2019/2020	c Science Laborat	75,00% of routine case	exhibits (entries)	processed within 35 calendar davs					70,00% of	case exhibits	(entries)	processed within 113	calendar days	
Actual achievement 2018/2019	Subprogramme: Forensic Science Laboratory	71,92% (171 989 from a total of	239 123), within 35 calendar	days.					91,66% (5 034 from a total of	1 0 1 0 1 0 1 0 0 0 0 0 0 0 0 0 0 0 0 0	113 calendar	days.		
Actual achievement 2017/2018	Subpr	69,53% (164 946 from a total of	237 225), within 28 working	days.					75,30% (4 656	6 183), within 75	working days.			
Actual achievement 2016/2017		72,09% (170 909 from a total of	237 072), within 28 working	days.					71,84% (4 240 from a total of	5 902), within	75 working	days.		
Performance indicator		Percentage of routine	case exhibits (entries)	finalised					Percentage	case exhibits	(entries)	finalised		
Objective statement		Enhance the processing	of Forensic Evidence	case exhibits (entries)										

statement indicator	indicator achievement 2016/2017	achievement 2017/2018	Actual achievement 2018/2019	Planned target 2019/2020	Actual achievement 2019/2020	Deviation from planned target to actual achievement 2019/2020	Comment on deviation
Percentage of Ballistics	99,12% (34 327 from a total of	97,29% (17 821 from a total of	90,66% (14 213 from a total of	95,00% of IBIS case exhibits	84,64% (6 105 from a total of	-10,36% points	Target not achieved.
Intelligence (IBIS) case	34 631), within 28 working	18 318), within 28 working	15 677), within 35 calendar	(entries) finalised within	7 213), within 35 calendar days.		Procurement bids cannot be advertised without a
exmons (entries) finalised	aays.	days.	days.	so calenda days			certiticate contirming the availability of funds.
							The operational/baseline
							budget is inadequate,
							resulting in procurement to be facilitated through the
							quotation process.
Percentage of Biology DNA	of 87,62% (367 791 from a total of	95,16% (365 593 from a total of	79,58% (129 944 from a total of	80,00% of DNA intelligence	59,87% (29 152 from a total of	-20,13% points	Target not achieved.
Intelligence	419 765), within	384 182), within		case exhibits	48 694), within 63		Procurement bids cannot
(entries)			70 Caleriaar Aavs	(eniries) processed	caleriaai aays.		be davertised without a cartificate confirming the
finalised				within 90 calendar days			availability of funds.
							The operational/baseline
							resulting in procurement to
							be facilitated through the



SERVICE DELIVERY ACHIEVEMENTS

DETECTIVE SERVICE

~		
C Ke	ev focus	
	ey focus areas	
1		

- Manages and secures the investigation of crime at police station level.
- The effective and efficient investigation of crimes against women and children and the rendering of forensic social work support.
- The effective and efficient investigation of the movement of stolen vehicles crossing South Africa's borders and the conducting of operations relating to the repartriation of recovered vehicles.
- The effective investigation and detection of stock theft.
- The conducting of executive bilateral operations with SARPCCO member countries and internal disruptive operations targeting stolen vehicle routes to other SARPCCO member countries.
- The effective investigation of allocated/instructed case docket, including follow-home robberies.
- The effective investigation of commercial crime, organised crime and corruption, outside the mandate of the DPCI.
- The tracing of suspects circulated as wanted.
- Investigative support to members, tasked with investigations into the disappearance of persons.
- The effective investigation of occult-related crimes.
- The transmitting of tip-offs received through the Crime Stop Centre.

SUBPROGRAMME: CRIME INVESTIGATIONS

The detection of crime is the process that the SAPS undertakes, which extends from the time that the SAPS becomes aware of a crime and where a case docket is subsequently opened for investigation. This extends to the time that a suspect has been arrested and charged on the Crime Administration System (CAS)/ICDMS or the case docket has been closed off as unfounded or as withdrawn before court. This process will include the utilisation of recognised investigative aids and the services of other divisions, within the SAPS and role players. The calculation for the detection rate is the total number of charges referred to court (column 3), added to charges withdrawn before court (column 4), plus charges closed as unfounded (column 6), divided by the total number of charges reported (column 1) and brought forward (column 2), expressed as a percentage. A trial-ready case docket is a fully investigated case docket, whether it includes one or more charges (investigation finalised), which can be used by the NPA for the purpose of proceeding with a trial of an offender(s), on charge(s) linked to the case docket. Fully investigated, means that there is no outstanding information that requires further investigation by a detective and that all evidence (e.g. statements, specialist reports, etc.) has been obtained.

Performance management

Column 1	Column 2	Column 3	Column 4	Column 5	Column 6
Total number of charges reported	Charges brought forward	Charges to court	Charges withdrawn before court	Closed as unfounded/ false	Charges outstanding in court
(When an incident of crime is reported, a case is opened on the CAS and a unique CAS number is allocated to the case. However, a case docket may have more than one charge being investigated against an alleged offender/s. For this reason, more than one charge may be indicated on the Crime Management Information System).	(The number of charges that were carried forward from the previous year and where the investigation is still pending).	(The number of charges where an arrest was made and the suspect was sent to court, in that specific year. Arrest means the actual detention of the suspect or the issuing of a summons to appear in court).	(Charges sent to the NPA for a decision to be made whether to prosecute or not. Charges may be withdrawn for the following reasons: the victim is unwilling to continue with the case; the crime is trivial in nature; the prosecutor is of the opinion that there is no prospect of a successful prosecution; and witnesses/ complainants cannot be traced.	(When it is evident from the investigation that no offence has been committed, e.g., when it is alleged that goods have been stolen and the investigation proves that the goods were merely misplaced, the case docket is closed as unfounded/ false or is a civil matter).	(Refers to cases that are still on the court roll, but have not yet been finalised (e.g. outstanding investigation/ reports and/or court processes).

EFFECTIVE INVESTIGATION OF SERIOUS CRIME

The total number of charges reported for all serious crimes combined, decreased with 45 833 (2,73%), in comparison with the same period, in the 2018/2019 financial year. Property-related crimes decreased with 25 750 (5,17%), other serious crimes with 19 465 (4,36%) and contact-related crimes with 5 060 (4,30%). Contact crimes increased with 4 442 (0,72%). The detection rate decreased, by 0,20% to 36,17%. Contact crimes decreased, by 1,45% to 49,13% and other serious crimes, by 0,26% to 35,90%. Contact-related crimes increased, by 0,50% to 50,31% and property-related crimes, by 0,16% to 15,67%. The trial-ready case docket rate increased, by 3,34% to 93,26%. Other serious crimes increased, by 2,80% to 92,94% and contact-related crimes, by 2,23% to 94,99%.

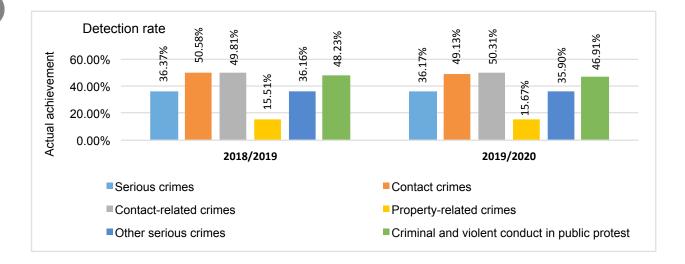
The total number of charges reported for contact crimes (crimes against the person), increased with 4 442 (0,72%), in comparison with the same period, in the 2018/2019 financial year. Robbery with aggravating circumstances increased with 4 174 (2,98%), assault common with 3 467 (2,14%), sexual offences with 841 (1,59%), murder with 450 (2,15%) and common robbery with 6 (0,01%). Assault GBH decreased with 4 239 (2,48%) and attempted murder with 257 (1,36%). The detection rate decreased, by 1,45% to 49,13%. Common assault decreased, by 2,17% to 70,68%, attempted murder, by 1,93% to 34,75%, murder by 1,67% to 19,27%, common robbery by 1,22% to 26,27%, assault GBH, by 1,12% to 75,86%, sexual offences, by 0,88% to 62,19% and robbery with aggravating circumstances, by 0,12% to 16,91%. The trial-ready case docket rate increased, by 2,80% to 92,94%. Sexual offences increased, by 4,12% to 90,40%, assault common, by 2,81% to 93,86%, attempted murder, by 2,68% to 91,25%, murder, by 2,62% to 92,02%, assault GBH, by 2,39% to 94,83%, robbery with aggravating circumstances, by 2,11% to 92,11% and common robbery, by 2,05% to 95,25%.

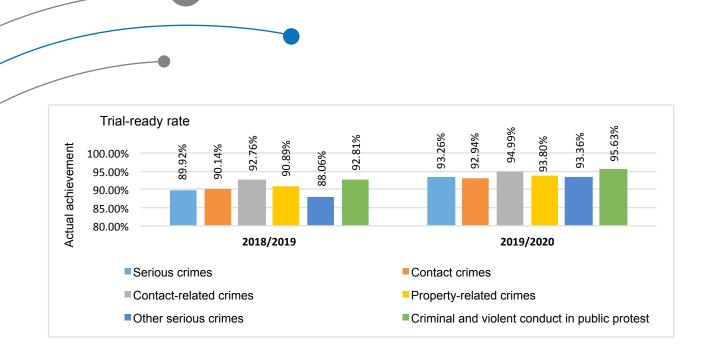
The total number of charges reported for contact-related crimes, decreased with 5 060 (4,30%), in comparison with the same period, in the 2018/2019 financial year. Malicious damage to property decreased with 4 765 (4,19%) and arson with 295 (7,12%). The detection rate increased, by 0,50% to 50,31%. Malicious damage to property increased, by 0,55% to 50,54%. Arson decreased, by 0,97% to 44,43%. The trial-ready case docket rate increased, by 2,22% to 94,99%. Arson increased, by 2,54% to 95,86% and malicious damage to property, by 2,22% to 94,94%.

The total number of charges reported for property-related crimes, decreased with 25 750 (5,17%), in comparison with the same period in the 2018/2019 financial year. Burglary (houses) decreased with 14 841 (6,72%), theft out off/from motor vehicle with 6 824 (5,45%), burglary (business) with 1 460 (2,05%), theft of motor vehicle and motor cycle with 1 411 (2,92%) and theft of all stock with 1 214 (3,77%). The detection rate increased, by 0,16% to 15,67%. Burglary (houses) increased, by 0,44% to 18,74%, theft of all stock, by 0,17% to 28,17%, burglary (business), by 0,10% to 16,49% and theft of motor vehicle and motor cycle, by 0,03% to 7,51%. Theft out off/from motor vehicle decreased, by 0,25% to 10,76%. The trial-ready case docket rate increased, by 2,91% to 93,80%. Theft of all stock increased by 4,74% to 95,21%, theft of motor vehicle and motor cycle by 4,55% to 86,30%, burglary (business), by 2,75% to 94,91%, burglary (houses), by 2,47% to 94,56% and theft out off/from motor vehicle, by 2,37% to 95,16%.

The total number of charges reported for other serious crimes, decreased with 19 465 (4,36%), in comparison with the same period, in the 2018/2019 financial year. Theft (other) decreased with 19 220 (6,37%) and shoplifting with 280 (0,47%). Fraud increased with 35 (0,04%). The detection rate decreased, by 0,26% to 35,90%. Fraud decreased, by 2,27% to 27,56%. Theft (other) increased, by 0,19% to 28,41% and shoplifting, by 0,04% to 99,81%. The trial-ready case docket rate increased, by 5,30% to 93,36%. Fraud increased, by 8,20% to 87,32%, theft (other), by 2,23% to 94,32% and shoplifting, by 2,04% to 95,88%.

The total number of charges reported for criminal and violent conduct in public protest, decreased with 675 (23,34%), in comparison with the same period, in the 2018/2019 financial year. The detection rate decreased, by 0,01% to 46,91% and the trial-ready case docket rate increased, by 0,03% to 95,63%.





Detection and trial-ready case docket rate for serious crimes and criminal and violent conduct in public protests

Crime		Total nu complain	Total number of complaints reported	σ	S	Total number of complaints incomplete	nber of ∖complet∉	4	% D(% Detection rate	ē	% Compl	% Complaints trial-ready	ready
caregory	18/19	19/20	Diff	% Diff	18/19	19/20	Diff	% Diff	18/19	19/20	% Diff	18/19	19/20	% Diff
					Contact c	Contact crimes (crimes against the person)	mes agair	ist the pe	rson)					
Murder	20 906	21 356	450	2,15%	37 741	41 118	3 377	8,95%	12 279 (20,94%)	12041 (19,27%)	-1,67%	28 771 (89,40%)	30 627 (92,02%)	2,62%
Attempted murder	18 927	18 670	-257	-1,36%	10 843	11 638	795	7,33%	10 919 (36,68%)	10 532 (34,75%)	-1,93%	10 653 (88,57%)	10 851 (91,25%)	2,68%
Robbery aggravating	139 916	144 090	4 1 7 4	2,98%	54711	53 898	-813	-1,49%	33 138 (17,03%)	33 477 (16,91%)	-0,12%	29 998 (90,00%)	31 292 (92,11%)	2,11%
Common robbery	51 860	51 866	6	0,01%	9 898	10 545	647	6,54%	16 976 (27,49%)	16395 (26,27%)	-1,22%	8 782 (93,20%)	9 052 (95,25%)	2,05%
Assault GBH	171 072	166 833	-4 239	-2,48%	20 124	20 630	506	2,51%	147 192 (76,98%)	142 212 (75,86%)	-1,12%	61 333 (92,44%)	66 100 (94,83%)	2,39%
Assault common	162 155	165 622	3 467	2,14%	26995	28 9 2 9	1 934	7,16%	137 787 (72,85%)	137 514 (70,68%)	-2,17%	35 922 (91,05%)	39 452 (93,86%)	2,81%
Sexual offences	52 957	53 798	841	1,59%	15108	15 485	377	2,50%	42 931 (63,07%)	43 084 (62,19%)	-0,88%	38 243 (86,28%)	40 000 (90,40%)	4,12%
Total	617 793	622 235	4 442	0,72%	175 420	182 243	6 823	3,89%	401 222 (50,58%)	395 255 (49,13%)	-1,45%	213 702 (90,14%)	227 374 (92,94%)	2,80%
				Ů	Contact-related crimes	Ited crime:	(crimes	against pr	roperty)					
Arson	4 1 4 5	3 850	-295	-7,12%	1 271	1 187	-84	-6,61%	2 459 (45,40%)	2 238 (44,43%)	-0,97%	1 370 (93,32%)	1 435 (95,86%)	2,54%
Malicious damage to property	113 618	108 853	-4 7 65	-4,19%	15 449	15093	-356	-2,30%	64 527 (49,99%)	62 648 (50,54%)	0,55%	21 472 (92,72%)	23 038 (94,94%)	2,22%
Total	117 763	112 703	-5 060	-4,30%	16 720	16 280	-440	-2,63%	66 986 (49,81%)	64 886 (50,31%)	0,50%	22 842 (92,76%)	24 473 (94,99%)	2,23%
						Property-r	Property-related crimes	mes						
Burglary (business)	71 222	69 7 62	-1 460	-2,05%	15 627	14967	-660	-4,22%	14 235 (16,39%)	13971 (16,49%)	0,10%	7 450 (92,16%)	8 031 (94,91%)	2,75%
Theft of motor vehicle and motor cycle	48 377	46 9 66	-1 411	-2,92%	32 741	29 520	-3 221	-9,84%	6 069 (7,48%)	5741 (7,51%)	0,03%	4 480 (81,75%)	4 743 (86,30%)	4,55%
Theft off/from motor vehicle	125 102	118 278	-6 824	-5,45%	19 866	20 350	484	2,44%	15 968 (11,01%)	14915 (10,76%)	-0,25%	5 744 (92,79%)	5 845 (95,16%)	2,37%
Theft of all stock	32 214	31 000	-1 214	-3,77%	5 376	5 335	-41	-0,76%	10 527 (28,00%)	10 237 (28,17%)	0,17%	3 057 (90,47%)	3 163 (95,21%)	4,74%
Total	497 885	472 135	-25 750	-5,17%	123 527	118 039	-5 488	-4,44%	96 380 (15,51%)	92 459 (15,67%)	0,16%	43 316 (90,89%)	44 900 (93,80%)	2,91%

SOUTH AFRICAN POLICE SERVICE | ANNUAL REPORT 2019/2020

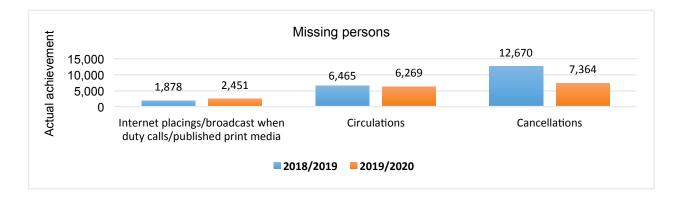
Crime Category		Total number of complaints reported	Total number of mplaints reported	7	CO	Total number of complaints incomplete	nber of complete		% D(% Detection rate	e	% Compl	% Complaints trial-ready	ready
	18/19	19/20	Diff	% Diff	18/19	19/20	Diff	% Diff	18/19	19/20	% Diff	18/19	19/20	% Diff
						Other se	Other serious crimes	es						
Theft (other)	301 816	282 596	-19 220	-6,37%	66 865	65 171	-1 694	-2,53%	104 042 (28,22%)	98.788 (28,41%)	0,19%	36 240 (92,09%)	33 745 (94,32%)	2,23%
Fraud	84 542	84 577	35	0,04%	59 163	62 277	3 114	5,26%	42 874 (29,83%)	40 475 (27,56%)	-2,27%	24 531 (79,12%)	12 795 (87,32%)	8,20%
Shopliffing	60 1 62	59 882	-280	-0,47%	147	87	-60	-40,82%	60 170 (99 <i>,</i> 77%)	59 857 (99,81%)	0,04%	19 230 (93,84%)	20 612 (95,88%)	2,04%
Total	446 520	427 055	-19 465	-4,36%	126 175	127 535	1 360	1,08%	207 086 (36,16%)	199 120 (35,90%)	-0,26%	80 001 (88,06%)	67 152 (93,36%)	5,30%
					AII	All serious crimes combined	imes com	bined						
Contact crimes	617 793	622 235	4 442	0,72%	175 420	182 243	6 823	3,89%	401 222 (50,58%)	395 255 (49,13%)	-1,45%	213 702 (90,14%)	227 374 (92,94%)	2,80%
Contact-related crimes	117 763	112 703	-5 060	-4,30%	16 720	16 280	-440	-2,63%	66 986 (49,81%)	64 886 (50,31%)	0,50%	22 842 (92,76%)	24 473 (94,99%)	2,23%
Property-related crimes	497 885	472 135	-25 750	-5,17%	123 527	118 039	-5 488	-4,44%	96 380 (15,51%)	92 459 (15,67%)	0,16%	43 31 6 (90,89%)	44 900 (93,80%)	2,91%
Other serious crimes	446 520	427 055	-19 465	-4,36%	126 175	127 535	1 360	1,08%	207 086 (36,16%)	199 120 (35,90%)	-0,26%	80 001 (88,06%)	67 152 (93,36%)	5,30%
Total	1 679 961	1 634 128	-45 833	-2,73%	441 842	444 097	2 255	0,51%	771 674 (36,37%)	751 720 (36,17%)	-0,20%	359 861 (89,92%)	363 899 (93,26%)	3,34%
				0	triminal an	Criminal and violent conduct in public protests	onduct in	public p	protests					
Public violence	2 892	2 217	-675	-23,34%	479	437	-42	-8,77%	1 626 (48,23%)	1 245 (46,91%)	-0,01	1 265 (92,81%)	1 334 (95,63%)	0,03

During 2019/2020, a total of 165 555 warrants of arrest for wanted persons were cancelled on the circulation system, compared to 186 985, in 2018/2019, a decrease of 21 430 or 11,46%. Most cancellations were, in the Gauteng (69 589), KwaZulu-Natal (35 072) and the Western Cape (12 195) Provinces.

A total number of 245 Detective Service Centres are implemented in the various provinces, from a total of 383 business units where Detective Service Centres are to be implemented. Most of these Centres are, in the Gauteng (96), KwaZulu-Natal (55) and the Eastern Cape (41) Provinces. These Centres are focused on providing a 24-hour service at police stations. All police stations in all the provinces have a Detective Unit, which provides this service, however, it is not available 24-hours. At police stations where there is no 24-hour service, police station members are placed on standby, to attend to cases that are reported after office hours.

A total number of 368 life sentences were secured for murder, rape, house robbery, kidnapping, business robbery and carjacking charges, against a total of 287 persons.

The Bureau for Missing Persons provides investigative support to members, tasked with investigations into the disappearance of person/s, including people being sought by loved ones, as well as by law enforcement agencies. This support includes the circulation of information and photographs of missing and wanted persons, as well as unidentified bodies, both internally to SAPS members, as well as nationally and internationally, via printed and electronic media and mediums, to the general public. The aim is to encourage communities to come forward with information that may assist investigating officers to find such persons or assist in the identification of bodies, if the identity of the deceased is unknown. The Bureau conducted 27 awareness projects, such as road shows and static displays, in order to educate the general public, especially children, on the missing person's phenomenon in South Africa and initiated 103 Yellow Notice alerts to locate a missing person globally. A total of 2 451 postings were done representing missing children and/or adults, whose information and photographs were placed on the SAPS Internet, MySAPS App, social media (SAPS Facebook, Twitter, and Instagram), newspapers, magazines, When Duty Calls and various television broadcasts. These postings are executed through distribution by various email addresses and do not include printing and distribution of information by private businesses. The end-user prints the poster of the missing person and displays it at his/her shop/place of business.



A total number of 342 requests were received for the broadcasting of wanted persons. A total of 78 were published in the media, e.g. newspapers/magazines and 342 were published on the SAPS Website.

The SAPS and social media giant, Facebook, joined hands to strengthen the tracing of missing children, through the use of the child abduction emergency alert platform, which is commonly known as the Amber Alert, aimed at activating and sending a message of a missing child on Facebook, including photographs and details to alert users to be on the lookout for the reported missing child. South Africa is the first country in Africa to receive this programme and the 23rd in the world. The Amber Alert is used for missing children under the age of 18 years only, when an investigator establishes that the child is at imminent risk of death or serious bodily harm. The South African Amber Alert was launched, on 30 January 2020 and since the launch a total number of seven Amber Alerts were published.

The "MySAPS" Application was launched, in October 2019, in Umlazi, in the KwaZulu-Natal Province. The application was developed by Vodacom SA and allow citizens to submit a crime tip-off anonymously to the SAPS' Crime Stop, via a smartphone. An Unstructured Supplementary Service Data (USSD) Application was also developed for feature phones with no internet access.

Crime Stop provided ongoing support in the investigation, solving and the prevention of crime. On receipt of tip-offs, through a share call number 08600 10111, the MySAPS Application/USSD or electronic media, it is transmitted to the relevant police station or investigating unit for the necessary attention. Successes and the value of the items, which were confiscated, are valuable to the SAPS, as it indicates the value of having this service available to the public. During 2019/2020, a total number of 156 879 in- and outbound calls were dealt with, which resulted in 48 arrests on 52 positive cases, including 18 arrests in 12 positive cases, as a result of tip-offs on the MySAPS Application. The value of items confiscated was R2 190 100.26. A total number of 25 awareness campaigns were conducted, to educate the community of the crime tip-off service, whereby the community can report criminals and their criminal activity while remaining anonymous.

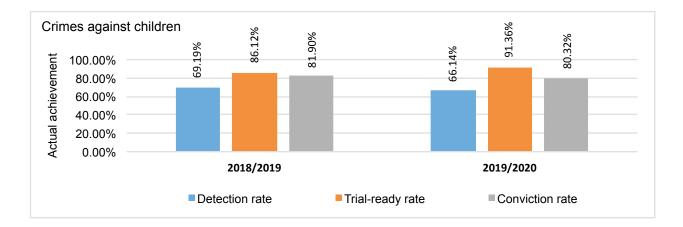
The Detective Service Helpline, launched in January 2016, continued to contribute to the solving of volumes of complex investigative enquiries. The helpline provides support to detectives in need of information about any aspect related to the investigation of crime. Detectives are encouraged to consult the Detective Helpline when in need of support to obtain the correct information during an investigation, to share best investigative practices, should they be in need of legal advice or support, with regard to official directives. The Detective Service Helpline received a total number of 70 enquiries.

Harmful occult-related crimes relate to human conduct that constitutes a crime, the modus operandi, which is related to or emanates primarily from any belief or ostensible belief, in an occult. The main objective of the Harmful Occult-Related Practices Section, is to ensure the effective investigation of harmful occult-related crimes; the prevention of harmful occult-related crimes; and the effective gathering, management, use and dissemination of information on harmful occult-related crimes investigation of the harmful occult-related crimes.

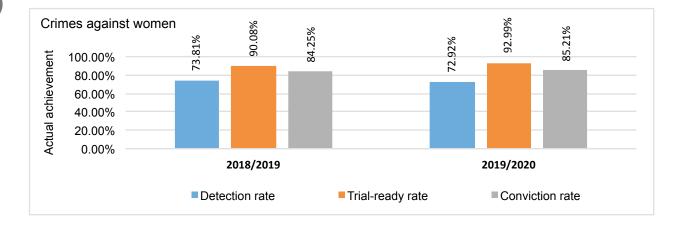
EFFECTIVE INVESTIGATION OF CRIMES AGAINST WOMEN AND CHILDREN

The total number of charges reported for crimes against children (persons younger than 18 years), decreased with 1 399 (2,99%), in comparison with the same period, in the 2018/2019 financial year. Sexual offences decreased with 1 186 (4,96%), attempted murder with 302 (24,34%), murder with

246 (21,47%) and assault GBH with 57 (0,65%). Assault common increased with 392 (3,36%). The detection rate decreased, by 3,05% to 66,14%. Assault common decreased, by 4,31% to 70,45%, sexual offences, by 3,78% to 64,34%, attempted murder, by 2,23% to 39,80%, murder, by 2,00% to 30,31% and assault GBH, by 1,78% to 77,83%. The trial-ready case docket rate increased, by 5,24% to 91,36%. Murder increased, by 5,99% to 90,32%, sexual offences, by 5,72% to 90,77%, attempted murder, by 4,77% to 90,08%, assault GBH, by 3,96% to 93,47% and assault common, by 2,79% to 92,69%.



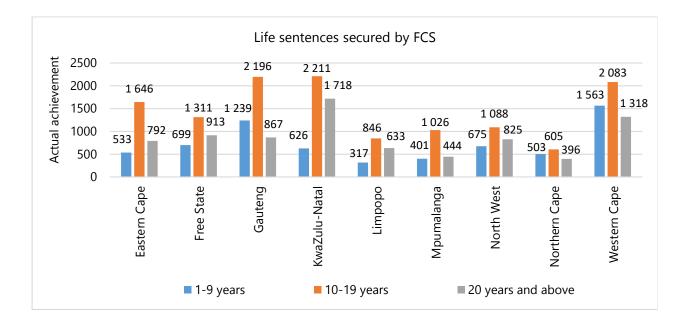
The total number of charges reported for crimes against women (persons older than 18 years), decreased with 2 193 (1,28%), in comparison with the same period, in the 2018/2019 financial year. Assault GBH decreased with 2 262 (4,21%), sexual offences with 685 (2,34%), attempted murder with 404 (11,95%) and murder with 149 (5,39%). Assault common increased with 1 307 (1,58%). The detection rate decreased, by 0,89% to 72,92%. Murder decreased, by 2,55% to 26,84%, assault common, by 1,80% to 77,34%, attempted murder, by 1,41% to 38,95% and assault GBH, by 0,78% to 81,97%. Sexual offences increased, by 0,87% to 60,73%. The trial-ready case docket rate increased, by 2,91% to 92,99%. Murder increased, by 3,78% to 92,30%, sexual offences, by 3,40% to 90,21%, assault common, by 2,69% to 94,23%, assault GBH, by 2,10% to 94,73% and attempted murder, by 1,65% to 91,36%.



SOUTH AFRICAN POLICE SERVICE | ANNUAL REPORT 2019/2020

A total of 1 203 awareness campaigns, were conducted countrywide, to educate learners at schools, churches and the general community concerning FCS-related crimes, aimed to encourage communities to report such crimes to the SAPS. Furthermore, FCS Units, countrywide, conducted a total of 7 497 suspect tracing operations, which resulted in a total of 11 227 arrests.

A total of 6 556 life sentences were secured for between 1-9 years, against a total of 1 339 accused, 13 012 life sentences for between 10-19 years, against a total of 870 accused and 7 906 life sentences for 20 years and above, against a total of 320 accused.



Forensic Social Work, refers to a specialised field of social work practice that is characterised by the social worker's primary functions of obtaining information from child victims of crime and presenting it in court. The Forensic Social Worker (FSW) acts as a neutral independent fact finder, who tests multiple hypotheses, through techniques that are legally defensible in court. The FSW acts as an expert witness to assist the court in making a just and fair decision. The FSW can explain inconsistencies in the child's disclosure, statement and testimony. In 2019/2020, a total number of 6 587 cases related to children. A total of 9 767 assessment sessions were conducted and 5 061 reports were compiled. A total number of 1 861 statements were obtained.

Detection and trial-ready case docket rate for crimes against women and children

,

	ybc	Diff		5,99%	4,77%	3,96%	2,79%	5,72%	5,24%		3,78%	1,65%	2,10%	2,69%	3,40%	2,91%
	al-rea	8		5	4	e,	2	5	5		<u>ຕ່</u>	-	0	0	ຕັ	3
	% Complaints trial-ready	19/20		1 754 (90,32%)	717 (90,08%)	4 894 (93,47%)	3 538 (92,69%)	20 289 (90,77%)	31 192 (91,36%)		4 037 (92,30%)	1 935 (91,36%)	19 702 (94,73%)	20 614 (94,23%)	18 420 (90,21%)	64 708 (92,99%)
	% Com	18/19		1 927 (84,33%)	1 028 (85,31%)	4 515 (89,51%)	3 375 (89,90%)	20 752 (85,05%)	31 597 (86,12%)		4 193 (88,52%)	2 336 (89,71%)	18 725 (92,63%)	18 897 (91,54%)	19 480 (86,81%)	63 631 (90,08%)
2020	ŧ	% Diff		-2,00%	-2,23%	-1,78%	-4,31%	-3,78%	-3,05%		-2,55%	-1,41%	-0,78%	-1,80%	0,87%	-0,89%
31 March	% Detection rate	19/20		705 (30,31%)	646 (39,80%)	7 733 (77,83%)	10 175 (70,45%)	18 788 (64,34%)	38 047 (66,14%)		1 797 (26,84%)	1 873 (38,95%)	45 974 (81,97%)	72 341 (77,34%)	22 399 (60,73%)	144 384 (72,92%)
Crimes against women and children (12 month data) – 1 April 2019 to 31 March 2020	% D	18/19	18 years)	853 (32,31%)	817 (42,03%)	7 998 (79,61%)	10 482 (74,76%)	20 657 (68,12%)	40 807 (69,19%)	nd older)	2 007 (29,39%)	2 104 (40,36%)	48 273 (82,75%)	72 681 (79,14%)	22 868 (59,86%)	147 933 (73,81%)
ata) – 1 Ap	0	% Diff	mes against children (Under the age of 18 years)	-4,55%	-2,70%	-4,24%	1,28%	1,00%	-0,38%	mes against women (Persons 18 years and older	0,37%	0,00%	0,17%	4,26%	-7,14%	-0,76%
2 month d	nber of ncomplete	DIFF	n (Under H	-68	-19	-54	30	64	-47	(Persons	15	0	ω	393	-633	-217
children (1	Total number of complaints incomplete	19/20	nst childre	1 426	684	1 221	2 379	6 488	12 198	nst women	4 080	1 833	4 652	9 61 1	8 238	28 414
men and «	ö	18/19	'imes agai	1 494	703	1 275	2 349	6 424	12 245	imes agai	4 065	1 833	4 644	9 218	8 871	28 631
against wo		% Diff	Crin	-21,47%	-24,34%	-0,65%	3,36%	-4,96%	-2,99%	Crir	-5,39%	-11,95%	-4,21%	1,58%	-2,34%	-1,28%
Crimes c	nber of s reported	DIFF		-246	-302	-57	392	-1 186	-1 399		- 149	-404	-2 262	1 307	-685	-2 193
	Total number of complaints reported	19/20		006	939	8 715	12 064	22 713	45 331		2 614	2 976	51 433	83 931	28 644	169 598
	U	18/19		1 146	1 241	8 772	11 672	23 899	46 730		2 763	3 380	53 695	82 624	29 329	171 791
	Crime	calegoly		Murder	Attempted murder	Assault GBH	Assault common	Sexual offences	Total		Murder	Attempted murder	Assault GBH	Assault common	Sexual offences	Total

SPECIFIC CRIME INVESTIGATIONS

During 2019/2020, a total number of 193 694 transactions were performed, by Vehicle Crime Investigation by the National Vehicle Information Control Centre. A total number of 3 166 transactions were finalised for investigating officers, who personally visited the centre, in order to verify circulated stolen vehicles and 5 040 transactions were performed to assist the 51 vehicle clearance offices. A total number of 100 845 circulations was approved to obtain final phase circulation status on the Circulation System (Vehicles).

In 2018/2019, 38 815 livestock (cattle, sheep and goats), with a cash value of R68 714 000.00 was stolen and 8 734, with a cash value of R15 939 550.00 was recovered. A total of 24 stock theft crossborder operations were conducted, during which 120 cattle, 17 sheep, 21 goats and eight horses were recovered.

A total number of 14 corruption, 17 fraud and five theft charges were investigated against 39 SAPS members and four members of the public. Charges which were investigated, included the submission of fraudulent medical certificates, defeating the ends of justice, fraudulent usage of fuel and bank cards, bribery (in order to release vehicles in SAPS 13 stores), the release of suspects in custody and falsification of informer claims. A total of 43 persons were found guilty, 19 persons were dismissed and one was suspended.

The approved Bail Defence Strategy was implemented, in 2019/2020. The purpose of the Strategy is to intensify and accelerate the integrated efforts to opposing bail in deserving cases.

	HIGHLIGHTS
Harmful Occult-related crimes	An African female was murdered, in the Limpopo Province and her body parts were removed. Four suspects were arrested and one was sentenced to life in prison. The case against the three other accused is still pending in High Court.
ul Occu crime	Six underage males were unlawfully circumcised, in the Eastern Cape Province. The victims were rescued by the SAPS and one suspect was arrested and was sentenced to six years in prison.
Harmf	An 18-year-old African male, in the Eastern Cape, was circumcised by an unregistered surgeon, without the consent of his parents. Two suspects were arrested for the unlawful act and were sentenced to two years in prison, suspended for three years.
gation	The complainant was robbed of his motor vehicle, his wallet and his cellular telephone, at gunpoint, by an unknown male, after parking his motor vehicle in the garage. The accused was convicted and sentenced to 20 years in prison for robbery with a firearm.
Crime Investigation	The complainant was approached by four unknown males, as he was dropping off his friend at her place. They were forced into the back seat of the vehicle at gunpoint, where after they drove with them demanding a bankcard pin number. After the suspects withdrew money the suspects drove around with the victims and dropped them off at a cemetery. The accused were sentenced to 15 years in prison, each.
Vehicle (The victim was approached by three unknown males as he parked his vehicle. He was forced out of the vehicle at gunpoint and his assailant demanded the vehicle keys. The suspects drove off with his vehicle. The suspects were arrested after they were found in possession of the robbed vehicle. The accused was found guilty on three counts (pointing with a firearm, carjacking and possession of unlicensed firearm) and sentenced to 33 years in prison.

Members spotted a vehicle with four male occupants and attempted to stop the vehicle. The occupants opened fire on the members, where after they retaliated and managed to stop the vehicle. The four occupants were arrested and three firearms, a Z88 pistol (with no serial number), a 45 calibre pistol (with no serial number) and a Smith and Wesson 28 special revolver and ammunition were seized. The vehicle was searched and a second set of number plates was found. After interviewing one of the suspects, it was established that he could be linked to previous airport following robberies. After a follow-up on the suspect's addresses, property belonging to victims of airport following robberies was found. A case was opened for the possession of stolen property. All suspects were illegal immigrants. Accused one was sentenced to 36 years in prison on six counts, accused two, to 35 years in prison on six counts, accused three to five years on three counts and accused four to 35 years on six counts.

The complainant was travelling from OR Tambo International Airport, to Houghton, to drop off his client. His motor vehicle was blocked by four unknown males armed with pistols and hammers. The vehicle's window was broken with a hammer after the complainant refused to open it. The complainant was hit, pulled from the vehicle and robbed. During the incident a shot was fired. The suspects ran away and the complainant realised that his client was shot by the suspects. The accused two was sentenced to 15 years in prison.

The complainant was travelling from Lanseria Airport with his family. As he entered the complex, he saw a white Mercedes Benz in the driveway. While waiting for the garage doors to open to park his vehicle, two unknown males ran towards them, armed with 9mm pistols. The family was robbed of various items, valued at R300 000.00, at gunpoint. The suspects were later linked to a case at Sandringham. The accused were sentenced to 13 years in prison.

The complainant arrived at his house with a taxi, from Lanseria Airport. As his wife opened the gate, a white Mercedes Benz entered the property with the occupants wearing police uniform. They instructed him to open the boot and robbed them of luggage and personal belongings, valued at R117 500.00. The suspects were later linked to the arrest made on a Sandringham case. Both the accused were sentenced to 13 years in prison.

A security officer was robbed of his firearm and a security company vehicle by a police member at gunpoint. The vehicle was recovered the same day. The member was found guilty and sentenced to nine years direct imprisonment.

The accused took a state vehicle from a SAPS garage and drove it for two weeks, in and around Bloemfontein. He attended an official competition after he was told not to make use of a state vehicle. Upon his return, he submitted a claim for a two weeks attendance to the competition, although the competition was only for one week. The member was found guilty and sentenced to five years direct imprisonment.

The accused demanded money from detainees, when issued with a notice to appear in court. The member was found guilty and sentenced to five years direct imprisonment.

Between 23 December 2018 and 2 January 2019, the accused pretended to be a police official and took R2 500.00 from the complainant to assist him to become a SAPS member. The accused was found guilty and sentenced to a fine of R12 000 or 12 months in prison.

Anti-Corruption

The accused attacked women, at Ngcuka Location, in Lady Frere, from April 2012 and May 2015. All six victims were raped and four of them were killed. The victims were found dead with some indication that they were raped with wounds around the neck and head. After raping one of the victims, wo survived, he asked her, her clan name. When she told him, he told her that he was not going to kill her, because they are from the same clan. The other survivor was hit with a stone and left behind. The murder and the rape of one of the victims assisted with the DNA linkage and the accused was arrested. He was found guilty of six counts of rape, four counts for murder and one count for attempted murder and was sentenced to four life sentences on all counts for murder, 105 years in prison for each count of rape and attempted murder.

The suspect gave a lift to a minor, who was on her way, to Zamdela, in the Free State. The suspect drove the car to a different location, where he tied the victim's hands with cello tape, closed her face with his hat and raped her. On other occasions the suspect gave lifts to women, who were on their way to Zamdela. He would then take them to his house, tie them with cello tape, rape them and take their belongings, by using force. On the last occasion, the suspect gave a lift to a victim, who was raped by a second suspect, where after he pushed the victim out of the moving car. The suspect was positively linked to all cases, through DNA linkage. The accused was found guilty on three counts of rape, three counts of common robbery, three counts, as well as 50 years in prison, including five years for each count of kidnapping and five years for attempted murder.

The accused terrorised, the area of Katlehong, between 2013 and 2015. The two men would sit in the streets and threaten their victims with a firearm. One would block the victim from the front and the other would point a firearm at the victim. They then instructed the victims to follow them and robbed them of cellular telephones and money in an open veld, where after they were raped by both men, without a condom. The accused were found guilty on 20 counts of rape, seven counts for armed robbery and four counts for the possession of an unlicensed firearm and were sentenced to 20 life sentences for rape, 105 years in prison on seven counts of armed robbery and 60 years in prison on four counts for the possession of an unlicensed firearm.

The suspect, a Mozambican national, terrorised innocent job seeking woman, in Durban, between 2016 and 2019. He would approach street vendors seeking their relatives, who were in need of domestic jobs. The street vendors would give him cellular telephone numbers or even call their relatives and friends with the hope that they would be employed. He would arrange to meet with his victims and board a taxi to the M19 highway, towards the Westville area. Upon reaching the highway, he took them into the bushes, which he claimed was a thoroughfare to the places of employment where he then raped and robbed them of their belongings. The suspect was linked through DNA, modus operandi and by victims, through identification parades. He was found guilty on 32 counts of rape, two counts for attempted rape and 27 counts for robbery and sentenced to 32 life sentences for all rape counts and 475 years in prison.

The suspect attacked young girls, under the age of 17 years. After meeting them in the street, he dragged them into the bushes and raped them. One of the victims was robbed of her cellular telephone and he escorted the last victim to his place. The suspect was arrested after the first case, in 2016 and was out on bail. A warrant of arrest was issued, since he did not appear in court. The investigating officer gave his contact details and photographs of the suspect to the community. After the last rape was committed, he was caught by the community who called the investigating officer. He was arrested and Buccal samples were sent to the FSL. The suspect was linked through DNA and modus operandi. The charge of robbery of the cellular telephone was withdrawn, due to insufficient evidence. The accused was sentenced to three life sentences on three counts of rape and a further 10 years in prison on one rape count.

The suspect was caught, after raping a woman outside a tavern, in 2016. After his arrest, DNA samples positively linked him to a string of other crimes. The victim, who led the police to the suspect, was outside the tavern on her telephone when he accosted her. He stabbed her with a knife on the forehead and dragged her to a toilet, where he raped her. During trial it emerged that he terrorised the community of KwaMhlanga, with kidnapping and raping, between 2012 and 2016. Four of the victims, who were living in the same area as the suspect, were repeatedly raped by him. The suspect was identified through DNA. He was found guilty on 24 counts of rape, kidnapping, attempted murder, robbery and assault GBH and was sentenced to 14 life sentences and 48 years in prison (five years each on four counts of kidnapping, two years each on four counts of assault GBH, five years for attempted murder and 15 years for robbery).

Family Violence, Child Protection and Sexual Offences

The suspect attacked women coming from taverns, to Phokeng. In one case the complainants came from a bar by foot, on their way to Phokeng, when they were approached by an unknown suspect, who threatened them with a toy gun and raped them both (the 1st victim was raped five times and the second victim three times) and robbed them of their cellular telephones. The second day the suspect raped two other victims, who were hiking from a pub, using the same modus operandi. The victims described the suspect's features to the investigating officer and was identified as the suspect who was wanted on another case. DNA results came back positive and he was arrested. The suspect, linked through modus operandi and DNA, was convicted on eight counts of rape and armed robbery and was sentenced to eight life sentences on all counts.

The accused broke into the house of the deceased, attempted to rape the mother and kidnapped the 23-month-old female baby when the family ran to seek help. The accused allegedly raped the deceased before he strangled her. He then mutilated the body of the deceased by cutting out her genitals with a sharp object, while she was still alive and threw her into the Vaal River. A heavy stone was tied to her leg, in order to keep her body from surfacing and she drowned as a result. The accused was arrested the same evening and the body of the deceased was found after four days of intensive searching. The suspect was convicted for rape, murder, attempted rape, housebreaking and theft, kidnapping, attempting to defeat the ends of justice and contravening a protection order. The accused was sentenced to two life sentences for rape and murder and 20 years and nine months in prison for attempted rape, kidnapping, burglary, for contravening a protection order and attempt to defeat the ends of justice.

It is alleged that the victim picked up the suspect because he was asking for a lift. While in the vehicle, the victim asked him for a place that sold drugs. On the way to the place where drugs were sold, they stopped by the garage and the suspect requested to drive the vehicle. The suspect then turned towards Mossel Bay and stopped next to the N2. When the victim went to the driver's seat the suspect grabbed her, threw her on the back seat and conducted oral sex. He ejaculated into her mouth where after she spat the semen onto the back seat of the car. He dragged her through a fence to a nearby tree while kicking her. He forced his hand into her vagina and tried to rape her again but did not succeed. He took a rope and tried to tie her by the neck, to the tree, but the rope was too short. He tied her hands and feet to a branch of a tree and left her there and drove off with her vehicle. She managed to untie herself and crawl to the road where she was nearly hit by a car. She lied next to the yellow line and was found by a truck driver who phoned the police. A case was opened, a identity kit was done and published in the newspaper and on social media. An informer spotted the suspect and reported it to the George Police Station. The suspect was arrested and gave a false name to the police. The investigating officer confirmed his real name with his mother, who lived, in Atlantis. The vehicle was found abandoned, in Gharies. The Vehicle Theft Unit, in Springbok conducted an investigation and lifted fingerprints belonging to the suspect. Swabs taken from an empty bottle which was found in the car, came back positive. An identification parade was conducted and the victim identified the suspect. The suspect was also linked with a rape case, in Colesberg, investigated by the De Aar FCS. The accused was found guilty on two counts of rape, theft of motor vehicle and giving a false name to the police and was sentenced to two life sentences on two counts of rape, five years in prison for theft of motor vehicle and 30 days in prison for giving a false name to the police.

FORENSIC SERVICES



- The conducting of fingerprint searches.
- Identifying and confirming previous convictions of suspects, in crimes being investigated.
- Crime scene and evidence management.
- The issuing of police clearance certificates.
- The rendering of an effective ballistic service, by examining firearm and tool marks.
- The rendering of an effective forensic analysis service, by applying the principles of physics, in terms of organic and inorganic matter or substances.
- The rendering of an effective question document examination service.
- The rendering of an effective biology service, by examining evidentary material of biological origin.
 - The rendering of an effective chemistry service, e.g. DNA.
 - Assistance in the investigation of fire and explosions.
- The presentation of forensic evidence in court.

SUBPROGRAMME: CRIMINAL RECORD CENTRE

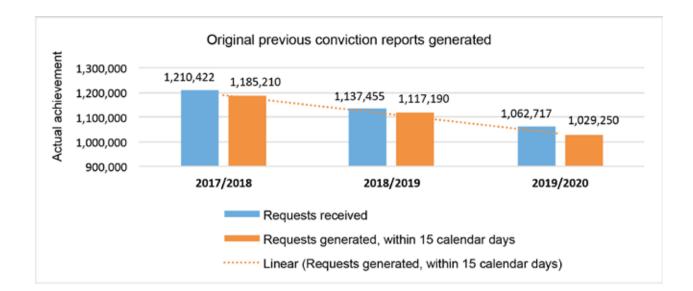
Forensic Services deals with the application of the knowledge and methodology of various disciplines of science to legal matters. It involves the use of multiple disciplines, such as physics, chemistry, biology and engineering for evidence analysis. Without the application of forensic science, criminals cannot be convicted unless an eyewitness is present. Thus, forensic services involves the collection, preservation and analysis of evidence suitable for prosecuting an offender in a court of law.

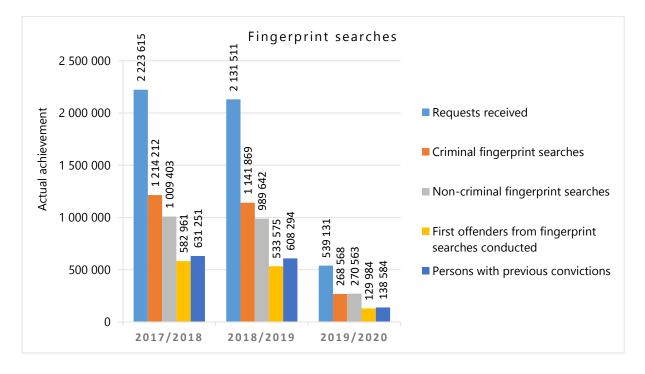
Policing plays a major role in the combating of crime in the community, both reassuring and assisting persons, affected by crime. Increasingly, crime investigation depends on the collection and processing of the analysis of physical forensic evidence for the exoneration of the innocent or the conviction of the perpetrator.

The Forensic Services Division, comprising the FSL, the Criminal Record Centre and Crime Scene Management and Quality Management, is an indispensable investigative aid in the investigation and resolution of crime. This is a highly regulated environment, which requires compliance to legislative imperative, focusing on the Criminal Law (Forensic Procedure) Amendment Act, 2010 (Act No 6 of 2010) and the Fingerprint Act and DNA Act, 2013 (Act No 37 of 2013). The accuracy and reliability of information provided by SAPS' Forensic Service, is crucial to the success of crime investigations and prosecution.

The SAPS is in the process of expanding its services to performing animal DNA analysis, to address the scourge of wildlife crime or endangered species; moreover, the implementation of the legislative imperatives (DNA Act and Fingerprint Act) have necessitated the increased provision of resources into the Forensic Services Division, such as human capital, physical resources, decentralisation of services, etc. in a continued endeavour to improve the turnaround time of the various services which are provided by this environment.

IMPROVE THE PROCESSING OF FINGERPRINT SEARCHES AND MAINTENANCE OF CRIMINAL RECORDS





The Criminal Record and Crime Scene Management processed 96,85% previous conviction reports within 15 calendar days, which is a 1,37% decrease, compared to the 2018/2019 achievement of 98,22%.

The number of requests for fingerprint searches decreased, by 74,71%, compared to 2018/2019. From the 539 131 requests received, 49,81% were for criminal fingerprint searches, in order to determine whether an individual has a criminal record and 50,19%, were non-criminal fingerprint

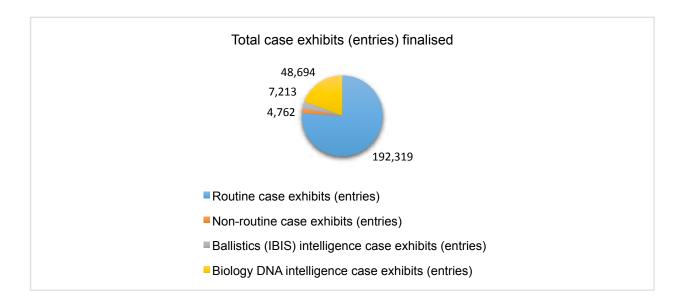
searches, such as in the case of applications for firearm licenses, professional driver's permits and pre-employment screening. From the 268 568 criminal fingerprint searches conducted, 48,40% were first offenders, who had no previous convictions recorded against them, whilst 51,60% resulted in previous convictions being identified and verified.

A further 108 532 requests were received for fingerprint searches related to firearm license applications, of which 86 803 or 79,98% were processed, within 15 calendar days.

SUBPROGRAMME: FORENSIC SCIENCE LABORATORY

ENHANCE THE PROCESSING OF FORENSIC EVIDENCE CASE EXHIBITS (ENTRIES)

The SAPS remains committed towards achieving the targets within the identified target time frames, as identified in the medium-term strategy towards the realisation of processing the different categories (routine case exhibits (entries), non-routine case exhibits (entries), priority case exhibits (entries) and intelligence case exhibits (entries)). During the period under review, the SAPS received a total number of 362 979 case exhibits (entries), compared to 426 797 case exhibits (entries), in 2018/2019. A total number of 252 988 or 69,69% case exhibits (entries) were finalised, in 2019/2020, compared to 423 570 or 99,24%, in 2018/2019. This is a decrease of 29,55%, resulting from the non-availability of buccal swaps, nationwide.



During 2019/2020, a total number of 122 609 or 63,75% routine case exhibits (entries) received, were finalised, within 35 calendar days, compared to 171 989 or 71,92% from a total of 239 123, during 2018/2019, a decrease of 5,78%.

The FSL achieved a 79,67% or 3 794 from a total of 4 762 completion rate, with regard to non-routine case exhibits (entries), within the planned turnaround time of 113 calendar days, compared to a 91,66% or 5 034 from a total of 5 492 completion rate, during the previous financial year. The performance decreased by 11,99%, compared to 2018/2019. Non-routine case exhibits (entries)

are mainly case exhibits (entries) that require research and/or extraordinary timely effort, thus consuming more time and resources to complete.

A total of 59,86% or 29 152 Biology Intelligence case exhibits (entries) were finalised, within the planned turnaround time of 90 calendar days, during the reporting period, compared to 79,58% or 129 944 from a total of 163 278 case exhibits (entries) finalised, during 2018/2019. The environment experienced a 19,72% reduction in performance.

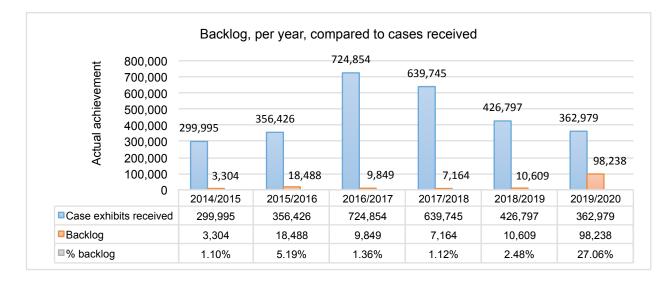
Performance of disciplines within the Forensic Science Laboratory

Discipline	Routine entries finalised for analysis	Routine entries analysed, within 35 calendar days
Ballistics Examination of firearms and tools, as well as the etching process to restore numbers that have been erased on firearms.	47 118	28 688 (60,88%)
Biology Analysis of evidentiary material of biological origin, e.g. body-fluids, hair and human tissue, with the aim of accomplishing the highest possible degree of human identification through forensic DNA analysis and microscopical comparison.	33 481	22 769 (68,00%)
Chemistry Analysis of substance, e.g. powders, tablets, liquids suspected of containing controlled pharmaceutical and/or illicit drugs.	82 904	45 168 (54,48%)
Questioned documents Analysis of questioned documents, e.g. handwriting, typewriting, forged signatures and counterfeit banknotes.	18 320	18 227 (99,49%)
Scientific analysis Analysis of organic and inorganic matters or substance, e.g. plastics, fuel, vegetable medicines, soil, gold, poison and primer residue.	7 297	4 559 (62,47%)
Victim Identification Centre	3 199	3 198 (99,96%)

The backlog of cases exhibits (entries) increased from 2,48%, to 27,06%, from 2018/2019, portraying a 24,58% increase. A total of 98 238 case exhibits (entries) are yet to be attended to. This surpasses the international norm of 10%, by 14,58%. Although progress in the reduction of the backlog was made in the past years, the current backlog statistics leaves less to be desired.

Status of the	backlog in	n the various	forensic	examination types
---------------	------------	---------------	----------	-------------------

Examination type	Financial year	Cases received	Backlog, as on 31 March 2019
Drug analysis	2014/2015	79 010	0
	2015/2016	87 724	3
	2016/2017	99 825	15
	2017/2018	106 449	64
	2018/2019	110 290	3
	2019/2020	103 623	1 472
Integrated Ballistic Identification System	2014/2015	24 998	0
	2015/2016	18 704	0
	2016/2017	33 688	0
	2017/2018	68 671	0
	2018/2019	61 362	0
	2019/2020	5	37
Scientific analysis	2019/2020	8740	232



The Criminal Law (Forensic Procedures) Amendment Act, 2013 (Act No 37 of 2013) (commonly referred to as the DNA Act) provides the required legal framework to perform forensic DNA examinations, in supporting the resolution of crime. The Act formally establishes the National Forensic DNA Database (NFDD), which consists of a number of indices containing forensic DNA profiles, which is derived from samples collected from different categories of persons and crime samples. The DNA Act makes provision for several safeguards and defines penalties, to ensure that forensic exhibit material and samples are collected, stored and used only for purposes related to the detection of crime, the investigation of an offence or prosecution.

Section 15AC of the Criminal Law (Forensics Procedures) Amendment Act, 2013 (Act No 37 of 2018) (commonly referred to as the DNA Act), requires that the National Commissioner of Police to report on the following, annually:

206

» the use of forensic DNA evidence in the investigation of crime;

- » the performance of the NFDD; and
- » disciplinary proceedings concerning forensic DNA matters.

The taking of buccal samples for prioritised Scheduled 8 offences, by detectives in the various provinces, from persons arrested and charged, is conducted, in terms of Section 36(D)(2) of the DNA Act, 2013. The compliance for taking buccal samples from arrested and charged persons is 9,6% (23 200 from a total of 241 755) in prioritised Schedule 8 offences.

Buccal samples analysed, from receipt	Within 30 calendar days	Qtr 1: 2019/2020: 66,50% (6 616 from a total of 9 949)
		Qtr 2: 2019/2020: 82,58% (4 215 from a total of 5 104)
		Qtr 3: 2019/2020: 22,25% (484 from a total of 2 175)
		Qtr 4: 2019/2020: 11,00% (276 from a total of 2 507)
Annual total: 2019/2020: 58,73% (1	1 591 from a total of 19 735	5)
Buccal samples analysed, from receipt at Case Reception	Within 30 calendar days	Qtr 1: 2019/2020: 69,66% (6 930 from a total of 9 949)
		Qtr 2: 2019/2020: 86,11% (4 395 from a total of 5 104)
		Qtr 3: 2019/2020: 22,67% (493 from a total of 2 175)
		Qtr 4: 2019/2020: 26,45% (663 from a total of 2 507)
Annual total: 2019/2020: 63,24% (1	2 481 from a total of 19 735	;)
Number of DNA cases, with matches (inclusions44) finalised		Total: 2018/2019: 8 993 cases
		Total: 2019/2020: 4 780 cases
Number of DNA serial case reports finalised		Total: 2018/2019: 2 306 cases
		Total: 2019/2020: 1 763 cases

The DNA Act, 2013 requires the provision of compelling reasons, as to why DNA samples received, are not analysed within 30 days from receipt and why the DNA casework was not completed within the annual operational performance targets. Furthermore, the Act requires that disciplinary measures must be taken and reported by the authorised officer responsible for Forensic Services, against the responsible persons for failure to comply with this requirement of the Act. Objective impossibility of discharging a legal duty is always a defence when the conduct required from a person is omission. The notion that the law cannot expect somebody to do the impossible is usually expressed by the maximum *lex non cogit ad impossibilia*, which "the law does not apply to what is impossible". DNA casework analysis on all cases received, can only be performed if adequate baseline funding is provided with the necessary contract vehicles to procure reagents and consumables.

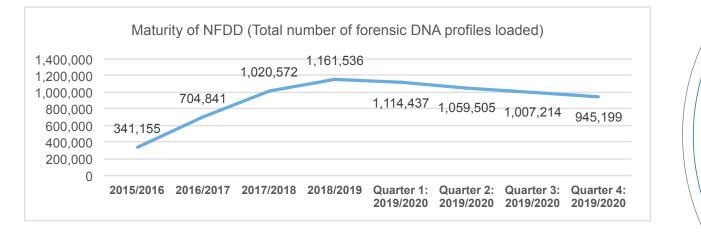
The most compelling reason for not meeting the targets, in relation to DNA analysis and making it difficult for the authorised person to take the necessary disciplinary steps against responsible persons, are the exceptional challenges, which were experienced, during 2019/2020, to procure the required consumables and reagents to perform forensic analysis. The maintenance and calibration of the equipment was also negatively impacted by this.

The NFDD is established, in terms of the Criminal Law (Forensic Procedures) Amendment Act, 2013 and is managed independently from DNA analysis, as required by the Act. Forensic DNA profiles derived from crime samples and buccal samples are loaded onto the various indices of the NFDD. The certification compliance to ISO9001 has been sustained, since 17 February 2017. Regular surveillance assessments/audits are conducted by the certification body to monitor continuous conformance to the Quality Management System.



Period	Number of profiles loaded on the NFDD	Number of profiles expunged on the NFDD
2016/2017	363 686	41 286
2017/2018	315 731	38 771
2018/2019	140 964	57 033
2019/2020	32 342	220 556

The size of the NFDD has decreased from 1 114 437, in the beginning of 2019/2020, to 945 199 forensic DNA profiles, at the end of the financial year. This decrease can be attributed to challenges with the adequate supply of buccal kits, the low compliance by detectives to collect the buccal samples and the increasing DNA backlog at the FSL. Thus, the expungement rate is higher than the loading rate of DNA profiles. The diagram below illustrates the size of the NFDD over the last few years, in particular, during the various quarters, of 2019/2020.



Forensic DNA investigative leads is the outcome of verified candidate DNA leads, identified from the comparison search conducted on the NFDD. Forensic DNA investigative leads provide investigators with information linking serial and multiple offenders to various crime scenes. The number of verified reported forensic DNA investigative leads (with cases linked), for 2019/2020, is depicted below:

Period	Linking of know persons (persons-to-crime)	Linking of unknown persons (crime- to-crime)
Quarter 1	2 448	548
Quarter 2	953	231
Quarter 3	941	356
Quarter 4	864	314
Total	5 206	1 449

It is noted that there is a significantly lower number of forensic DNA investigative leads reported, during 2019/2020, compared to previous years. This can be attributed to the low number of DNA analysis performed at the FSL (increasing backlog experienced, due to budget and procurement challenges) and the low number of buccal samples taken by detectives from persons arrested and charged for Schedule 8 offences, due to the challenges experienced with the availability of the buccal kits.

HIGHLIGHT

During October 2019, a serial rapist, burglar and cop killer was sentenced to 758 years in prison. The serial offender, namely; Bongani Lucky Masuku, was also given life sentences for 126 crimes that he had committed, between 2010 and 2018. His crimes included 35 counts of rape and a count of murder, for killing an off-duty police officer, on 7 January 2019. The accused worked as a bricklayer during the day. He was part of a syndicate that targeted homes, in Soshanguve, Tshwane, Winterveld, Itsoseng and Ikageng, near Potchefstroom. The accused, with his partners, in a gang, would enter the homes and take turns raping women and teenage girls, while robbing and assaulting their relatives. The victims were aged, between 14 and 27. The accused was described by the presiding officer as a violent predator. One of the victims had to undergo surgery because of the violent nature of the rape. As a result, she can no longer have children. Forensic investigative leads, together with good detective work, was instrumental in the identification of the perpetrator and resolution of these crimes that led to the successful conviction of the accused.

Regulation 12 of the supporting regulations to the DNA Act and the Policy on Investigating Serial Rape and Murder Casework, requires that the National Commissioner establishes and maintains dedicated units, in all provinces to follow-up on investigative leads. Furthermore, that every Provincial Commissioner must take the necessary measures and ensure that forensic investigative leads, are investigated and resolved. The number of outstanding cases for person-to-crime forensic DNA investigative leads that require follow-up and investigation, is 2 752.

The National Forensic Oversight and Ethical Board has been established, in terms of Section 15v of the DNA Act to perform oversight on the implementation of the DNA Act. The responsibilities of the Board, include monitoring the implementation of the Act; providing oversight over the processes relating to the collection, retention, storage, destruction and disposal of DNA samples; the retention and removal of forensic DNA profiles on the NFDD; conducting familial searches and the ethical, legal and social implications of the use of forensic DNA; and making proposals to the Minister on the improvement of practices, regarding the overall operations of the NFDD.



SOUTH AFRICAN POLICE SERVICE | ANNUAL REPORT 2019/2020

)9

DIRECTORATE FOR PRIORITY CRIME INVESTIGATION



STRATEGIC PERFORMANCE INDICATORS, PLANNED TARGETS AND ACTUAL ACHIEVEMENTS

SUBPROGRAMME: SPECIALISED INVESTIGATIONS

Table 11: Actual performance against targets

Comment on deviation	Target achieved. The increased capacity of investigating officers, as well as positively conducted 252A Operations ⁴⁶ . Focused consultation with the NPA to finalise the Prosecutor Guided Investigation on time, for the case to be on the court roll and adhering to prosecutors remarks to finalise the investigations. Continuous application of a multidisciplinary investigative approach and good stakeholder includes consultation with prosecutors during investigations.
Deviation from planned target to actual achievement 2019/2020	12,63% points
Actual achievement 2019/2020	89,63% (311 from a total of 347).
Planned target 2019/2020	77,00%
Actual achievement 2018/2019	82.37% (416 from a total of 505) trial-ready case dockets for fraud and corruption by individuals within the JCPS Cluster.
Actual achievement 2017/2018	74,15% (436 from a total of 588) trial-ready case dockets for fraud and corruption by individuals within the JCPS Cluster.
Actual achievement 2016/2017	79,47% (511 from a total of 643) trial-ready case dockets for fraud and corruption by individuals within the JCPS Cluster.
Performance indicator	Percentage of trial-ready case dockets for fraud and corruption within the JCPS Cluster
Objective statement	Reduce levels of fraud and corruption in the public and private sector, thereby improving investor perception, trust in and willingness to invest in South Africa

Comment on deviation	Target achieved. The increased capacity of investigating officers, as well as positively conducted 252A Operations. Focused consultation with the NPA to finalise the Prosecutor Guided Investigation on time, for the case to be on the court roll and adhering to prosecutors remarks to finalise the investigations. Continuous application of a multidisciplinary investigative approach and good stakeholder involvement, which includes consultation with prosecutors during investigations.
Deviation from planned target to actual achievement 2019/2020	22,72% points
Actual achievement 2019/2020	92,72% (140 from a total of 151).
Planned target 2019/2020	70,00%
Actual achievement 2018/2019	New performance indicator, in 2019/2020.
Actual achievement 2017/2018	New performance indicator, in 2019/2020.
Actual achievement 2016/2017	New performance indicator, in 2019/2020.
Performance indicator	Conviction rate for fraud and corruption within the JCPS Cluster
Objective statement	Reduce levels of fraud and corruption in the public and private sector, thereby improving investor perception, trust in and willingness to invest in South Africa

Comment on deviation	Target achieved. The increased capacity of investigating officers, as well as positively conducted 252A Operations. Focused consultation with the NPA to finalise the Prosecutor Guided Investigation on time, for the case to be on the court roll and adhering to prosecutors remarks to finalise the investigations. Continuous application of a multidisciplinary investigative approach and good stakeholder involvement, which includes consultation with prosecutors during investigations.
Deviation from planned target to actual achievement 2019/2020	30,00% points
Actual achievement 2019/2020	100% (426 from a total of 426).
Planned target 2019/2020	70,00%
Actual achievement 2018/2019	New performance indicator, in 2019/2020.
Actual achievement 2017/2018	New performance indicator, in 2019/2020.
Actual achievement 2016/2017	New performance indicator, in 2019/2020.
Performance indicator	Conviction rate for fraud and corruption within the Public Sector
Objective statement	Reduce levels of fraud and corruption in the public and private sector, thereby improving investor perception, trust in and willingness to invest in South Africa

SOUTH AFRICAN POLICE SERVICE | ANNUAL REPORT 2019/2020

Comment on deviation	Target achieved. The increased capacity of investigating officers, as well as positively conducted 252A Operations. Focused consultation with the NPA to finalise the Prosecutor Guided Investigation on time, for the case to be on the court roll and adhering to prosecutors remarks to finalise the investigations. Continuous application of a multidisciplinary investigative approach and good stakeholder involvement, which includes consultation with prosecutors during investigations.	Target achieved. Improved case docket evaluations resulted in the successful finalisation of investigations.
Deviation from planned target to actual achievement 2019/2020	28,00% points	1,15% points
Actual achievement 2019/2020	98,00% (49 from a total of 50).	98,1 <i>5</i> % (37 700 from a total of 38 409).
Planned target 2019/2020	70,00%	97,00%
Actual achievement 2018/2019	New performance indicator, in 2019/2020.	New performance indicator, in 2019/2020.
Actual achievement 2017/2018	New performance indicator, in 2019/2020.	New performance indicator, in 2019/2020.
Actual achievement 2016/2017	New performance indicator, in 2019/2020.	New performance indicator, in 2019/2020.
Performance indicator	Conviction rate for fraud and corruption within the Private Sector	Conviction rate for serious commercial crime-related charges
Objective statement	Reduce levels of fraud and corruption in the public and private sector, thereby investor perception, trust in and willingness to invest in South Africa	Specialised investigation of serious commercial crime-related charges

	•	

ANNUAL PERFORMANCE INDICATORS PLANNED TARGETS AND ACTUAL ACHIEVEMENTS

SUBPROGRAMME: SPECIALISED INVESTIGATIONS

Table 12: Actual performance against targets

Comment on deviation	Target achieved. The increased capacity of investigating officers, as well as positively conducted 252A Operations. Focused consultation with the NPA to finalise the Prosecutor Guided Investigation on time, for the case to be on the court roll and adhering to prosecutors remarks to finalise the investigations. Continuous application of a multidisciplinary investigative approach and good stakeholder involvement, which includes consultation with prosecutors during investigations.
Deviation from planned target to actual achievement 2019/2020	18,89% points
Actual achievement 2019/2020	88,89% (56 from a total of 63).
Planned target 2019/2020	70,00%
Actual achievement 2018/2019	Revised performance indicator, in 2019/2020.
Actual achievement 2017/2018	Revised performance indicator, in 2019/2020.
Actual achievement 2016/2017	Revised performance indicator, in 2019/2020.
Performance indicator	Percentage of trial-ready case dockets for fraud and corruption within the Public Sector
Objective statement	Reduce levels of fraud and corruption in the public and private sector ⁴⁷ thereby improving investor perception, trust in and willingness to invest in South Africa



Comment on deviation	Target achieved. The increased capacity of investigating officers, as well as positively conducted 252A Operations. Focused consultation with the NPA to finalise the Prosecutor Guided Investigation on time, for the case to be on the court roll and adhering to prosecutors remarks to finalise the investigations. Continuous application of a multidisciplinary investigative approach and good stakeholder involvement, which includes consultation with prosecutors during investigations.	Target not achieved. Witnesses in municipal fraud and corruption investigations are sometimes reluctant to come forward or hand over evidential material. Delays in the finalisation of forensic audit reports during investigations. Some delays in case dockets submitted to the NPA for decision, due to the high volume of cases.
Deviation from planned target to actual achievement 2019/2020	10,51% points	-1,21% points
Actual achievement 2019/2020	76,51% (127 from a total of 166).	63.79% (1 614 from a total of 2 530).
Planned target 2019/2020	66,00%	65,00%
Actual achievement 2018/2019	Revised performance indicator, in 2019/2020.	Trial-ready case docket rate of 74,37% (2 107 from a total of 2 833) for serious commercial crime-related charges.
Actual achievement 2017/2018	Revised performance indicator, in 2019/2020.	Trial-ready case docket rate of 70,04% (2 270 from a total of 3 241) for serious commercial crime-related charges.
Actual achievement 2016/2017	Revised performance indicator, in 2019/2020.	Trial-ready case docket rate of 66,43% (2 750 from a total of 4 140) for serious commercial crime-related charges.
Performance indicator	Percentage of trial-ready case dockets for fraud and corruption within the Private Sector	Percentage of trial-ready case dockets for serious commercial crime-related charges
Objective statement	Reduce levels of fraud and corruption in the public and private sectorthereby investor perception, trust in and willingness to invest in South Africa	Specialised investigation of serious commercial crime-related charges

Comment on deviation	Target achieved. Effective informer network maintained and a good working relationship with Crime Intelligence.
Deviation from planned target to actual achievement 2019/2020	10,00% points
Actual achievement 2019/2020	100% (24 from a total of 24, with 56 arrests).
Planned target 2019/2020	% 06
Actual achievement 2018/2019	Revised performance indicator, in 2019/2020.
Actual achievement 2017/2018	Revised performance indicator, in 2019/2020.
Actual achievement 2016/2017	Revised performance indicator, in 2019/2020.
Performance indicator	Percentage of identified clandestine laboratories dismantled with arrests
Objective statement	Reduce the levels of serious organised crime through the successful closure of serious organised crime project investigations

SOUTH AFRICAN POLICE SERVICE | ANNUAL REPORT 2019/2020

SERVICE DELIVERY ACHIEVEMENTS

The mandate of the DPCI is to prevent, combat and investigate national priority offences, focusing on serious organised crime, serious commercial crime and serious corruption.

In terms of Section 17D of the SAPS Act, 1995 (Act No 68 of 1995), the mandate of the DPCI is as follows:

- (1) The functions of the Directorate are to prevent, combat and investigate -
 - (a) National Priority Offences, which in the opinion of the National Head of the Directorate need to be addressed by the Directorate;
 - (Aa) Offences referred to in Chapter 2 and Section 34 of the Prevention and Combating of Corrupt Activities Act, 2004 (Act No 12 of 2004); and
- (2) If, during the course of an investigation by the Directorate; evidence of any other crime is detected and the National Head of the Directorate considers it in the interests of justice or in the public interest, he or she may extend the investigation so as to include any offence which he or she suspects to be connected with the subject of the investigation.

Notwithstanding the achievement of the eleven performance indicators, the following successes were also recorded over the reporting period:

- » A total of 2 445 arrests were effected, compared to 5 002, in 2018/2019, a decrease of 2 557 arrests.
- » Convictions amounting to 773 charges against accused were secured in court, compared to 2 139 charges, in 2018/2019.
- » Seizures with an estimated value of R9.53 billion, including narcotics, counterfeit goods, precious metals and wildlife, were realised. A total of 291 firearms, 341 179 rounds of ammunition were seized, as well as 677 explosives.
- » A Preservation and Forfeiture Order was issued for an amount of R4.9 million, vehicles and R374 876.21 was found in the bank accounts. Four vehicles, valued at R671 100.00, were forfeited to the State.

SUBPROGRAMME: SPECIALISED INVESTIGATIONS

REDUCE LEVELS OF FRAUD AND CORRUPTION IN THE PUBLIC AND PRIVATE SECTOR

The country is currently grappling with crippling effects of serious corruption and fraud and simply wants to see concrete action taken by the CJS, in response to the multitude of allegations of serious corruption⁴⁸, in both the public⁴⁹ and private⁵⁰ sectors, which have surfaced in the recent past. The reviewed DPCI organisational structure provides for the continued, thorough and responsive investigation of serious corruption in the public and private sectors and particularly within JCPS Cluster departments, which are at the frontline of the fight against crime in the country. The SAPS has, within the context of the JCPS Cluster input into the MTSF (2019-2024), prioritised interventions, relevant to the reduction of serious corruption in the private and public sectors, to guide planning and implementation within key JCPS Cluster departments over the medium-term.



Corruption⁵¹, being a clandestine activity, is, by its very nature, impossible to quantify yet its impact, economically and otherwise, is all too obvious. Efforts are continuing to strengthen the Anti-Corruption Task Team, as an effective Anti-Corruption structure, which has returned to its original mandate of managing complex corruption cases.

The trial-ready case docket rate for fraud and corruption by individuals within the JCPS Cluster, increased from 82,37% or 416 from a total of 505, in 2018/2019 to 89,63% or 311 from a total of 347, in 2019/2020, against the planned target of 77%, an increase of 7,26%. The conviction rate for fraud and corruption within the JCPS Cluster was 92,72%, in 2019/2020.

During the reporting period, a total number of 475 convictions were made, in both the public and private sectors, A conviction rate of 100% or 426 from a total of 426, was achieved in the public sector and 98,00% or 49 from a total of 50 in the private sector.

HIGHLIGHTS

Arrest of corrupt Police Officials: Lenasi

A police captain demanded and received an amount of R500.00 for computerised vehicle information, which includes vehicle identifiers. The aim was to purchase duplicate registration papers from the corrupt licencing officials. An operation was conducted under the authority of 252A of the Criminal Procedure Act, 1977. The captain was sentenced to eight years direct imprisonment, on 18 June 2019.

Arrest of corrupt Police Officials: Vosloorus

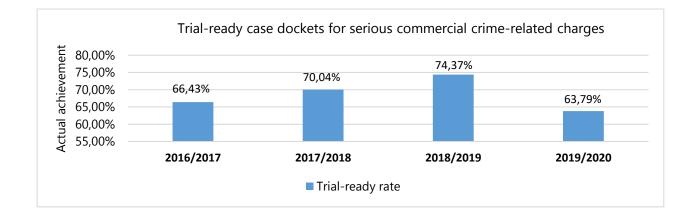
A police constable demanded and received an amount of R5 000.00 from an armed robbery accused, in order for him not to execute a warrant of arrest. An operation was conducted under the authority of 252A of the Criminal Procedure Act, 1977. On 23 January 2020, the constable was sentenced to 12 years in prison.

SPECIALISED INVESTIGATION OF SERIOUS COMMERCIAL CRIME

Serious commercial crime, in the context of the DPCI refers to serious fraud, forgery and uttering, theft, such as the theft of trust funds, commercial crime that is of such an extent or complexity that it requires the services of a chartered accountant or other specialist or extent during investigation and contravention of certain statutes relating to commercial crime (including statutes relating to, *inter alia*, companies, trust and close corporations long and short-term insurance, the counterfeiting of currency, the counterfeiting and illicit trade in counterfeit products and goods, intellectual property rights, banks and the banking industry, exchange control, estate agents) serious corruption and theft (such as the theft of trust funds). It further includes statutes relating to, *inter alia*, companies, trusts and close corporations, long and short-term insurance, the counterfeiting and theft (such as the theft of trust funds). It further includes statutes relating to, *inter alia*, companies, trusts and close corporations, long and short-term insurance, the counterfeiting of currency, the counterfeit products and goods, intellectual property rights, banks and the banking industry, exchange control, estate agents of currency, the counterfeiting and illicit trade in counterfeit products and goods, intellectual property rights, banks and the banking industry, exchange control, estate agents and computer-related or cyber-related crime, which include an element of corruption. Serious Commercial Crime refers to those cases investigated by the DPCI and is determined by the mandate of the DPCI.

During the 2019/2020 reporting period, the percentage of trial-ready case dockets for serious commercial crime related charges decreased, from 74,37% or 2 107 from a total of 2 833, in 2018/2019 to 63,79% or 1 614 from a total 2 530, in 2019/2020, a decrease of 10,58%, achieving the annual target of 65%. Counterfeit goods alone, with an estimated value of R151 365 810, was seized by Serious Commercial Crime Units. A total of 842 arrests were effected and 37 597 convictions⁵² were secured. The target for the trial-ready case docket rate for serious commercial crime-related charges was adjusted from 53%, in 2018/2019 to 65%, in 2019/2020, due to a threshold change

implemented by the NPA for cases to be trialled in Specialised Commercial Crime Courts. The value of the cases trialled in these courts were previously aligned with the threshold of the DPCI serious commercial crime investigations at R100 000.00, in 2019/2020, resulting in the trial of cases outside the NPA threshold in normal courts. Unfortunately, the impact of this threshold adjustment was more substantial than anticipated and the performance was 1,1% points under the target. The underperformance can be attributed to the complexity of serious commercial crime case dockets. There is ongoing consultation between the DPCI and NPA, to resolve the difference in the threshold for serious commercial crime cases.



HIGHLIGHTS

Eastern Cape: Humewood CAS 340/08/2009: Fraud and money laundering

Four accused committed fraudulent activities, in the Nelson Mandela Bay Municipality to the value of R19 722 000. Accused 1 attempted to recruit an employee to install spyware on the CASH Transaction System (CATS) and received money from main syndicate members (sentenced to 10 years in prison for fraud and five years for money laundering (concurrently effective 10 years in prison)). Accused 2, a former Deputy Director at the Salary Section, recruited an employee, who worked at budgets, at National Treasury, to install E-Blaster Spyware on the CATS, ensured that E-Blaster Spyware was purchased and received money (sentenced to 15 years for fraud, as well as money laundering for a period, not exceeding five years (concurrently effective 15 years)). Accused 3, a family member, who introduced the syndicate to the entity's employee, assisted in purchasing an E-Blaster Spyware and received money (sentenced to 15 years for fraud, as well as for money laundering, for a period not exceeding five years (concurrently effective 15 years)). Accused 4, associated to the main syndicate leaders, introduced the main syndicate member to the employees. The accused purchased airplane tickets with a beneficiary bank account card and also received money (sentenced to 15 years for fraud, as well as money laundering for five years, effective 15 years of which eight years must be served with the current 20 year sentence).

Eastern Cape: East London CAS 363/08/2017: Fraud

The accused acted as a traditional healer and mislead the victim into believing that her ancestors were going to give her a huge sum of money. The complainant was told to hand over her pension money to them and the ancestors will increase it to millions. Accused 1 and 2 was sentenced to six years in prison and accused 3, to 12 months in prison. The actual value of the transaction was R1 160 000.

Free State: Welkom CAS 475/09/2016: Fraud

During the period, 1 December 2009 to 31 December 2012, the SARS found that a business entity was granted various tenders from a municipality but submitted a nil Value Added Tax 201 Return (VAT201), for the period in question. Accused 1 was fined R200 000.00, totally suspended for five years, accused 2 was sentenced to eight years in prison, totally suspended for five years and was ordered to repay an amount of R648 168.22 compensation to SARS, accused 3 was sentenced to eight years in prison, totally suspended for five years and was ordered to repay an amount of R648 168.22 compensation to SARS, accused 3 was sentenced to eight years in prison, totally suspended for five years and was ordered to repay an amount of R648 168.22 compensation to SARS and accused 4 was sentenced to eight years in prison, totally suspended for five years. The value of the actual loss, was R1 292 694.

Free State: Bethlehem CAS 469/03/2018: Fraud and money laundering

he accused operated an investment business, namely; Umgabulo Investment, where clients invested money for different periods. During the period of their investment they never received any interest, as agreed. The accused was sentenced to eight years in prison, suspended for five years on count 1 and five years in prison, suspended for five years on count 2, on condition that the accused must pay back the complainants the said amount.



Free State: Brandfort CAS 99/11/2009: Fraud and Section 9 of the Proceeds of Crime Act, 1998 (Act No 121 of 1998)

The accused were employed at a furniture shop, in Brandfort, as sales officials. From 10 October 2008 to 3 December 2008, the accused fraudulently created fictitious/false purchase agreements, in order to obtain the stock mentioned on the agreements, for personal gain. As a result, their employer was prejudiced and suffered a total loss of R308 223. Case dockets were registered and handed over to the Serious Commercial Crime Unit, in Bloemfontein, for further investigation. The accused was arrested and charged, on 28 May 2015 and was sentenced, on 16 March 2020. Accused 1, 3 and 4 were convicted for fraud (counts 1 to 55) and Sec 9 of the Prevention of Organised Crime Act (POCA), 1998 (Act No 121 of 1998) (count 56) and sentenced to five years in prison, in terms of Section 276 (1) (i) of the Criminal Procedure Act, 1977 (Act No 51 of 1977), on fraud charges and three years in prison, suspended for four years, on the POCA charge. The actual value was R308 223.

Free State: Ladybrand CAS 228/12/2017: Fraud and money laundering

The accused was employed at Standard Bank and he issued himself with bank cards and linked it to four client accounts. He transferred money between the accounts and made withdrawals of different amounts, over a period of time. He also transferred money to friends and family members for their personal use. The actual value was R636 000. The accused was convicted, on 20 February 2020.

KwaZulu-Natal: Pietermaritzburg CAS 678/11/2015: Fraud: Money laundering

It was alleged by Department of Cooperative Governance and Traditional Affairs (COGTA) that the Department was the victim of an alleged fraud, to the value of R7.5 million, which was meant for the Ingwe Municipality, on 13 November 2015. On 25 November 2015, COGTA became aware that the funds for Ingwe didn't reflect in the municipalities' bank account. The funds to Ingwe were supposed to be for the construction of a community service centre. On inspection of the payment voucher and all supporting documents, it was discovered that the details of Ingwe's bank account was changed, from a Standard Bank account to an First National Bank account. It was confirmed with Ingwe that they hadn't changed their bank account details or given anyone permission to change the bank account details and they last changed their account details, in June 2014. Accused 1 was found guilty, on 19 July 2018 and sentenced to 12 years direct imprisonment, on 26 February 2019. Accused 2's bail was withdrawn and he was placed in custody until sentencing for fraud and money laundering. The accused was sentenced, on 5 December 2019 to 15 years in prison for fraud and 10 years in prison for money laundering. The sentences are to run concurrently. The date of conviction, was 8 October 2019.

Western Cape: Worcester CAS 801/06/2018: Fraud, Money laundering

The accused, while being employed, during the period 2014 and 2018, at an Attorney's law firm, misrepresented 486 transactions in the financials of the company to be paid to clients, who held funds in trusts, whereas she transferred the funds to bank accounts held in her name. Value (prejudice = R4.6 million). On 6 February 2020, the accused was found guilty on 385 counts of fraud (all counts taken together for sentence). The accused was sentenced to nine years in prison, in terms of Section 276(1)(b) of the Criminal Procedure Act, 1977 (Act No 51 of 1977), read with Sec 51(3)(a) of the Criminal Law Amendment Act, 1997 (Act No 105 of 1997).

Western Cape: Cape Town Central CAS 1279/10/2016: Fraud, Money laundering

During November 2016, an investigation revealed that two individuals and five Close Corporations were involved in a scheme to obtain undue VAT refunds from SARS. The evidence indicates that the individuals and entities, referred to below, have committed or participated in various tax-related offences. They defrauded SARS, between 2002 and 2015, to the value R110 million actual loss and R440 million potential loss. Both suspects were detained, at the Cape Town Police Station, on 24 November 2016 and appeared in the Cape Town Magistrate Court, on 25 November 2016. During a search and seizure operation conducted at four premises, documents and electronic devices, confirming the commission of the offences, were seized. The matter is still under investigation. However, the evidence gathered implicates the individual's involvement in the scheme. On 21 February 2020, the accused in this matter appeared at the High Court and were convicted as follows, after a Section 105A plea and sentence agreement: Accused 1 was convicted, in respect of all 487 counts and sentenced to 17 years in prison and accused 2 was convicted, in respect of all 487 counts and sentenced to 16 years in prison.

REDUCE THE LEVELS OF SERIOUS ORGANISED CRIME

Serious Organised Crime Units investigate national priority offences, through serious organised crime project investigations. These crimes include the killing of police officials, CIT robberies, narcotics, non-ferrous metals, theft of copper cables, dealing in abalone, money laundering, fraud, gang-related murder, wildlife trafficking, illegal trade in tobacco products, corruption, forgery, car and truck hijacking, dealing in stolen property, cultivation of hydroponic cannabis and illegal drug production, as well as crimes regulated by the Prevention and Combating of Corrupt Activities Act, 2004 (Act No 12 of 2004) and the POCA,1998 (Act No 121 of 1998). In 2019/2020, 70% of registered serious organised crime project investigations were successfully closed, depicting an increase of 25,17%, from 44,83%, reported in 2018/2019.



Illicit drug laboratories are linked directly to the organised crime outcome in the NDP, 2030 and MTSF (2019-2024). The dismantling of clandestine drug laboratories has been designed to address serious organised crime, linked to organised criminal groups that are manufacturing illicit drugs that are in high demand, at national and international levels. A clandestine drug laboratory is a premises utilised for the illegal production of drugs, through the utilisation of precursor chemicals, equipment and natural products. It must be noted that the cultivating of cannabis plants is not a clandestine drug laboratory. However, the production of cannabis by-products or the cultivating of cannabis in a hydrophobic facility (hothouse) is classified as a clandestine drug laboratory.

The identification of a clandestine drug laboratory can be done by the Crime Intelligence Division or by means of an enquiry docket or through day-to-day investigation. An identified clandestine drug laboratory is dismantled when the precursor chemicals, equipment and natural products utilised for the illegal production of drugs has been disassembled and confiscated and can no longer be used for the production of drugs.

An arrest related to an identified clandestine drug laboratory, refers to the arrest and charging of a suspect that is linked to a specific identified clandestine laboratory/s, before the dismantling operation, either during the operation or because of further investigation after the dismantling operation. One suspect can be linked to more than one identified clandestine drug laboratory. Although more than one arrest can be executed for each identified clandestine drug laboratory, the indicator relates to the arrest of suspects and not number of suspects arrested, per clandestine drug laboratory.

The SANEB successfully identified and dismantled 24 clandestine laboratories, resulting in an achievement of 100% and the arresting of 56 suspects. A total number of 1 467 arrests were effected and 482 convictions were secured by Serious Organised Crime Units.

Drug type	Arrests	Weight	Quantity	Value
Cocaine	23	30,225 kg	12	R19 568 713.30
Cocaine Rock	13	3,704 kg	2 132	R539 896.17
Dagga	32	862,175 kg	508	R2 200 011.92
Cannabis Oil	1	0,005 kg	1 (0,170 litre)	R53 300.00
Medication	6	675,000 kg	2 702	R1 156 220.00
Hydroponic dagga	4	1 902,220 kg	Measured in weight	R3 459 596.00
Ecstasy	0	0,073 kg	865	R49 484.75
Heroine	30	107,364 kg	16 454	R28 694 187.41
Heroine capsules	22	0,050 kg	50 915	R1 542 125.00
LSD	0	6,000 kg	2	R200.00
Mandrax tablets	37	70,000 kg	746 365	R51 344 468.10
Chemicals	8	10,828 kg	Measured in weight	R803 400.00
Crystal Meth (Tik-Tik)	32	73,470 kg	82	R38 995 630.00
Ephedrine	6	15,400 kg	Measured in weight	R1 770 000.00
КНАТ	4	350,502 kg	Measured in weight	R363 640.00
CAT	30	48,514 kg	Measured in weight	R2 821 500.00
Laboratories	56	4 864 619,922 kg	51 933 (+50 000 litre)	R317 462 420.00
Total				R470 825 317.65

Drug seizures



Serious Organised Crime Project Investigations relates to the successful closure of registered serious organised crime project investigations, aimed at an organised criminal group or groups committing serious crime, in an organised fashion. All serious organised crime project investigations are registered on the Organised Crime Thread Management System and is inclusive of all projects registered by any component within the DPCI. During a serious organised crime project investigation, the application of covert and overt investigation techniques is allowed for the gathering of evidence against members of organised criminal groups. The predetermined objectives of a serious organised criminal group; arresting and prosecuting targeted members of criminal groups; and ensuring the forfeiting of assets, which were obtained through illicit activities.

A serious organised crime project investigation is successfully closed only when all the predetermined objectives (100%) of the investigation have been achieved. A total number of 10 serious organised crime project investigations were closed, during 2019/2020. Of these, seven were closed successfully, calculating a 70% successful closure rate, resulting in the non-achievement of the 72% target. During the financial year, two investigations were closed and converted into major investigations, as early analysis confirmed that the registered projects could be more effectively investigated, by means of a major investigation. A total number of 13 active serious organised crime project investigations were carried over, from the 2018/2019 financial year and 33 new projects were registered during the year, resulting in 46 projects that were under investigation, in 2019/202020. The remainder of the projects will be carried over for further investigation, in the 2020/2021 financial year.

HIGHLIGHTS

KwaZulu-Natal: Fraud and contravention of the Bank Act, 1990 (Act No 94 of 1990)

The founder and director of a Pietermaritzburg-based investment company, known as Supreme National Stock Holdings, was arrested for alleged fraud and contravention of the Bank Act, 1990, committed between June 2019 and November 2019. It is alleged that the accused lured potential clients to make the deposits to purchase horse and trailer trucks, to be used for the transporting of coal to generate monthly returns for the investors. Approximately R500 million was deposited into the company account and no returns were paid to some of the investors.

KwaZulu-Natal: Municipal fraud and corruption

Nine suspects, attached to Ethekwini Municipality, including a company known as New Development, were arrested on allegations of fraud and corruption, in relation to a 2016 R208 million, Durban Solid Waste Tender, where service providers were allegedly paid huge amounts of monies, even though they did not render any service.

KwaZulu-Natal:Kidnapping

A prominent Pinetown-based business woman was kidnapped, in Witbank, for 162 days, where four suspects demanded a ransom of R140 million. Three luxury vehicles worth R3 million and a firearm was seized.

Free State: Fraud and corruption

The National Clean Audit Task Team has arrested a 53-year-old Dihlabeng Municipality manager and a security company owner, for committing fraud and corruption, between August 2016 and November 2018, amounting to over R35 million.

Limpopo: Tender irregularities

Two Correctional Deputy Directors, attached to the Kutama Senthumule Correctional Facility, were arrested for tender irregularities and money laundering for more than R10 million. An additional suspect was arrested for allegedly overpricing services, in return for gratification, amounting to over R2.3 million.

Western Cape: Fraud

A 65-year-old was arrested by the Serious Commercial Crime Investigation Team, for fraud worth more than R4.7 million, where the Department of Arts and Culture allocated funds for the upgrading, following an application to upgrade the Ray Alexander Simons Memory Centre Buildings, in Gugulethu. The former project manager, at Elgablox, allegedly misappropriated the funds, by making transfers to persons and or entities that were not related to the upgrading of the buildings. These transactions were carried out, between 23 March and 2 May 2014.

KwaZulu-Natal

A 37-year-old man was arrested after heroin, worth an estimated R4 million, was seized in his luxurious Ballito residence, just outside Durban. In another incident, a suspect was arrested and charged for dealing in Crystal Meth, with a value of R2.7 million, concealed in a spare wheel.

KwaZulu-Natal

Group Wreck International Non-Ferrous (Pty) Ltd, represented by the director, was convicted, for contravening the International Trade Administration Act, 2002 (Act No 71 of 2002), on 22 October 2019. The accused attempted to export two containers of copper, valued at R3 340 000.00, by hiding it as scrap metal and submitted a false declaration. During the process, the accused attempted to evade custom duties on these containers, as he did not have the necessary permit to export the copper.

Eastern Cape: Robbery

Three suspects were sentenced by the East London Regional Court to 10, 25 and 30-years direct imprisonment, respectively, for a robbery, which occurred at the Capitec Bank, in East London, in 2016, where security guards were robbed of their firearms and a cash estimate of R1.6 million.

Mpumalanga: Fraud and money laundering

Five suspects were arrested for alleged fraud and money laundering offences, committed between 2013 and 2014, whereby Eskom allegedly incurred losses estimated at R1.3 million.

Gauteng: Impersonating a police official and extortion

A 30-year-old former police officer, who is serving a 15 year sentence for several armed robberies, at the Kgosi Mampuru II Correctional Centre, was arrested for impersonating a police official and extortion. A 40-year-old suspect, who also impersonated a senior investigator, was also arrested.

PROVIDING SPECIALISED INVESTIGATIVE SUPPORT TO PREVENT, COMBAT AND INVESTIGATE CYBERCRIME

The successful investigation of cyber-related crime investigative support case files, supports the outcome in the NDP, 2030 and MTSF (2019-2024) associated with ensuring an effective response to cybercrime. The percentage of specialised cyber-related crime investigative support case files successfully investigated, relates to the successful provisioning of an investigative report on the investigation of specialised cyber-related crime investigative support case files, within a predetermined period. Cyber-related crime refers to internet-related fraud and/or an incident contravening the Electronic Communications and Transactions Act, 2002 (Act No 25 of 2002). The content of the investigative report on the investigation of cybercrime case files enables the detection, prevention, combating and/or investigative support is finalised (successfully completed) when an investigative report has been finalised and the case file has been closed. Successfully finalised does not imply that a positive link to a crime was detected.

In 2018/2019, 26 cyber support files were not finalised and carried over, to the 2019/2020 financial year. During 2019/2020, an additional 65 cyber support files were received, resulting in 91 cyber support files for investigation, during the reporting cycle. Of the 73 that were finalised, 80,22% or 73 from a total of 91 was achieved, against a target of 55%, a 27,22% overachievement. The target was adjusted downwards, for 2019/2020, as the software licences used for the investigation of cyber support files, were due to expire, thus, impacting negatively on performance. The impact of expired software licences were, however, lower than expected. An increased number of cases were finalised, during the last quarter of the financial year, which can be contributed to high priority COVID-19-related cases assigned to the Cybercrime Unit. The investigation of these cases was of such a nature that it could have been investigated and finalised in a short period.

The average period it took to finalise cases brought forward from the previous financial year, was 342 days, whilst new cases, for the 2019/2020 financial year took an average of 61.5 days. This is of importance, as a time dimension has been included, as a measure, in 2020/2021, in an effort to improve on the turnaround time in the finalisation of the cyber support files.

The 18 cases not finalised in the reporting cycle, has been carried over to the 2020/2021 financial year, for investigation.

The Cybercrime Unit of the DPCI is assisted by the provisions of the Electronic Communications Transaction Act, 2002 (Act No 25 of 2002), which mandates the provision of the Cybercrime Bill.

HIGHLIGHTS

Sasolburg CAS 146/07/2019

The suspect was arrested with a point of sale device. A report was submitted, by Captain Verster, with regard to slips printed with the device. The prosecutor did not want to enrol the case, as the expert report was outstanding. The device was handed over to the Digital Forensic Investigation Unit and a report was submitted, with regard to the compromised device. The device contained magnetic card detail. The suspect was sentenced, on 4 September 2019 for the contravention of Section 45 or the Regulation of Interception of Communications and Provision of Communication-related Information Act, 2002 (Act No 70 of 2002) to five years in prison.

Groot Brakriver CAS 69/06/2016

The accused was sentenced to two life sentences and a further 18 years in prison on each of two robbery charges. Captain Nigrini worked under extreme pressure, on a short notice and after hours, to provide the High Court, in Mosselbay with a report regarding the forensic analysis of a computer and cellular telephones found in the possession of the accused. The fact that Captain Nigrini was prepared to consult at night, after driving from Cape Town, is a testimony to her hard work and dedication. Captain Nigrini's work contributed hugely in providing evidence that the laptop belonged to the deceased and connected the accused with other stolen property. Captain Nigrini's evidence was critical, in that it linked the accused with a person named "Tsokolo", the person who received the electronic transfer during the robbery. The Honourable Justice Sher thanked Captain Nigrini in an open court and demonstrated the court's appreciation for her commitment, skill and expertise.

Mannenberg CAS 185/02/2018

The defence provided video footage that created an *alibi* for the accused, at the time of the murder, for which he was being trailed. Captain Morris was requested to view the footage, with regards to the authenticity, thereof. The video clip caused the State to doubt its case. Captain Morris provided an expert opinion on CCTV footage, in the Cape High Court. Captain Morris's testimony related to the possibility that someone could possibly have tampered with the system, concerning the dates before recording. Captain Morris assisted the prosecutor during the cross-examination of the defence's expert. His testimony was accepted and the accused was found guilty.

Through interventions like the National Clean Audit Task Team under the Hawks, the DPCI is adamant about cleaning up our municipalities, so they can fulfil their primary mandate – not to adjudicate tenders, but to deliver services to our people. Some of the results includes, but is not limited to, a total of 49 arrests made recently, in Ethekwini, the City of Tshwane, Nala and Dihlabeng Municipalities. These interventions and investigations resulted in assets valued at R51 million being restrained. To ease the cost of doing business, larger urban municipalities will radically enhance the reliability, quality and availability of basic infrastructure services, improve their land use management processes and ensure the coordinated management of urban transport and housing. In line with our objective to restore, not just investor confidence, but regain the trust of our citizens, we have intensified the fight against corruption across government.

Commercial Crime: Number of cases received, arrests, convictions and values

Crime description		Cases received	þ		Arre	sts/First c	Arrests/First appearances				Convictions	SU	
	Number	Value (R)	Value (R)		Number		Value (R)	e (R)		Number		Value (R)	(R)
		Actual	Potential	Cases to court for the first time	SA Ciłizen	Non- Citizen	Actual	Potential	Cases	Counts	Accused	Actual	Potential
Internet-related fraud	96	62 024 777	0	11	18	0	170 000	0	2	5	Ω	542 088	0
Fraud with counterfeit credit cards	14	108 199	27 192	12	12	κ	102 930	33 721	e	e	n	2 250	0
Fraud with stolen credit cards	5	22 000 000	0	0	0	0	0	0	0	0	0	0	0
Fraud with counterfeit debit and petrol cards	e	15 830	0	3	2	0	197 000	0	5	6	5	75 623	0
Counterfeiting of foreign currency (Prevention of Counterfeiting of Currency Act, 1965)	-	0	0	-	σ	0	0	0	0	0	0	0	0
Counterfeiting of local currency (SA Reserve Bank Act, 1989)	5	109 500	0	6	l	0	1 750 109 500	0	2	2	7	0	0
Fraud with stolen cheques	6	125 600	3 587 231	6	6	0	0	0	0	0	0	0	0
Fraud with cloned and counterfeit cheques	5	2 399 000	0	1	1	0	1 246 500	0	0	0	0	0	0
Advance Fee Fraud (419 fraud)	28	70 328 540	0	4	4	-	0	0	0	0	0	0	0
Black dollar fraud scams	2	0	0	0	0	0	0	0	0	0	0	0	0
Kiteflying	11	4 928 559	0	0	0	0	0	0	-	12	-	273 756	0
Other fraud	2 098	9 933 099 602	1 332 525 891	469	571	31	2 070 696 460	23 175 151	258	23 807	431 247	456 650 797	10 250 565
Theft	317	710 703 772	8 514 806	89	95	2	54 263 853	2 147 360	31	1 609	24	50 811 942	126 600
Forgery and uttering	41	126 861 328	12 500	8	8	0	158 666 626	0	4	404	2	1 700 000	0
Prevention and Combating of Corrupt Activities Act, 2004 (Specify section of PRECCA (3 to 21)	35	307 596 459	190 000	n	16	0	13 495 81 5	0	0	0	0	0	0

Crime description		Cases received	þ		Arres	sts/First a	Arrests/First appearances				Convictions	ons	
	Number	Value (R)	Value (R)		Number		Value (R)	e (R)		Number		Value (R)	e (R)
		Actual	Potential	Cases to court for the first time	SA Ciłizen	Non- Citizen	Actual	Potential	Cases	Counts	Accused	Actual	Potential
Section 2 of the POCA, 1998	0	0	0	l	l	l	0	0	0	0	0	0	0
Section 4 of the POCA, 1998	2	13 427 770	3 000 000	3	2	l	9 000 000	0	7	7	0	0	0
Section 5 of the POCA, 1998	0	0	0	0	0	0	0	0	0	0	0	0	0
Section 6 of the POCA, 1998	0	0	0	0	0	0	0	0	0	0	0	0	0
Exchange Control Regulations aa (Section 9 of Currency and Exchanges Act, 1933)	0	0	0	7	¢.	0	23 405 835	0	0	0	0	0	0
Insolvency Act, 1936	1	403 944	0	1	1	0	5 274 300	0	0	0	0	0	0
Companies Act, 2008	26	717 705 557	11 559 197	8	8	0	35 000 000	0	0	0	0	0	0
Close Corporations Act, 1984	0	0	0	0	0	0	0	0	0	0	0	0	0
National Credit Act, 2005	16	377 393	0	17	19	2	98 470	0	15	733	15	2 273	0
Magistrate's Court Act, 1944	0	0	0	1	1	0	25 000	0	0	0	0	0	0
Merchandise Marks Act, 1941	0	0	0	0	0	0	0	0	0	0	0	0	0
Counterfeit Goods Act, 1997	139	26 7 62 483	51 536 357	41	26	26	62 726 050	23 253 846	27	9229	27	11 822 272	50 350 830
Attorneys Act, 1979 (Act No 53 of 1979)	19	17 786 438	0	2	2	0	0	0	l	5	5	54 087	0
Banks Act, 1990 (Act No 94 of 1990)	18	1 874 070 933	0	3	6	0	298 150	0	0	0	0	0	0
Copyright Act, 1978 (Act No 98 of 1978)	-	0	0	0	-	0	0	5 000	0	0	0	0	0
Customs and Excise Act, 1964 (Act No 91 of 1964)	50	62 370 256	7 666 500	35	33	22	51 335 154	7 666 500	Ξ	14	Ξ	46 422 094	0

Crime description		Cases received	pé		Arre	sts/First a	Arrests/First appearances				Convictions	su	
	Number	Value (R)	Value (R)		Number		Value (R)	e (R)		Number		Value (R)	; (R)
		Actual	Potential	Cases to court for the first time	SA Cilizen	Non- Citizen	Actual	Potential	Cases	Counts	Accused	Actual	Potential
Electronic Communications and Transactions Act, 2002 (Act No 25 of 2002)	43	1 795 419	275 123	35	24	16	147 971	9 630 262	21	74	14	159 659	220 733
Estate Agency Affairs Act, 1976 (Act No 112 of 1976)	7	20 005 000	0	0	0	0	0	0	0	0	0	0	0
Films and Publications Act, 1996 (Act No 65 of 1996)	0	0	0	0	0	0	0	0	0	0	0	0	0
Identification Act, 1997 (Act No 68 of 1997)	2	0	31 200	L	1	0	0	350 000	0	0	0	0	0
Income Tax Act, 1962 (Act No 58 of 1962)	46	746 040 455	949 835	36	45	0	113 891 450	274 485	23	1 040	153	22 015 845	0
Social Assistance Act, 1992 (Act No 59 of 1992)	ю	1 320	0	-	-	0	1 320	0	2	5	-	123 488	0
Tobacco Products Control Amendment Act, 2008 (Act No 63 of 2008)/Tobacco Products Control Act, 1993 (Act No 83 of 1993)	Ξ	5 933 419	0	0	0	0	0	0	0	0	0	0	0
Value-Added Tax Act, 1991 (Act No 89 of 1991)	106	785 331 466	859 200	39	48	4	42 790 413	0	21	756	27	81 155 685	0
Other serious commercial crimes not mentioned above	44	600 256 934	0	4	5	2	0	0	5	17	ю	L	0
Total	3 1 9 3	16 112 569 953	1 420 735 033	842	967	111	4 392 942 797	66 536 326	436	37 728	431 542	671 811 859	60 948 728

SOUTH AFRICAN POLICE SERVICE | ANNUAL REPORT 2019/2020

STATISTICAL PERFORMANCE INFORMATION

Objective statement	Performance Information	Estimated performance (2019/2020 to 2021/2022)	Actual performance, for 2019/2020
Effective investigation of serious crime	Conviction rate for serious crimes	Increase, to 88,77%, in 2019/2020	89,74% (111 004 from a total of 123 690).
	Conviction rate for contact crimes	Increase, to 81,03%, in 2019/2020	82,36% (38 667 from a total of 46 951).
	Conviction rate for crimes committed against women (18 years and above) (Murder, attempted murder, all sexual offences, common assault and assault GBH)	Increase, to 84,25%, in 2019/2020	85,21% (14 499 from a total of 17 016).
	Conviction rate for crimes committed against children (under 18 years) (Murder, attempted murder, all sexual offences, common assault and assault GBH)	Increase, to 81,90%, in 2019/2020	80,32% (4 694 from a total of 5 844).
	Conviction rate for contact- related crimes	Increase, to 87,15%, in 2019/2020	87,20% (4 755 from a total of 5 453).
	Conviction rate for property- related crimes	Increase, to 89,20%, in 2019/2020	90,10% (14 175 from a total of 15 733).
	Conviction rate for other serious crimes	Increase, to 95,75%, in 2019/2020	96,14% (53 407 from a total of 55 553).
	Conviction rate for criminal and violent conduct during public protests	Increase, to 63,83%, in 2019/2020	74,13% (106 from a total of 143).
	Percentage reduction in outstanding person- to-person case forensic investigative leads	Reduce, by 26%, in 2019/2020	Increased, by 45,13% from 866, in 2018/2019 to 1 919, in 2019/2020.
	Percentage reduction in contact crime case dockets, older than three years	Reduce, by 14,05%, in 2019/2020	Reduced, by 9,33% (2 031 from a total of 21 768).

OVERALL PERFORMANCE

The Detective Services Programme identified 40 targets, for the 2019/2020 financial year, compared to 39, in 2018/2019. A total number of 25 targets were achieved and 15 targets were not achieved, in 2019/2020.

STRATEGIES TO OVERCOME AREAS OF UNDERPERFORMANCE

The Detective Services Programme underperformed in the following areas, in 2019/2020:

- » Detection rate for serious crimes
- » Detection rate for contact crimes
- » Detection rate for crimes committed against women (18 years and above)
- » Detection rate for crimes committed against children (under 18 years)
- » Detection rate for other serious crimes
- » Detection rate for serious crimes at the identified 30 high crime weight stations
- » Detection rate for contact crimes at the identified 30 high crime weight stations
- » Percentage of registered case exhibits (entries) exceeding the prescribed time frame
- » Percentage of results of trail updated, in respect of guilty verdict
- » Percentage of results of trail updated, in respect of not guilty verdict
- » Percentage of routine case exhibits (entries) finalised
- » Percentage of Ballistics Intelligence (IBIS) case exhibits (entries) finalised
- » Percentage of Biology DNA Intelligence case exhibits (entries) finalised
- » Percentage of registered serious organised crime project investigations successfully closed
- » Percentage of trial-ready case dockets for serious commercial crime-related charges

STRATEGIES THAT HAVE BEEN/WILL BE IMPLEMENTED TO ADDRESS THE UNDERPERFORMANCE

Detection rate for serious crimes, Detection rate for contact crimes, Detection rate for crimes committed against women (18 years and above), Detection rate for crimes committed against children (under 18 years), Detection rate for other serious crimes, Detection rate for serious crimes at the identified 30 high crime weight stations, Detection rate for contact crimes at the identified 30 high crime weight stations.

The measurement of new performance indicators, in the 2020/2021 APP, namely; the reduction in outstanding case dockets related to crimes against women (18 years and above) and children (below 18 years) older than one year, identified drug syndicates neutralised with arrests, the increase in the number of arrests for dealing in illicit drugs and identified organised criminal groups neutralised with arrests.



Percentage of registered case exhibits (entries) exceeding the prescribed time frame, Percentage of results of trail updated, in respect of guilty verdict, Percentage of results of trail updated, in respect of not guilty verdict, Percentage of routine case exhibits (entries) finalised, Percentage of Ballistics Intelligence (IBIS) case exhibits (entries) finalised, Percentage of Biology DNA Intelligence case exhibits (entries) finalised

The ageing of AFIS Hardware had a negative impact in the finalisation rate, due to the fact that it is regularly down. In addition the system does not have spare parts as a backup. Re-distribute work to LCRCs, nationally, with a manageable workload. In terms of forensic-related performance, an operational budget is to be allocated, in order to advertise procurement bids and to implement a forensic strategy.

Percentage of registered serious organised crime project investigations successfully closed and Percentage of trial-ready case dockets for serious commercial crime-related charges

Enhance the quantity and quality of inspections, to advance the skills set of members and commanders, as well as on-the-job training/mentoring programmes. Maintain the relationship with the NPA (Specialised Commercial Crime Unit, regional and lower courts). Prioritise outstanding investigations and eliminate unnecessary delays in investigation processes. The strengthening of monitor mechanisms, to ensure the management of project-driven investigations. Regular audits of the Organised Crime Threat Management System, as well as emphasis on the utilisation of Proceeds of Crime Act prosecutions.

CHANGES TO PLANNED TARGETS

There were no changes to planned targets, in 2019/2020.

LINKING PERFORMANCE WITH BUDGETS

SUBPROGRAMME EXPENDITURE

		2019/2020			2018/2019	
Subprogramme	Final appropriation	Actual expenditure	(Over)/ under expenditure	Final appropriation	Actual expenditure	(Over)/ under expenditure
	R'000	R'000	R'000	R'000	R'000	R'000
Crime Investigations	13 279 284	13 279 284	-	12 771 817	12 655 818	115 999
Criminal Record Centre	2 596 245	2 446 261	149 984	2 629 719	2 365 938	263 781
Forensic Science Laboratory	1 694 453	1 364 747	329 706	1 930 286	1 178 934	751 352
Specialised Investigations	1 777 127	1 777 127	-	1 627 476	1 627 476	-
Total	19 347 109	18 867 419	479 690	18 959 298	17 828 166	1 131 132

4.4 PROGRAMME 4: CRIME INTELLIGENCE

PROGRAMME OVERVIEW

The purpose of the Crime Intelligence Programme is to manage crime intelligence and analyse crime information and provide technical support for investigations and crime prevention operations. The Programme objectives are to gather crime intelligence, in support of the prevention, combating and investigation of crime; to collate, evaluate, analyse, coordinate and disseminate intelligence for the purpose of tactical, operational and strategic utilisation; to institute counter-intelligence measures within the SAPS; and to prevent and fight crime, through enhanced international cooperation and innovation on police and security matters.

The Crime Intelligence Programme comprises the following two subprogrammes:

- » Crime Intelligence Operations provides for intelligence-based criminal investigations.
- » Intelligence and Information Management provides for the analysis of crime intelligence patterns that will facilitate crime detection, in support of crime prevention and crime investigation.

The Crime Intelligence Division is responsible for the outputs for both subprogrammes.

Tables 13 and 14 below, outline the actual performance for strategic performance indicators and annual performance indicators, against set targets for the subprogrammes under Programme 4.



strategic performance indicators, planned targets and actual achievements

SUBPROGRAMMES: CRIME INTELLIGENCE OPERATIONS AND INTELLIGENCE AND INFORMATION MANAGEMENT

Table 13: Actual performance against targets

		SU C -	
Comment on deviation		Target achieved. National interventions, by means of inspections and performance monitoring.	Target achieved. The implementation of a Vetting Strategy, to enhance vetting within the SAPS and a Counter Intelligence Strategy, to enhance, <i>inter alia</i> , security standards within Crime Intelligence and the SAPS, over a 3-year period.
Deviation from planned target to actual achievement 2019/2020		40,18% points	31,67% points
Actual achievement 2019/2020		140,18% (799 from a total of 570).	131,67% (6 523 from a total of 4 954).
Planned target 2019/2020	nce Operations	100% (570)	100% (4 954)
Actual achievement 2018/2019	Crime Intelliger	35,38% (311 from a total of 879).	New performance indicator, in 2019/2020.
Actual achievement 2017/2018	Subprogramme: Crime Intelligence Operations	New performance indicator, in 2018/2019.	New performance indicator, in 2019/2020.
Actual achievement 2016/2017		New performance indicator, in 2018/2019.	New performance indicator, in 2019/2020.
Performance indicator		Percentage of network operations successfully ⁵⁴ terminated	Percentage of security risk and vetting assessments conducted
Objective statement		Conduct network operations ³⁵ to infiltrate/penetrate criminal groupings/ syndicates and collect intelligence on priority threats	Conduct security risk and vetting assessments within the SAPS the SAPS

SOUTH AFRICAN POLICE SERVICE | ANNUAL REPORT 2019/2020

Comment on deviation		Target achieved. A new "feedback- form system" was implemented by the Crime Intelligence Provincial Heads/ Intelligence Analysis and Coordination Head, increasing feedback from clients.	Target not achieved. At the end of the financial year, 13 of the suspects have been arrested, but the file could not be finalised, due to outstanding court proceedings, mutual legal assistance that is awaited and outstanding requests for extradition/arrest.
Deviation from planned target to actual achievement 2019/2020		9,23% points	-36.17% points
Actual achievement 2019/2020	ment	79,23% (250 835 from a total of 316 601).	63,83% (30 from a total of 47).
Planned target 2019/2020	mation Manage	70,00%	100%57
Actual achievement 2018/2019	gence and Infor	New performance indicator, in 2019/2020.	New performance indicator, in 2019/2020.
Actual achievement 2017/2018	Subprogramme: Intelligence and Information Management	New performance indicator, in 2019/2020.	New performance indicator, in 2019/2020.
Actual achievement 2016/2017	Subpre	New performance indicator, in 2019/2020.	New performance indicator, in 2019/2020.
Performance indicator		Percentage of intelligence reports that were operationalised	Percentage of cross-border operations ⁴⁵ and arrests of identified transnational crime suspects facilitated ⁵⁶ , in relation to requests received from INTERPOL member countries
Objective statement		Operationalisation of intelligence reports generated	Promote mutual assistance and cooperation between the SAPS and other National and International Law Enforcement Agencies to address transnational crime

ANNUAL PERFORMANCE INDICATORS PLANNED TARGETS AND ACTUAL ACHIEVEMENTS

SUBPROGRAMMES: CRIME INTELLIGENCE OPERATIONS AND INTELLIGENCE AND INFORMATION MANAGEMENT

Table 14: Actual performance against targets

Comment on deviation		Target achieved.	The implementation of a Vetting Strategy, to enhance vetting within the SAPS, over a 3-year period.	Target achieved.	The implementation of a Counter Intelligence	Strategy to enhance, inter	within Crime intelligence	and the SAPS, over a	3-year period.
Deviation from planned target to actual achievement 2019/2020		11,53% points		40,51% points					
Actual achievement 2019/2020	rations	111,53% (1 287, in relation to	I 154 planned).	140,51% (4 440, in relation to 3 140 alamaed)					
Planned target 2019/2020	lligence Ope	100% (1 154)		100% (3 160)					
Actual achievement 2018/2019	Subprogramme: Crime Intelligence Operations	1 215 vetting investigations	tinalised.	239,86% (3 310, in relation to 1 380 planned).					
Actual achievement 2017/2018	Subprogran	1 356 vetting investigations	tinalised.	103,99% (2 996 from a total of 2 881)	.1.00.2				
Actual achievement 2016/2017		45,38% (1 111 from a total	ot 2.448) employees vetted.	99,97% (3 294 103,9 from a total of from 3 205) 2 881	. 677 0				
Performance indicator		Percentage of security	clearances finalised, in relation to the total planned annually	Percentage of ICT security	finalised, in relation to the	total planned	annually		
Objective statement		Conduct security risk and vetting	assessments within the SAPS						



Comment on deviation	Target achieved. The implementation of a Counter Intelligence Strategy to enhance, inter alia, security standards within Crime Intelligence and the SAPS, over a 3-year period.	Target achieved. The implementation of a Counter Intelligence Strategy to enhance, inter alia, security standards within Crime Intelligence and the SAPS, over a 3-year period.		Target achieved. A new "feedback-form system" was implemented by Crime Intelligence Provincial Heads, increasing feedback from clients at cluster/district level.
Deviation from planned target to actual achievement 2019/2020	24,38% points	75,16% points		18,93% points
Actual achievement 2019/2020	124,38% (796, in relation to 640 planned).	175,16% (536, in relation to 306 planned).	Aanagement	88,93% (39 554 from a total of 44 476).
Planned target 2019/2020	100% (640)	100% (306)	Information A	70,00%
Actual achievement 2018/2019	113,59% (727, in relation to 640 planned).	214,55% (354, in relation to 165 planned).	Subprogramme: Intelligence and Information Management	New performance indicator, in 2019/2020.
Actual achievement 2017/2018	99,52% (830 from a total of 834).	New performance indicator, in 2018/2019.	ubprogramme: l	New performance indicator, in 2019/2020.
Actual achievement 2016/2017	414 requests finalised.	New performance indicator, in 2018/2019.	Su	New performance indicator, in 2019/2020.
Performance indicator	Percentage of mandatory physical security assessments ⁵⁹ finalised, in relation to the total planned annually	Percentage of security awareness programmes ⁶⁰ conducted, in relation to the total planned annually		Percentage of proactive intelligence reports that were operationalised at cluster level
Objective statement	Conduct security risk and vetting assessments within the SAPS			Operationalisation of proactive intelligence reports generated

SOUTH AFRICAN POLICE SERVICE | ANNUAL REPORT 2019/2020

ActualDeviationComment on deviationachievementfrom planned2019/2020target to actualachievementachievement	(11 094 -1,31% points Target not achieved. tal of Some of the intelligence products generated were not immediately operationalised and will only be used at a later stage and/or operationalised after the end of the financial year.	(4 460 9,38% points Target achieved. total of A new "feedback-form system" was implemented by the Intelligence Analysis and Coordination Head, increasing feedback from clients at national level.	
	78,69% (11 094 from total of 14 099).	99,38% (4 460 from a total of 4 488).	80,38% (160 529 from total of 199 725).
Planned target 2019/2020	80,00%	%00′06	70,00%
Actual achievement 2018/2019	New performance indicator, in 201 <i>9/2</i> 020.	New performance indicator, in 201 <i>9/2</i> 020.	New performance indicator, in 2019/2020.
Actual achievement 2017/2018	New performance indicator, in 2019/2020.	New performance indicator, in 2019/2020.	New performance indicator, in 2019/2020.
Actual achievement 2016/2017	New performance indicator, in 2019/2020.	New performance indicator, in 2019/2020.	New performance indicator, in 2019/2020.
Performance indicator	Percentage of proactive intelligence reports that were operationalised at provincial level	Percentage of proactive intelligence reports that were operationalised at national level	Percentage of reactive intelligence reports that were operationalised at cluster level
Objective statement	Operationalisation of proactive intelligence reports generated		Operationalisation of reactive intelligence reports generated

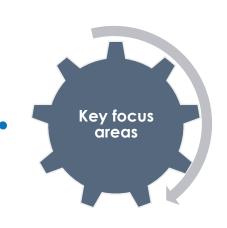
	\backslash	
		•

Objective statement	Performance indicator	Actual achievement 2016/2017	Actual achievement 2017/2018	Actual achievement 2018/2019	Planned target 2019/2020	Actual achievement 2019/2020	Deviation from planned target to actual achievement 2019/2020	Comment on deviation
Operationalisation of reactive intelligence reports generated	Percentage of reactive intelligence reports that were operationalised at provincial level	New performance indicator, in 2019/2020.	New performance indicator, in 2019/2020.	New performance indicator, in 2019/2020.	80,00%	61,47% (27 796 from a total of 45 219).	-18,53% points	Target not achieved. Some of the intelligence products generated were not immediately operationalised and will only be used at a later stage and/or operationalised after the end of the financial year.
	Percentage of reactive intelligence reports that were operationalised at national level	New performance indicator, in 2019/2020.	New performance indicator, in 2019/2020.	New performance indicator, in 2019/2020.	%00'06	86,13% (7 402 from a total of 8 594).	-3,87% points	Target not achieved. Some of the intelligence products generated were not immediately operationalised and will only be used at a later stage and/or operationalised after the end of the financial year.
	Percentage of cross-border operations facilitated, on request from INTERPOL member countries	100% (35 from a total of 35).	88,88% (8 from a total of 9).	100% (3 from a total of 3).	100% 41	100% (10 from a total of 10).	1	Target achieved.

Comment on deviation	Target not achieved. At the end of the financial year, 13 of the suspects have been arrested, but the file could not be finalised, due to outstanding court proceedings, mutual legal assistance that is awaited and outstanding requests for extradition/arrest.
Deviation from planned target to actual achievement 2019/2020	-45,95%
Actual achievement 2019/2020	54,05% (20 from -45,95% a total of 37).
Planned target 2019/2020	100%*2
Actual achievement 2018/2019	100% (4 from a total of 4).
Actual achievement 2017/2018	100% (18 from a total of 18).
Actual achievement 2016/2017	100% (341 from a total of 341).
Performance indicator	Percentage of arrests of identified transnational crime suspects facilitated, in relation to requests received from INTERPOL member countries
Objective statement	Promote mutual assistance and cooperation between the SAPS and other National and International Law Enforcement Agencies to address transnational crime

SERVICE DELIVERY ACHIEVEMENTS

CRIME INTELLIGENCE



- Managing, coordinating, analysing and operationalising all relevant crime information, through intelligence analysis centres and nodal points on national, provincial and district/cluster level, in support of identified clients.
- Promote mutual assistance and cooperation between the SAPS (INTERPOL) and other National and International Law Enforcement Agencies, to reduce transnational crime, including the placement of SAPS Liaison Officers in SADC and prioritised RSA Trade Agreement countries.
- Instituting counter-intelligence measures within the SAPS, in order to ensure that information and personnel are secured as prescribed in the Minimum Information Security Standards, other laws and regulations.
- Contributing towards the neutralisation of crime, by gathering (covert and overt) and supplying accurate and court-directed intelligence on national, provincial and district/cluster level, for the purpose of strategic and tactical usage.
- Providing an effective and efficient general administration service (funded through the account for secret services), undercover operation coordination service and source and agent networks to the covert-related functions of SAPS Crime Intelligence.
- Providing an effective and efficient cybercrime, surveillance and technical support service, in support of the gathering and supplying of accurate and courtdirected intelligence for the purposes of strategic and tactical usage.
- Providing an effective and efficient generic support service, with regard to all resources available (funded through the open account of the SAPS).

The SAPS is responsible for the gathering, centralisation, integration, management and coordination of intelligence. Legislative prescriptions require the SAPS to confine its intelligence activities to crime, criminal activities and security-related matters. An essential support service is provided to all operational divisions within the SAPS, through the Crime Intelligence Division, to address crime and related activities with the ultimate purpose of neutralising threats to public safety. Functioning within strict legal and regulatory parameters, intelligence-gathering, analysis and supplementary activities are conducted with due regard to constitutionally protected rights of individuals. In order to address crime threats and/or organised crime, as defined by Section 16(2) of the South African Police Service Act, 1995 (Act No 68 of 1995) and the National Strategic Intelligence Act, 1994 (Act No 39 of 1994), specifically empowers the SAPS regarding its intelligence functions.

SUBPROGRAMME: CRIME INTELLIGENCE OPERATIONS

NETWORK OPERATIONS TO INFILTRATE/PENETRATE CRIMINAL GROUPINGS/SYNDICATES AND COLLECT INTELLIGENCE ON PRIORITY THREATS

Network operations are undertaken, on provincial and district/cluster levels, to gather intelligence/ information so that a situation can be better understood or to generate intelligence/information on a criminal organisation, groups or individuals, which could be turned into evidence for use in a court of law. A total number of 799 network operations were successfully terminated, against the planned target of 570, in 2019/2020, overachieving the target by 40,18%. A network operation has a lifespan of between three to six months with the option to extend the operation, if approved by the respective approval committee.



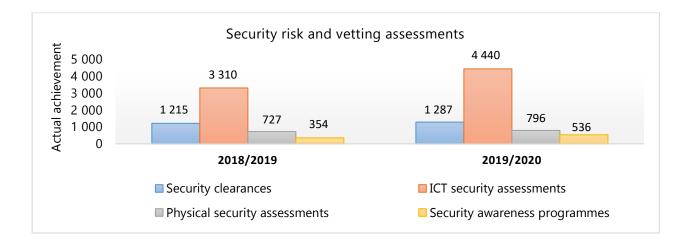
SECURITY RISK AND VETTING ASSESSMENTS

Vetting entails the systematic investigation/examination process, to determine a SAPS employee's competence, that is, his or her loyalty to the Constitution of the Republic of South Africa, 1996 and his or her integrity and reliability, with regard to classified and confidential information. Vetting is one of the most basic defensive measures in the protection of classified and confidential information. A total of 1 287 security clearances were issued, overachieving the planned target of 1 154, by 11,53%, in 2019/2020. In order to enhance service delivery in this field, the SAPS developed and implemented the Vetting Strategy, which seeks to enhance and modernise the vetting processes/ procedures and to down manage the current vetting backlog.

ICT security assessments are performed to identify the current security posture of relevant information systems of the SAPS. These assessments provide recommendations for improvement, which allows the SAPS to reach a security goal that mitigates risks and minimises security breaches. A total of 4 440 ICT security assessments were finalised, overachieving on the planned target of 3 160, by 40,51%.

Physical security assessments are performed to identify the current security posture of relevant sites (buildings/facilities) of the SAPS. These assessments provide recommendations for improvement, which allows the SAPS to reach a security goal that mitigates risks and minimises security breaches. A total of 796 physical security assessments were finalised, in 2019/2020, overachieving on the planned target of 640, by 24,38%.

Security awareness programmes are conducted to sensitise SAPS personnel, working in sensitive/ classified environments on information security legislation, policies and directives. This is aimed at increasing compliance levels and minimising security breaches. A total of 536 security awareness programmes were conducted, overachieving on the planned target of 306, by 75,16%.



HIGHLIGHTS

A two year intelligence-led operation, into an alleged terrorism-plot, resulted in the arrest of four suspects, in Mpumalanga, belonging to a right-wing group, during November 2019. The group allegedly planned to target NKPs, shopping malls and informal settlements, in the RSA.

The dedicated efforts of the Crime Intelligence National CIT Heist Task Team contributed to the arrest of 103 suspects, the seizure of 40 stolen vehicles and 37 firearms, as well as more than R13,5 million, in cash.

During November 2019, the Crime Intelligence Provincial Head, in the Western Cape Province, led a multidisciplinary integrated team consisting of officers and members of Crime Intelligence and the DPCI to execute an operation and seized illegal narcotic-related substances, valued at R100 million. Intelligence was based on a three month investigation where a clandestine laboratory was identified, in the Free State which manufactured methaqualone for distribution, in the Western Cape. The risks of chemical exposure were not only to those who mixed the chemicals (also called cooks or cookers), but also to anyone in the area. These chemicals can also be ingested through contaminated food, beverages or direct exposure to clandestine laboratories. Contact with these chemicals can also lead to fatal poisoning, internal chemical burns, damage to organ functioning and harm to neurological and immunologic functioning. Crime Intelligence, in the Western Cape Province also executed the same type of operations, in Mpumalanga with success (seizures valued at R210 million).

During February 2020, a joint operation at ORTIA, of which Crime Intelligence was part of, apprehended three business class passengers, who were traveling from across the world, with almost 30 kg of drugs between them with an estimated street value of R26 million.

SUBPROGRAMME: INTELLIGENCE AND INFORMATION MANAGEMENT

OPERATIONALISATION OF INTELLIGENCE REPORTS GENERATED

Proactive intelligence products include threat and risk assessment and early warning reports. The purpose of a threat and risk assessment is to provide intelligence/information to operational units for the purpose of preventing the perpetration of certain criminal acts. It is also used to determine the force and resources required for deployment to address identified crime threats/risks, effectively. Early warnings are reports containing proactive information of an imminent threat that is either being planned or is already emerging and requires policing intervention. In order to determine the quality and impact of proactive intelligence reports supplied to operational units, the operationalisation of proactive intelligence reports on national, provincial and district/cluster level is measured. A total number of 4 460 proactive intelligence reports were operationalised, from a total of 4 488 that were supplied on national level, achieving 99,38% of the planned target of 90%. On provincial level a total number of 11 094 proactive intelligence reports were operationalised, from a total of 14 099 that were supplied, achieving 78,69% of the planned target of 80%. On district/cluster level a total number of 39 554 proactive intelligence reports were operationalised, from a total of 44 476 that were supplied, achieving 88,93% of the planned target of 70%.

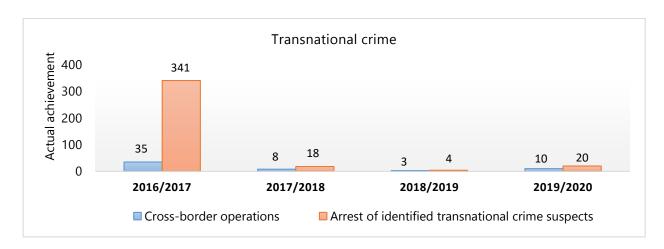
Reactive intelligence products include profiles and intelligence analysis reports, such as communication analysis reports, association/network analysis reports, etc. In order to determine the quality and impact of reactive intelligence reports supplied to operational units, the operationalisation of reactive intelligence reports on national, provincial and district/cluster level is measured. A total number of 7 402 reactive intelligence reports were operationalised, from a total of 8 594 that were supplied on national level, achieving 86,13% of the planned target of 90%. On provincial level a total number of 27 796 reactive intelligence reports were operationalised, from a total of 45 219 that were supplied, achieving 61,47% of the planned target of 80%. On district/



cluster level a total number of 160 529 reactive intelligence reports were operationalised, from a total of 199 725 that were supplied, achieving 80,38% of the planned target of 70%.

PROMOTE MUTUAL ASSISTANCE AND COOPERATION BETWEEN THE SAPS AND OTHER NATIONAL AND INTERNATIONAL LAW ENFORCEMENT AGENCIES TO ADDRESS TRANSNATIONAL CRIME

INTERPOL is responsible to facilitate requests, with regard to the participation in crime operations, between the SAPS and other national and international law enforcement agencies and the arrest of transnational crime suspects. INTERPOL facilitated 10 or 100% cross-border operations requested, which were conducted to neutralise transnational crime threats and to reduce transitional crimes. INTERPOL further facilitates requests, received from other national and international law enforcement agencies, for the arrest of transnational crime suspects, who are hiding in South Africa, for which a lawful warrant of arrest has been issued. The purpose is to ensure that perpetrators arrested in South Africa are brought to book and extradited to stand trial for the crime committed in the requesting country. A total of 20 arrests of identified transnational crime suspects, out of 37 requests received, were facilitated by INTERPOL, during the 2019/2020 financial year.



STATISTICAL PERFORMANCE INFORMATION

Objective statement	Performance Information	Estimated performance (2019/2020 to 2021/2022)	Actual performance, for 2019/2020
Generate intelligence reports, in support of proactive SAPS operations	Number of threat and risk assessment reports generated for proactive policing operations	Increase, over the medium-term, to 43 014	33 172
	Number of early warning reports generated for proactive policing operations	Maintain 27 150, over the medium-term	29 891

244

SOUTH AFRICAN POLICE SERVICE | ANNUAL REPORT 2019/2020

Objective statement	Performance Information	Estimated performance (2019/2020 to 2021/2022)	Actual performance, for 2019/2020
Generate intelligence reports, in support of reactive SAPS operations	Number of profiles generated for reactive policing operations	Maintain 108 105, over the medium-term	86 454
	Number of intelligence analysis reports generated for reactive policing operations	Maintain 155 565, over the medium-term	167 084
Promote mutual assistance and cooperation between the SAPS and other National and International Law Enforcement Agencies, to address transnational crime	Number of quarterly global threat assessment reports generated	Maintain 4, over the medium-term	4
	Number of persons of interest reports generated	Maintain 4, over the medium-term	4

OVERALL PERFORMANCE

The Crime Intelligence Programme identified 16 targets, for the 2019/2020 financial year, compared to 15, in 2018/2019. A total number of 11 targets or 68,75% were achieved and five targets were not achieved, in 2019/2020.

STRATEGIES TO OVERCOME AREAS OF UNDERPERFORMANCE

The Crime Intelligence Programme underperformed in the following areas:

- » Percentage of cross-border operations and arrests of identified transnational crime suspects facilitated, in relation to requests received from INTERPOL member countries
- » Percentage of proactive intelligence reports that were operationalised at provincial level
- » Percentage of reactive intelligence reports that were operationalised at provincial level
- » Percentage of reactive intelligence reports that were operationalised at national level
- » Percentage of arrests of identified transnational crime suspects facilitated, in relation to requests received from INTERPOL member countries

STRATEGIES THAT HAVE BEEN/WILL BE IMPLEMENTED TO ADDRESS THE UNDERPERFORMANCE

The Crime Intelligence Corporate Renewal Strategy, which is in its second year of implementation was developed and aimed at enhancing service delivery and addressing the areas of underperformance. The Strategy focuses on the optimisation of intelligence collection, the enhancing of intelligence analysis and coordination, ensuring effective counter-intelligence, the establishing of security intelligence to uphold the authority of the State, the managing of INTERPOL obligations and cooperation, the developing of the skills of members in the crime intelligence



environment, as well as establishing a culture of performance management. Two other strategies, namely; the Counter Intelligence Strategy that seeks to position, capacitate and resource counter intelligence, including the security intelligence environment and the Vetting Strategy, that seeks to enhance and modernise vetting processes/procedures and to down manage the vetting backlog, is also in its second year of implementation and aimed at further enhancing service delivery.

CHANGES TO PLANNED TARGETS

There were no changes to planned targets, in 2019/2020.

LINKING PERFORMANCE WITH BUDGETS

SUBPROGRAMME EXPENDITURE

		2019/2020		2018/2019			
Subprogramme	appropriation expenditure		(Over)/ under expenditure	Final appropriation	Actual expenditure	(Over)/under expenditure	
	R'000	R'000	R'000	R'000	R'000	R'000	
Crime Intelligence Operations	1 668 996	1 668 996	-	1 590 454	1 590 454	-	
Intelligence and Information Management	2 486 778	2 486 778	-	2 291 781	2 291 781	-	
Total	4 155 774	4 155 774	-	3 882 235	3 882 235	-	

4.5 PROGRAMME 5: PROTECTION AND SECURITY SERVICES

PROGRAMME OVERVIEW

The purpose of the Protection and Security Services Programme is to provide protection and security services to all identified dignitaries and government interests. The programme objective is to minimise security violations by protecting foreign and local prominent people and securing strategic interests.

The Protection and Security Services Programme comprises the following three subprogrammes:

VIP Protection Services provides for the protection of the president, deputy president, former presidents, their spouses and other identified dignitaries while in transit.

Static and Mobile Security provides for the protection of other local and foreign dignitaries and the places in which all dignitaries, including persons related to the president and deputy president are present.

Government Security Regulator provides for security regulations and evaluations, the administration of National Key Points and strategic installations.

The Protection and Security Services Division and the Presidential Protection Service Component are responsible for the outputs for all three subprogrammes.

Tables 15, 16 and 17 below, outline the actual performance for strategic performance indicators and annual performance indicators, against set targets for the subprogrammes under Programme 5.

strategic performance indicators, planned targets and actual achievements

SUBPROGRAMMES: VIP PROTECTION SERVICES, STATIC AND MOBILE SECURITY AND GOVERNMENT SECURITY REGULATOR

Protection and security services division and presidential protection service component

Table 15: Actual performance against targets

ion				
Comment on deviation		Target achieved.		Target achieved.
Deviation from planned target to actual achievement 2019/2020				
Actual achievement 2019/2020	es	100% in-transit protection provided, without security breaches.	₽	100% static protection provided, without security breaches.
Planned target 2019/2020	Subprogramme: VIP Protection Services	100% (0)	Subprogramme: Static and Mobile Security	100% (0)
Actual achievement 2018/2019	ogramme: VIP P	100% in-transit protection provided, without security breaches	ogramme: Static c	99,97% static protection provided, with three security breaches by PSS. 100% static protection provided, without security breaches by PPS.
Actual achievement 2017/2018	Subpro	100% in-transit protection provided, without security breaches.	Subpre	100% static protection provided, without security breaches.
Actual achievement 2016/2017		100% in-transit protection provided, without security breaches.		100% static protection provided, without security breaches.
Performance indicator		Percentage of protection provided to VIPs without security breaches PSS & PPS	-	Percentage of protection provided at identified government installations and identified VIP residences without security breaches PSS & PPS
Objective statement		Provision of in-transit and static protection		Provision of in-transit and static protection

	•	
Ì		

Deviation from Comment on deviation planned target to actual achievement 2019/2020		Target achieved. Two new departments at the DTI were audited, in KwaZulu-Natal and the Eastern Cape Provinces. Target achieved.
Deviation from planned target to actual achievement 2019/2020		0,78% points -
Actual achievement 2019/2020	lator	49,61% strategic 0,78% points installations audited (128 from a total of 258). 100% NKPs - 100% NKPs - 100% NKPs - 100% NKPs 217).
Planned target 2019/2020	Subprogramme: Government Security Regulator	48,83% (126 from a total of 258) 100% (217)
Actual achievement 2018/2019	ramme: Governm	51,36% strategic installations audited (132 from a total of 257). 99,05% NKPs evaluated (209 from a total of 211).
Actual achievement 2017/2018	Subprogr	49% strategic installations audited (125 from a total of 255). 99,52% NKPs evaluated (206 from a total of 207).
Actual achievement 2016/2017		50,80%49% strategicstrategicinstallationsinstallationsaudited (125audited (129from a total offrom a total of255).254).99,52% NKPs100% NKPs99,52% NKPsevaluated (204from a total offrom a total offrom a total of254).97,52% NKPs
Performance indicator		afed
Objective statement		Regulation of Percentage physical security of Strategic in identified installations government audited buildings PSS and strategic installations PSS & PPS

ANNUAL PERFORMANCE INDICATORS PLANNED TARGETS AND ACTUAL **ACHIEVEMENTS** SUBPROGRAMMES: VIP PROTECTION SERVICES, STATIC AND MOBILE SECURITY AND GOVERNMENT SECURITY REGULATOR

PROTECTION AND SECURITY SERVICES DIVISION

Table 16: Actual performance against targets

Comment on deviation		Target achieved.					Target achieved.									
Deviation from planned target to actual achievement 2019/2020		1					ı									
Actual achievement 2019/2020		100% in-transit	protection	without security	breaches.		100% static	protection	provided,	without security	breaches.					
Planned target 2019/2020	ection Services	100% (0)				Mobile Security	100% (0)									
Actual achievement 2018/2019	Subprogramme: VIP Protection Services	100% in-transit	protection	without security	breaches	Subprogramme: Static and Mobile Security	99,97%, static	protection	provided, with	three security	breaches.					
Actual achievement 2017/2018	Subprogr	100% in-transit	protection	without security	breaches.	Subprogr	100% static	protection	provided,	without security	breaches.					
Actual achievement 2016/2017		100% in-transit	protection	without security	breaches.		100% static	protection	provided,	without security	breaches					
Performance indicator			ot protection provided to VIPs	without security	breaches		Percentage	of protection	provided at	identified	government	installations	and identified	VIP residences	without security	breaches
Objective statement		Provision	ot in-transit and static	protection			Provision	of in-transit	and static	protection						



Comment on deviation		Target achieved. Two new departments at the DTI were audited, in KwaZulu-Natal and the Eastern Cape Provinces.	Target achieved.
Deviation from planned target to actual achievement 2019/2020		0,78% points	1
Actual achievement 2019/2020	or	49,61% strategic installations audited (128 from a total of 258).	100% NKPs evaluated (206 from a total of 206).
Planned target 2019/2020	Security Regulato	48,83% (126 from a total of 258)	100% (206)
Actual achievement 2018/2019	Subprogramme: Government Security Regulator	51,36% strategic48,83% (126installationsfrom a totalaudited (132258)from a total of257).	100% NKPs evaluated (200 from a total of 200).
Actual achievement 2017/2018	Subprogran	49% strategic installations audited (125 from a total of 255).	100% NKPs evaluated (196 from a total of 196).
Actual achievement 2018/2017		50,80% strategic installations audited (129 from a total of 254).	100% NKPs evaluated (194 from a total of 194).
Performance indicator		Percentage of strategic installations audited	Percentage of NKPs evaluated
Objective statement		Regulation of Percentage physical security of strategic in identified installations government audited buildings and strategic installations	

ANNUAL PERFORMANCE INDICATORS PLANNED TARGETS AND ACTUAL ACHIEVEMENTS

SUBPROGRAMMES: VIP PROTECTION SERVICES, STATIC AND MOBILE SECURITY AND GOVERNMENT SECURITY REGULATOR

PRESIDENTIAL PROTECTION SERVICE COMPONENT

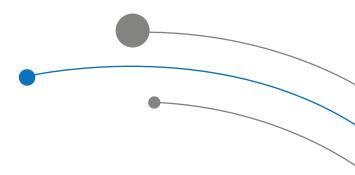
Table 17: Actual performance against targets

Comment on deviation		Target achieved.		Target achieved.
Deviation from planned target to actual achievement 2019/2020				
Actual achievement 2019/2020	ices	100% in-transit protection provided, without security breaches.	curity	100% static protection provided, without security breaches.
Planned target 2019/2020	rotection Serv	100% (0)	and Mobile Se	100% (0)
Actual achievement 2018/2019	Subprogramme: VIP Protection Services	100% in-transit protection provided, without security breaches	Subprogramme: Static and Mobile Security	100% static protection provided, without security breaches.
Actual achievement 2017/2018	Subpre	100% in-transit protection provided, without security breaches.	Subprog	100% static protection provided, without security breaches.
Actual achievement 2016/2017		100% in-transit protection provided, without security breaches.		100% static protection provided, without security breaches
Performance indicator		Percentage of protection provided to VIPs without security breaches		Percentage of protection provided at identified government installations and identified VIP residences without security breaches
Objective statement		Provision of in-transit protection		Provision of static protection



\		

Comment on deviation		Target achieved.
Deviation from planned target to actual achievement 2019/2020		
Actual achievement 2019/2020	egulator	100% NKPs evaluated (11 from a total of 11).
Planned target 2019/2020	nent Security R	100% (11)
Actual achievement 2018/2019	Subprogramme: Government Security Regulator	81,82% NKPs evaluated (9 from a total of 11).
Actual achievement 2017/2018	Subprogrc	90,91% NKPs evaluated (10 from a total of 11).
Actual achievement 2016/2017		100% NKPs evaluated (10 from a total of 10).
Performance indicator		Percentage of 100% NKPs NKPs evaluated evaluated from a toto 10).
Objective statement		Regulation of physical security in identified government buildings and private residences



SERVICE DELIVERY ACHIEVEMENTS

PROTECTION AND SECURITY SERVICES



- Provides in-transit and static protection to all identified VIPs, including the Speaker and Deputy Speaker of the National Assembly, ministers/deputy ministers, premiers, Members of the Executive Council, the Chief Justice, judge presidents and ad hoc VIPS, in terms of the Risk Information Management Support System (RIMAS).
- Provides protection to identified foreign dignitaries, who are visiting South Africa.
- Provides static protection at identified VIP residences and strategic government installations.
- Evaluates NKPs for physical security compliance, in compliance with the National Key Points Act, 1980 (Act No 102 of 1980).
- Audits identified strategic installations to ensure compliance, in terms of the minimum standard, as derived from the Minimum Physical Security Standard.
- Evaluates security services and security training providers.
- Process applications for security guards at NKPs.

SUBPROGRAMME: VIP PROTECTION SERVICES

PROVISION OF IN-TRANSIT PROTECTION

During the period under review, in-transit protection was provided to 65 national and 131 provincial dignitaries, as well as 11 ad hoc and 34 foreign dignitaries that visited South Africa. There was a total of 56 000 South African VIP movements within and outside of the borders of South Africa. No security breaches occurred during the protection of South African VIPs, within South Africa, during major/special, national or provincial events, or during visits by foreign VIPs to the country, as well as on visits abroad, by South African VIPs.

Operational protection was also provided at two major events protected, A total of 292 special events and 220 provincial events were protected, including the SONA, State of the Province Addresses, African Investment Forum, the African National Congress January 8 Statement and Manifesto Launch, National Executive Committees and Cabinet Lekgotla.

SUBPROGRAMME: STATIC AND MOBILE SECURITY

PROVISION OF STATIC PROTECTION

In 2019/2020, a total number of 84 756 protection services were provided by 14 Static Units, which covered 88 identified VIP residences, 29 strategic installations, which are located throughout South Africa, as well as nine buildings occupied by the SAPS. No security breaches occurred during protection duties.

2.5

SUBPROGRAMME: GOVERNMENT SECURITY REGULATOR

REGULATION OF PHYSICAL SECURITY IN IDENTIFIED GOVERNMENT BUILDINGS AND STRATEGIC INSTALLATIONS

A total of 1 171 applications for security guards for NKPs were processed. During this process, it was determined that no applicants had criminal records and no applicants were found not capable, in terms of Regulation 4(a) to (g) of the NKP Act, 1980 (Act No 102 of 1980). A total of 140 security service and security training providers were evaluated, of which 43 were deregistered and one was suspended. In addition, a total of 30 new security service and four new security training providers were registered.

A total of 128 from a total of 258 strategic installations were audited. Two new departments/entities at the DTI were audited, in KwaZulu-Natal and the Eastern Cape Provinces. All 206 NKPs were evaluated.

PRESIDENTIAL PROTECTION SERVICE



- Provides a comprehensive protection service to its client base, as per Cabinet Memorandum 1A of 2004, the RIMAS, the Presidential Handbook and the Presidential Protection Service Policy 3 of 2018.
- Provides static protection at strategic sites and residences of VIPs.
- Evaluates NKPs for physical security compliance, in compliance with the National Key Points Act, 1980 (Act No 102 of 1980).

A comprehensive assessment of the current state of PSS has been conducted, in terms of the micro-, macro- and stakeholder environments, to enhance the internal functions and processes. Resources has been allocated and distributed, nationally, to critical areas that serve priority.

The SAPS will focus on the following, over the medium-term:

- » Monitoring and Evaluation Research and Development Management To improve the overall functioning of PSS, through a comprehensive assessment responsive to environmental demands and challenges, with an integrated approach, implemented in line with governance, delivery and resourcing, in order to achieve the goals and objectives of the Component.
- Protection Intelligence and Threat Investigation Gather information of threats and the physical profiling of the treats. This entails meetings with intelligence sources for the transversal transfer of information, data and intelligence, as well as operational responsibilities for the protection of VIPs.
- » Planning and International Relations The planning of presidential local and foreign operations and the provision of operational protection involving heads of state and ministers at presidential VIP major and special events. This entails the coordination of resources,



through the compilation of an operational document for protection and security services, including the SAPS, other departments and role players, to ensure the comprehensive, effective and efficient protection of VIPs during domestic and foreign day-to-day operations and deployments and during major or special events.

Information and Mitigation – The deployment of physical and human resources during » in-transit, international operations, joint operations, venue operations and for specialised operations (the transport, deployment and installation of physical technological resources and personnel required for the protection of VIPs and the facilitation of secure communication, secure data, surveillance, counter surveillance, monitoring, archiving, analysis and dissemination, thereof, during domestic and foreign day-to-day operations and deployments and the repair, maintenance and servicing of all specialised technical resources and systems required by PPS role players), the conducting of research and development for advances on technological solutions, systems and software (the research and development of protection hardware and software technologies required by PPS role players for the effective and efficient protection of VIPs during day-to-day operations and assistance to Human Resource Development on protection technology training on hardware and software, to advance the protection strategy concerning the ever evolving technological threats and the countering, thereof, as required by all role players), as well as monitoring and response management.

SUBPROGRAMME: VIP PROTECTION SERVICES

PROVISION OF IN-TRANSIT PROTECTION

In-transit protection aims to protect the lives and assets of protected VIPs, while in transit and to mitigate risks to the safety and dignity of protected VIPs, as the safety of these individuals is of strategic importance for the safety and security of the country. During the period under review, in-transit protection was provided to 21 presidential VIPs, who participated in 140 visits outside the borders of South Africa. Some of these visits, depending on the length of the flight, had to make refuelling stops. A total of 54 foreign heads of state/government were protected. No security breaches occurred during protection duties, in South Africa or abroad, at major events or while foreign heads of state visited the country. The counter-assault team, which provide tactical deployment for high-risk operations and incidents (both locally and foreign operations), require specialised, skilled members.

SUBPROGRAMME: STATIC AND MOBILE SECURITY

PROVISION OF STATIC PROTECTION

Static protection aims to create a safe and secure environment of the Presidency and identified VIPs. Their dignity and its resources are protected with diligence, implement security measures to counter threats and risks that can cause harm to the Presidency, dignity of such Presidency, employees, assets, critical information and operations of the Presidency and identified VIPs. A 24-hour static protection service was provided to 21 identified VIP residences and three offices, without security breaches.

SUBPROGRAMME: GOVERNMENT SECURITY REGULATOR

REGULATION OF PHYSICAL SECURITY IN IDENTIFIED GOVERNMENT BUILDINGS AND PRIVATE RESIDENCES

The Physical Security Compliance Section is to ensure the regulation of physical security compliance at NKPs. All 11 NKPs were evaluated, in 2019/2020. The Physical Security Compliance environment was also tasked to provide an operational responsibility to enhance daily operational deployments to adhere to NKP standards.

OVERALL PERFORMANCE

The Protection and Security Services Programme identified seven targets, for the 2019/2020 financial year, compared to the same number of targets, in 2018/2019. All targets were achieved, in 2019/2020.

STRATEGIES TO OVERCOME AREAS OF UNDERPERFORMANCE

Not applicable

STRATEGIES THAT HAVE BEEN/WILL BE IMPLEMENTED TO ADDRESS THE UNDERPERFORMANCE

Not applicable

CHANGES TO PLANNED TARGETS

There were no changes to planned targets, in 2019/2020.



LINKING PERFORMANCE WITH BUDGETS

SUBPROGRAMME EXPENDITURE

		2018/2019				
Subprogramme	Final appropriation	Actual expenditure	(Over)/ under expenditure	Final appropriation	Actual expenditure	(Over)/ under expenditure
	R'000	R'000	R'000	R'000	R'000	R'000
VIP Protection Services	1 847 358	1 847 358	-	1 573 373	1 573 373	-
Static and Mobile Security	1 185 628	1 185 628	-	1 081 415	1 081 415	-
Government Security Regulator	75 324	75 324	-	82 224	82 224	-
Operational Support	270 790	270 790		263 417	263 417	-
Total	3 379 100	3 379 100	-	3 000 429	3 000 429	-

5. TRANSFER PAYMENTS

5.1 TRANSFER PAYMENTS TO PUBLIC ENTITIES

The SAPS does not make any transfer payment to a public entity, for the purpose of that public entity to deliver a service, on behalf of Government.

5.2 TRANSFER PAYMENTS TO ALL ORGANISATIONS, OTHER THAN PUBLIC ENTITIES

Payments to the CSPS, as a separate department, are in terms of voted funds, for which the SAPS only acts as the enabling department to transfer the funds into their bank account.

Payments to the SASSETA are being made, in terms of the skills levy, of which the SAPS is also a department to benefit from such.

6. CONDITIONAL GRANTS

6.1 CONDITIONAL GRANTS AND EARMARKED FUNDS PAID

The SAPS does not make any conditional grant payments.

7. DONOR FUNDS

Name of the donor	EU Dialogue Facility			
Full amount of the funding	75 000 Euro approved for the project.			
Period of the commitment	The commitment is for one year, from May 2018 to May 2019 (extension was provided by the EU for a new project approved on cybercrime, until March 2020).			
Purpose of the funding	Establishing strategic interventions in eradicating the identified cybercrime phenomenon and its manifestation through dialogue with identified stakeholders.			
Expected outputs	Two conferences to be organised on cybercrime. The exchange of information on cybercrime between South Africa and the EU. Improved dialogue between the SAPS and other law enforcement agencies, through a study tour.			
Actual output achieved	One conference was organised.			
	The exchange of information on cybercrime between South Africa and the EU, through a study tour.			
	A desk review on the establishment of a cybercrime centre.			
	A workshop on cybercrime.			
	Improved dialogue between the SAPS and other law enforcement agencies.			
Amount received in the current	75 000 Euro was approved for the project			
reporting period	All funding is managed by the European Project Management Unit (donation in kind ⁶³).			
Amount spent by the Department	The cumulative expenses, up to the end of March 2020, was 52,98% or EUR39 734. Travelling allowance for travelling abroad was funded by the SAPS's Human Resource Development Division.			
Reasons for the funds unspent	Starting the project took more time than was expected, due to the time it took to link with the correct role players in Europe at the different cybercrime units.			
	A second conference could not take place, due to the late appointment of consultants by the EU who did the desk review.			
	The exchange rate between the rand and the euro impacted on the budget.			
Monitoring mechanism by the donor	Reports on visits to the EU.			
	Project steering committee meetings.			
	Technical committee meetings.			
	Regular meetings and planning with the donor project management unit.			
	Feedback to the donor, through reports.			

Г	
Name of the donor	Old Mutual
Full amount of the funding	R386 555.05
Period of the commitment	2019/2020 financial year
Purpose of the funding	In-kind sponsorship for attire for SAPS members attending the SARPCCO Games, in Luanda, Angola.
Expected outputs	The issuing of attire for SAPS members attending the SARPCCO Games.
Actual output achieved	Attire issued to the team, which comprised sportsmen and sportswomen from the SAPS who participated in various sporting codes.
Amount received in the current reporting period	R386 555.05
Amount spent by the Department	R386 555.05
Reasons for the funds unspent	Not applicable
Monitoring mechanism by the donor	Monitored by the SAPS Human Resource Development and Supply Chain Management Divisions.

260

Name of the donor	USA	
Full amount of the funding	R586 443.76	
Period of the commitment	2019/2020 financial year (ranging from one week, to two weeks, to five weeks).	
Purpose of the funding	The attendance of SAPS members at 12 training interventions presented by the Embassy of the USA, through the ILEA, in Gaborone, Botswana.	
Expected outputs	 To train a total of 80 SAPS members, in terms of the following: Leadership for Woman in Law Enforcement Course Financial Investigation Course Crime Scene Investigation Course Cybercrime Investigations Course International Joint Bioterrorism Investigation Course Counter Proliferation Investigations Methods Workshop Regional Advanced Narcotics Course Program for Terrorism and Security Studies Cryptocurrency Investigations Course Executive Leadership and Major Case Management Course 	
Actual output achieved	The training of 80 SAPS members were successfully completed.	
Amount received in the current reporting period	R586 443.76	
Amount spent by the Department	R586 443.76	
Reasons for the funds unspent	Not applicable	
Monitoring mechanism by the donor	The SAPS Human Resource Development Division monitored the attendance of members.	

Name of the donor	France	
Full amount of the funding	R10 000.00	
Period of the commitment	2019/2020 financial year (one week)	
Purpose of the funding	To conduct a total number of two training interventions, presented by a French cybercrime expert, in Cape Town and in Pretoria.	
Expected outputs	To provide training to 25 SAPS members on cybercrime.	
Actual output achieved	The training of 25 SAPS members were successfully completed.	
Amount received in the current reporting period	R10 000.00	
Amount spent by the Department	R10 000.00	
Reasons for the funds unspent	Not applicable	
Monitoring mechanism by the donor	The SAPS Human Resource Development Division monitored the attendance of members.	

Name of the donor	People's Republic of China
Full amount of the funding	R4 560 000.00
Period of the commitment	2019/2020 financial year (three weeks)
Purpose of the funding	The attendance of a training intervention, presented by the Chinese Ministry of Public Security, in the People's Republic of China.
Expected outputs	To train 50 SAPS members, in the combating of cybercrime, as well as a seminar on criminal investigation technology.
Actual output achieved	The training of 48 SAPS members were successfully completed.
Amount received in the current reporting period	R4 560 000.00
Amount spent by the Department	R4 560 000.00
Reasons for the funds unspent	Not applicable
Monitoring mechanism by the donor	The SAPS Human Resource Development Division monitored the attendance of members.

SOUTH AFRICAN POLICE SERVICE | ANNUAL REPORT 2019/2020

Name of the donor	Zimbabwe	
Full amount of the funding	R107 500.00	
Period of the commitment	2019/2020 financial year (one week)	
Purpose of the funding	The attendance of a training intervention, presented by INTERPOL, in Harare, Zimbabwe.	
Expected outputs	To train seven SAPS members, to benchmark and share best practices, in terms of the following:	
	INTERPOL Policing Capabilities Induction Training for NCB Staff	
	NCB Management Enhancement Training	
	SARPCCO Cybercrime Investigators Course	
Actual output achieved	The training of seven SAPS members were successfully completed.	
Amount received in the current reporting period	R107 500.00	
Amount spent by the Department	R107 500.00	
Reasons for the funds unspent	Not applicable	
Monitoring mechanism by the donor	The SAPS Human Resource Development Division monitored the attendance of members.	

Name of the donor	INTERPOL
Full amount of the funding	R80 000.00
Period of the commitment	2019/2020 financial year
Purpose of the funding	To obtain a diploma in Strategic Leadership, at the Centre of Excellence, in Harare, Zimbabwe.
Expected outputs	To train two learners, in Strategic Leadership, during the 4 th and the 5 th intake.
Actual output achieved	Two learners and two trainers attended and successfully completed the course.
Amount received in the current reporting period	R80 000.00
Amount spent by the Department	R80 000.00
Reasons for the funds unspent	Not applicable
Monitoring mechanism by the donor	The SAPS Human Resource Development Division monitored the attendance of learners.

Name of the donor	Tanzania
Full amount of the funding	R151 250.00
Period of the commitment	2019/2020 financial year (two weeks)
Purpose of the funding	The attendance of a training intervention, presented by INTERPOL, in Moshi, Kilimanjaro, Tanzania.
Expected outputs	To train two learners and two trainers in the SARPCCO Motor Vehicle Course.
Actual output achieved	Two learners attended and successfully completed the course.
Amount received in the current reporting period	R151 250.00
Amount spent by the Department	R151 250.00
Reasons for the funds unspent	Not applicable
Monitoring mechanism by the donor	The SAPS Human Resource Development Division monitored the attendance of the learners.

Name of the donor	Malaysia	
Full amount of the funding	R55 000.00	
Period of the commitment	2019/2020 financial year (three weeks)	
Purpose of the funding	The attendance of a training intervention, presented by the Royal Malaysia Police, at the Royal Malaysia Police College, in Kuala Lumpur, Malaysia.	
Expected outputs	To train one SAPS member on the 45 th International Senior Police Officers' Command Course and to benchmark and share best practices.	
Actual output achieved	One member attended and successfully completed the course.	
Amount received in the current reporting period	R55 000.00	
Amount spent by the Department	R55 000.00	
Reasons for the funds unspent	Not applicable	
Monitoring mechanism by the donor	The SAPS Human Resource Development Division monitored the attendance of the member.	

Name of the donor	Taiwan Government Authorities	
Full amount of the funding	R123 700.00	
Period of the commitment	2019/2020 financial year (one week)	
Purpose of the funding	To attend a course, presented by the Taiwan Government Authorities, in Taipei, Taiwan.	
Expected outputs	Training on Forensic DNA and the attendance of a Forum on Regional Security and Transnational Crime and to benchmark and share best practices.	
Actual output achieved	One member attended and successfully completed the course.	
Amount received in the current reporting period	R123 700.00	
Amount spent by the Department	R123 700.00	
Reasons for the funds unspent	Not applicable	
Monitoring mechanism by the donor	The SAPS Human Resource Development Division monitored the attendance of the member.	

Name of the donor Seychelles Full amount of the funding R48 000.00 2019/2020 financial year (two weeks) Period of the commitment To attend a course, presented by INTERPOL Regional Bureau Harare, in Victoria, Purpose of the funding Seychelles. Expected outputs To share best practices during the EAPCCO/SARPCCO Counter Terrorism Intelligence Course. Actual output achieved One member attended R48 000.00 Amount received in the current reporting period Amount spent by the Department R48 000.00 Reasons for the funds unspent Not applicable Monitoring mechanism by the The SAPS Human Resource Development Division monitored the attendance of the learner. donor

•

SOUTH AFRICAN POLICE SERVICE | ANNUAL REPORT 2019/2020

8. CAPITAL INVESTMENT

The SAPS is cognisant that all people in South Africa have the right of access to policing services and has, therefore, since 2010, advocated a need for the provisioning of sufficient and adequate policing infrastructure and the building of police stations, in the deep rural areas of the country. During 2019/2020, Pholile and Qhasa Police Stations, in the Eastern Cape, were completed.

IMPROVEMENT OF INFRASTRUCTURE DEVELOPMENT AND PUBLIC ACCESS TO POLICING SERVICES

The SAPS Infrastructure Development Programme is implemented in a multi-year approach as follows:

- » Annual Performance Plan
- » Building Programme
- » Ministerial Priorities
- » Intervention Projects

All projects targeted for completion in a specific financial year are prioritised in the APP for reporting purposes and all other projects progressing towards completion, inclusive of interventions and new priorities, are executed and managed within the Building Programme.

During the 2019/2020 financial year, the SAPS activated and completed additional projects, through the procurement and placement of park homes, to address urgent needs for additional accommodation within the SAPS Infrastructure Development Programme, as depicted below:

Province	Name	Completion date
Establishment of living quarters at deep rural police stations		
Eastern Cape	Elandsheights	2020-03-04
Eastern Cape	Qhasa	2020-03-06
Eastern Cape	Pholile	2019-11-27
North West	Mareetsane	2019-12-03
	Establishment of victim-friendly fac	cilities
Gauteng	Lenasia South	2019-10-10
Gauteng	Phuthanong	2019-05-17
Limpopo	Apel	2019-11-21
North West	Ikageng	2019-05-15
Mpumalanga	Kwamhlanga	2019-05-17
E	stablishment of additional office accor	nmodation
Eastern Cape	Cofimvaba	2019-11-26
Mpumalanga	Kwamhlanga	2019-05-17
Gauteng	Phuthanong	2019-05-17
North West	Ikageng	2019-05-15

Province	Name	Completion date
	Establishment of police stations (contact p	points)
		· · · · · · · · · · · · · · · · · · ·
Gauteng	Lenasia South	2019-10-10

ACQUISITION OF LEASED POLICE STATIONS AND LAND

In 2019/2020, no deed of sale documentation was finalised for both the acquisition of land and the acquisition of leased police stations.

USER ASSET MANAGEMENT PLAN

The User Asset Management Plan (UAMP), for 2021/2022, was approved by the National Commissioner, on 31 March 2020. The Plan was submitted, to both the Department of Public Works and Infrastructure and National Treasury, on 1 April 2020.

SECURITY UPGRADING OF POLICE STATIONS

Based on the previous spate of attacks on police stations, as a result of criminal activities, protest action, riots, attacks and unnatural deaths of employees of the SAPS, both on or off duty, have been regarded as a threat to the stability of the country. The SAPS Top Management, thereafter, prioritised the safety and wellbeing of all SAPS employees, as well as the safety at police stations. These attacks necessitated an urgent intervention, to establish the security safety gaps at police stations, to prevent any loss of life, injuries and damage to state property. A total of 90 police stations were identified by the Visible Policing Division for the implementation of security upgrades, in a phased-in approach. The provincial breakdown of the prioritised stations are depicted in the table below:

Province	No of stations prioritised
Eastern Cape	9
Free State	9
Gauteng	11
KwaZulu-Natal	8
Limpopo	10
Mpumalanga	10
North West	10
Northern Cape	9
Western Cape	14
Total	90

All 90 police stations have been physically inspected and all site assessments have been compiled for procurement purposes. Unfortunately, no security upgrading projects were completed, during 2019/2020.



CAPITAL INVESTMENT, MAINTENANCE AND ASSET MANAGEMENT PLAN

SAPS CAPITAL WORKS

Progress made on implementing the Capital Investment and Asset Management Plan.

Category type

New police facility (N)	A police facility constructed on a new site, where no police facility existed previously, or an additional facility is built, but the existing one is not closed.
Newly re-established police facility (NRE)	An existing police facility that is replaced by new structures on a new site and where the existing police facility is closed.
Re-established police facility (RE)	An existing police facility that is upgraded with major works and/or extensive additional new structures on the existing site.
Repaired and upgraded (R&U)	Existing police facilities that are repaired and upgraded to modern standards, with only minor additions.

FOCUS AREA 1: POLICE STATIONS: CONSTRUCTION: SITE CLEARANCE

A total number of 10 projects were planned for completion, during 2019/2020 and eight were completed.

Province	Name	Completion date	Province	Name	Completion date
Eastern Cape	Alice (NRE)	2020-03-31	Free State	Villiers (NRE)	2020-03-31
Eastern Cape	Peddie (NRE)	2020-03-31	Mpumalanga	Bushbuckridge (NRE)	2020-03-31
Eastern Cape	Chalumna (NRE)	2020-03-31	KwaZulu-Natal	Mkuze (R&U)	2020-03-31
Free State	Rosendal (R&U)	2020-03-31	Western Cape	Porterville (R&U)	2020-03-31

FOCUS AREA 1: POLICE STATIONS: CONSTRUCTION: PLANNING AND DESIGN

A total number of 17 projects were planned for completion and no projects were completed, in 2019/2020.

FOCUS AREA 1: POLICE STATIONS: CONSTRUCTION: EXECUTION

A total number of three projects were planned for completion, during 2019/2020 and two were completed.

Province	Name	Completion date	Province	Name	Completion date
Eastern Cape	Pholile (N)	2019-04-10	Eastern Cape	Qhasa (N)	2019-11-12

FOCUS AREA 2: REPAIR AND UPGRADE: POLICE STATIONS (R&U)

A total number of seven projects were planned for completion, in 2019/2020 and 17 were completed, aligned to the SAPS Infrastructure Development Programme.

			_		
Province	Name	Completion date		Province	Name
Eastern Cape	Kolomane	2020-03-31		Mpumalanga	Sheepmoor
Free State	Tweeling Cell Block	2019-09-10		Mpumalanga	Pungutsha
Gauteng	Hammanskraal Detective Academy	2020-03-16		Mpumalanga	Sakhile
KwaZulu-Natal	Port Edward	2020-02-04	1	Mpumalanga	Secunda
KwaZulu-Natal	Mtunzini	2020-03-05		Northern Cape	Norvalspont
Limpopo	Letsitele	2020-03-06	1 [Western Cape	Samora Mac
Mpumalanga	Driefontein	2020-03-23	1	Western Cape	Delft
Mpumalanga	Sabie	2020-02-03	1	Western Cape	Table View
Mpumalanga	Schoemansdal	2020-03-31	1		·

A total number of 28 projects were planned for completion, during 2019/2020 and all were completed.

Province	Name	Completion date	Province	Name	Completior date
Eastern Cape	Alicedale	2020-03-20	KwaZulu-Natal	Ezibayeni	2019-10-04
Eastern Cape	Kamesh	2019-12-31	KwaZulu-Natal	Hammersdale	2019-08-14
Eastern Cape	Ugie	2020-03-19	Limpopo	Letsitele	2019-08-16
Eastern Cape	Fish River	2019-05-15	Limpopo	Naboomspruit	2019-09-17
Eastern Cape	Patensie	2019-10-14	Limpopo	Marble Hall	2019-10-01
Eastern Cape	Willowvale	2020-03-18	Mpumalanga	White River (R&U)	2020-03-01
Free State	Bainsvlei	2019-09-06	Mpumalanga	Louws Creek	2020-03-05
Free State	Fauresmith	2020-03-20	Northern Cape	Rietfontein (R&U)	2019-10-03
Free State	Edenburg	2019-09-20	Northern Cape	Vioolsdrift (R&U)	2019-12-18
Free State	Reddersburg	2020-03-11	Northern Cape	Middelpos	2019-11-15
Gauteng	Bocshkop	2019-10-30	Northern Cape	Victoria West	2020-03-24
Gauteng	Kliprivier	2019-08-16	Western Cape	Mowbray (R&U)	2019-11-26
KwaZulu-Natal	Empangeni	2019-08-30	Western Cape	Franshoek	2019-05-17
KwaZulu-Natal	Franklin	2019-08-26	Western Cape	Philippi	2019-09-11

Completion date

2020-03-23

2020-02-26

2020-03-19

2020-03-20 2020-03-26

2019-05-27 2019-09-02 2019-10-11

FOCUS AREA 4: INSTALLATION OF GENERATORS (N)

A total number of 18 projects were planned for completion, during 2019/2020 and number of 11 were completed.

Province	Name	Completion date
Eastern Cape	Fish River (Moyeni)	2019-11-12
Eastern Cape	Illinge	2019-11-13
Eastern Cape	Lady Grey	2019-07-25
Eastern Cape	Henderson	2019-07-25
Eastern Cape	Kidds Beach	2019-07-24
Eastern Cape	Seymour	2019-11-13

Province	Name	Completion date
Free State	Bainsvlei	2019-08-21
Free State	Steunmekaar	2019-08-21
Free State	Kestell	2019-08-19
Western Cape	Samora Machel	2019-06-26
KwaZulu-Natal	Vryheid	2019-07-05

FOCUS AREA 5: INSTALLATION OF AIR CONDITIONERS (N)

A total number of 61 projects were planned for completion, in the 2019/2020 APP and 63 were completed, in alignment to the SAPS Infrastructure Development Programme.

Province	Name	Completion date	Province	Name	Completion date
Eastern Cape	Alice	2019-10-14	Free State	Theunissen	2019-07-09
Eastern Cape	Bell	2020-02-13	Gauteng	Thembisa	2020-02-20
Eastern Cape	Cambridge West	2019-11-29	Gauteng	Boschkop	2020-03-19
Eastern Cape	Dalasile	2019-10-18	KwaZulu-Natal	Evatt	2019-07-26
Eastern Cape	Duncan Village	2019-11-27	KwaZulu-Natal	Harburg	2019-05-21
Eastern Cape	Hamburg	2019-11-26	KwaZulu-Natal	Hilton	2019-05-21
Eastern Cape	Ida	2019-10-16	KwaZulu-Natal	Inanda	2019-07-23
Eastern Cape	Kei Mouth	2019-08-27	KwaZulu-Natal	Kokstad	2019-07-26
Eastern Cape	Komga	2019-10-14	KwaZulu-Natal	Mountain Rise	2019-05-22
Eastern Cape	Lady Frere	2019-09-04	KwaZulu-Natal	Mtunzini	2019-05-23
Eastern Cape	Ntabathemba	2019-10-16	KwaZulu-Natal	Port Edward	2019-05-23
Eastern Cape	Steve Vukile Tshwete	2020-03-11	KwaZulu-Natal	Umzinto	2019-07-24
Eastern Cape	Tamara	2020-02-13	KwaZulu-Natal	Dundee	2019-04-03
Eastern Cape	Willowvale	2020-03-31	KwaZulu-Natal	Hammersdale	2019-04-04
Eastern Cape	Aliwal North	2019-10-16	KwaZulu-Natal	Hattingspruit	2019-09-11
Eastern Cape	Buffalo Flats	2019-11-28	KwaZulu-Natal	Impendle	2019-05-21
Eastern Cape	Chalumna	2019-08-26	KwaZulu-Natal	Izingolweni	2019-07-25
Eastern Cape	Dimbaza	2019-10-14	KwaZulu-Natal	Mehlomnyama	2019-07-25
Eastern Cape	Elands Heights	2019-10-17	KwaZulu-Natal	Msinsini	2019-07-24
Eastern Cape	Henderson	2019-10-15	KwaZulu-Natal	Ntabamhlophe	2019-04-03
Eastern Cape	Kei Bridge	2019-10-15	KwaZulu-Natal	Umkomaas	2019-07-24
Eastern Cape	Kidds Beach	2019-11-26	Limpopo	Saamboubrug	2019-10-09

Province	Name	Completion date
Eastern Cape	Kubusiedrift	2020-02-14
Eastern Cape	Ndevana	2020-02-13
Eastern Cape	Peddie	2020-02-13
Eastern Cape	Stutterheim	2020-03-11
Eastern Cape	Venterstad	2020-03-09
Free State	Fauresmith	2019-05-15
Free State	Steunmekaar	2019-05-15
Free State	Zastron	2019-05-16
Free State	Bainsvlei	2019-07-10
Free State	Kopanong	2019-05-16

Province	Name	Completion date
Limpopo	Zaaiplaas	2020-03-04
Limpopo	Marble Hall	2020-03-04
Limpopo	Rankins Pass	2019-05-10
Limpopo	Zebediela	2020-03-05
North West	Hebron	2019-09-23
North West	Mmakau	2019-09-23
North West	Wolmaransstad	2019-09-26
North West	Lomanyaneng	2019-09-25
North West	Piet Plessis	2019-09-25

SAPS PLANNED MAINTENANCE PROGRAMME

Category type

Repairs and renovations (R&R)	Existing police facilities that are repaired and renovated to modern standards. Renovations can either be minor or major.
Maintenance: service contract (M)	Existing police facilities that are periodically maintained to prevent costly repairs.

FOCUS AREA 1: REPAIR AND RENOVATIONS AT DEVOLVED POLICE STATIONS: PLANNING AND DESIGN (R&R)

A total number of five projects were planned for completion and no projects were completed, in 2019/2020.

FOCUS AREA 1: REPAIR AND RENOVATIONS AT DEVOLVED POLICE STATIONS: EXECUTION (R&R)

A total number of 12 projects were planned for completion, in 2019/2020 and two were completed.

Province	Name	Completion date	Province	Name	Completion date
Limpopo	Zaaiplaas	2019-06-12	Western Cape	Malmesbury	2020-01-28

INFRASTRUCTURE PROJECTS THAT ARE IN PROGRESS AND THE DATE THEY ARE EXPECTED TO BE COMPLETED

SAPS CAPITAL WORKS PROGRAMME FOCUS AREA 1: CONSTRUCTION: SITE CLEARANCE				
Province Project Projected completion date				
KwaZulu-Natal	Sokhulu	2021-03-31		
Western Cape	Rondebosch	2021-03-31		



SAPS CAPITAL WORKS	PROGRAMME FOCUS AREA 1: CONSTR	RUCTION: PLANNING AND DESIGN
Province	Project	Projected completion date
Eastern Cape	Chatty	2021-03-31
Eastern Cape	Majola	2021-03-31
Eastern Cape	Sterkstroom	2021-03-31
Free State	Sonskyn (Bloemspruit)	2021-03-31
Free State	Kutlwanong	2021-03-31
Gauteng	Evaton	2021-03-31
Gauteng	Riegerpark	2021-03-31
KwaZulu-Natal	Umbumbano (Nkandla)	2021-03-31
SAPS CAPITAL WORKS	PROGRAMME FOCUS AREA 1: CONSTR	RUCTION: PLANNING AND DESIGN
Province	Project	Projected completion date
Limpopo	The Oaks	2021-03-31
Limpopo	Khubvi	2021-03-31
Limpopo	Moletlane	2021-03-31
Mpumalanga	Mariti	2021-03-31
Mpumalanga	Driefontein	2021-03-31
Mpumalanga	Dun Donald	2021-03-31
Western Cape	Makhaza	2021-03-31
Western Cape	Samora Machel	2021-03-31

SAPS CAPITAL WORKS PROGRAMME FOCUS AREA 1: CONSTRUCTION: EXECUTION				
Province Project Projected completion date				
North West	2021-03-31			

SAPS CAPITAL WORKS PROGRAMME FOCUS AREA 5: GENERATORS: POLICE STATIONS:					
Province Project Projected completion date					
Eastern Cape	Mbizeni	2021-03-31			
Eastern Cape	Mqanduli	2021-03-31			
KwaZulu-Natal	Ingogo	2021-03-31			
KwaZulu-Natal	Mehlomnyama	2021-03-31			
Limpopo	Makuya	2021-03-31			
Mpumalanga	Amersfoort	2021-03-31			
Mpumalanga	Davel	2021-03-31			

PLAN TO CLOSE DOWN OR DOWNGRADE ANY CURRENT FACILITIES

Not applicable

PROGRESS MADE WITH MAINTENANCE OF INFRASTRUCTURE

A total number of 17 projects, under the auspices of the planned maintenance category, were planned for, wherein five projects were under planning and design and 12 projects under execution. From the projects planned for, only two projects were completed. The table below depicts the projects that were not completed and have thus been carried over for completion, in the 2020/2021 financial year.

SAPS PLANNED MAINTENANCE PROGRAMME FOCUS AREA 1: REPAIR AND RENOVATIONS: PLANNING AND DESIGN					
Province Project Projected completion date					
Eastern Cape	Mooiplaas	2021-03-31			
Free State	Theunissen	2021-03-31			
Limpopo	Zebediela	2021-03-31			
Gauteng	Morning Side (Sandton)	2021-03-31			
Northern Cape	Kathu	2021-03-31			

SAPS PLANNED MAINTENANCE PROGRAMME FOCUS AREA 1: REPAIR AND RENOVATIONS: EXECUTION					
Province	Project	Projected completion date			
Eastern Cape	Jeffreys Bay	2021-03-31			
Eastern Cape	Lady Grey	2021-03-31			
KwaZulu-Natal	Helpmekaar	2021-03-31			
Limpopo	Bandelierkop	2021-03-31			
Limpopo	Makuya	2021-03-31			
Limpopo	Thabazimbi	2021-03-31			
Mpumalanga	Charl Cilliers	2021-03-31			
Western Cape	Claremont	2021-03-31			
Western Cape	Gans Bay	2021-03-31			
Western Cape	Uniondale	2021-03-31			

DEVELOPMENT RELATING TO THE ABOVE THAT ARE EXPECTED TO HAVE AN IMPACT ON THE DEPARTMENT'S CURRENT EXPENDITURE

- » Change of priorities, due to organisational developments.
- » Intergovernmental dependencies, i.e. dependency on municipalities and other government departments for town planning processes.
- » Labour disputes and business forums interfering at sites.
- » Performance of appointed service providers (consultants and contractors).
- » Dependency on external stakeholders on specialised items (supply, delivery and installation

of roof trusses; installation of aluminium doors and windows; galvanisation of steelwork for cell kitchen equipment, stoves, extractor fans, cell doors and windows, etc.).

» Poor performance by appointed service providers (contractors).

DETAILS OF HOW ASSET HOLDINGS CHANGED OVER THE PERIOD UNDER REVIEW, INCLUDING INFORMATION ON DISPOSALS, SCRAPPING AND LOSS, DUE TO THEFT

Not applicable

MEASURES TAKEN TO ENSURE THAT THE DEPARTMENT'S ASSET REGISTER REMAINED UP-TO-DATE DURING THE PERIOD UNDER REVIEW

The following interventions were implemented:

- » Continuous training by Supply Chain Management: Facility Management and Asset Operations Management.
- » Constant meetings between National, Provisional and Divisional Offices.
- » Annual inspections conducted by National Supply Chain Management, to ensure data integrity, while quarterly inspections are conducted by Provincial and Divisional Offices.

THE CURRENT STATE OF THE DEPARTMENT'S CAPITAL ASSETS

The functionality, condition and accessibility of the Department's capital assets are captured on the UAMP. This can change, on a daily basis, as the nature of the status is so unique. A snapshot is taken, on an annual basis, to determine the demand and planning process for planned maintenance and capital works. These are budgeted and planned for, on an annual basis.

MAJOR MAINTENANCE PROJECTS THAT HAVE BEEN UNDERTAKEN

The SAPS Infrastructure Development Plan does not distinguish between major and minor building projects. Planned maintenance is only for repairs and maintenance, to keep the police station to its original condition, while any bigger work that is required for outside of the scope of works, gets placed under capital works as a repair and upgrade project.

SOUTH AFRICAN POLICE SERVICE | ANNUAL REPORT 2019/2020

PROGRESS MADE IN ADDRESSING THE MAINTENANCE BACKLOG

The need for maintenance at a police station is determined, in consultation with the end-user and the information is captured and verified on the UAMP. This is an annual demand and planning exercise, in consultation with the end-user. Therefore, the backlog only refers to the projects that have to be carried over into another financial year.

The Organisational Development Component is still in the process of finalising the work study investigation for the re-establishment of Building Services and the Provincial Maintenance Units with the necessary capacity, to address the maintenance backlog.


DETERMINING THE RATE OF PROGRESS OF THE PLAN AND REMEDIAL MEASURES TAKEN

The rate of progress was not according to the plan, due to various investigations that were conducted, which resulted in the delay in the appointment of contractors and consultants.

The performance of contractors, change of priorities, change in the industry (alternative methods, prices, etc.), labour disputes and climatic conditions have delayed the progress of the plan. Contingency projects have been identified for activation purposes.

Appropriation and expenditure relating to infrastructure projects

		2018/2019			2019/2020		
Infrastructure projects	Final appropriation	Actual expenditure	(Over)/under expenditure	Final appropriation	Actual expenditure	(Over)/under expenditure	
	R'000	R'000	R'000	R'000	R'000	R'000	
New and replacement assets	660 030	677 827	- 17 797	436 263	385 664	50 601	
Existing infrastructure assets	24 824	7 223	17 601	127 111	127 111	0	
Upgrading and additions	8 393	4 007	4 386	125 368	125 368	0	
Rehabilitation, renovations and refurbishments	16 431	3 216	13 215	1 743	1 743	0	
Maintenance and repairs	0	0	0	0	0	0	
Infrastructure transfers	0	0	0	0	0	0	
Current	0	0	0	0	0	0	
Capital	0	0	0	0	0	0	
Total	684 854	685 050	- 196	563 374	512 775	50 601	



1. INTRODUCTION

The SAPS employs several mechanisms and criteria that are directed towards the enhancement of the standard of corporate governance in the organisation. These mechanisms include, *inter alia*, the application of the Public Finance Management Act, 1999 (Act No 1 of 1999) and Treasury Regulations, the Management Performance Assessment Tool and the Performance Agreement Framework. The organisation has oversight structures, namely, the SAPS Audit Committee, to review the control governance and risk management, as well as the SAPS Risk Management Committee, to review the organisation's system of risk management.

The progressive implementation of the principles underlying corporate governance remains a medium-term objective for the organisation, given the size and scope of its mandate, resource base and the scope of its operations. The structuring, placement and distribution of resources, directed by the application of the mandate, as per Section 205 (3) of the Constitution of the Republic of South Africa, 1996 are largely informed by the organisational structure and related purpose and functions of individual business units. The SAPS has embarked on a process of reviewing the organisational structures at various levels. This review will include the rationalisation of governance structures within the organisation, in line with good corporate governance.

Established corporate governance-related practices related to accountability, assurance provisioning, the management of conflicts of interest, ethics and integrity management, integrated reporting, risk management and stakeholder management, are to be reviewed to improve corporate governance within the organisation.

2. RISK MANAGEMENT

THE DEPARTMENT HAS A RISK MANAGEMENT POLICY AND STRATEGY

Risk management within the SAPS is guided by an approved Risk Management Policy and Strategy. During the 2017/2018 financial year, the risk management process was redesigned from a centralised to a centre-led approach. A revised Risk Management Strategy, which encompasses the Risk Management Operating Model, Reporting and Governance Model, Quality Model and Communication Model was developed and approved, in 2018/2019. The approved Risk Management Strategy was benchmarked by the Internal Audit Component, in 2019/2020, to determine whether it is in line with best practices.

THE DEPARTMENT CONDUCTS REGULAR RISK ASSESSMENTS TO DETERMINE THE EFFECTIVENESS OF ITS RISK MANAGEMENT STRATEGY AND TO IDENTIFY NEW AND EMERGING RISKS

The SAPS conducts annual operational risk assessments at its various divisions, components,



clusters/districts and police stations, to identify risks that may compromise the achievement of the Department's objectives. A comprehensive risk profile of strategic and operational risks has been established, to guide the internal audit activity and to direct management, at all levels, on the mitigation required for the identified risks.

Over the 2014-2020 strategic planning cycle, the SAPS made significant strides to bring risk management to all levels of the SAPS. During the 2018/2019 financial year, risk assessments were conducted for more than 100 police stations, empowering police station management and personnel to continue with the process of risk management in their daily activities.

A strategic risk assessment was planned during a strategic planning session, conducted in 2019/2020, but was not successful. An alternative approach was followed, to initiate the identification of key strategic risks. These risks were presented to the Risk Management Committee and SAPS Management for recommendation and approval.

THE DEPARTMENT'S RISK MANAGEMENT COMMITTEE ADVISES MANAGEMENT ON THE OVERALL SYSTEM OF RISK MANAGEMENT, ESPECIALLY THE MITIGATION OF UNACCEPTABLE LEVELS OF RISK

The SAPS has a Risk Management Committee, formally constituted, in accordance with the prescripts applicable to the Public Sector Risk Management Framework, chaired by an independent person.

Over the 2014-2020 strategic planning cycle, the functioning of the SAPS Risk Management Committee was inconsistent, signified by lapses and reactivation of the Committee. The Risk Management Committee was re-established, in 2016/2017 and during 2018/2019, a need arose to rationalise and streamline the composition of the Risk Management Committee, to effectively and efficiently advise management on risk management, in line with the recommended practices of the King IV Code of Corporate Governance.

The Department embarked on a process to appoint an independent Risk Management Committee, in 2019/2020. The Committee was formally appointed, in March 2020, chaired by a member who is not in the employment of the SAPS, as required by the Public Sector Risk Management Framework.

THE AUDIT COMMITTEE ADVISES THE DEPARTMENT ON RISK MANAGEMENT AND INDEPENDENTLY MONITORS THE EFFECTIVENESS OF THE SYSTEM OF RISK MANAGEMENT

The Chairperson of the Risk Management Committee is an ex-officio of the SAPS Audit Committee and provides the Audit Committee with reports on the status of risk management within the SAPS. In 2018/2019, the Chairperson of the Audit Committee was invited to attend several Risk Management Meetings, as an independent observer. The Chairperson of the Audit Committee also became a standing invitee of Risk Management Committee Meetings.

WHETHER THE DEPARTMENT SEES PROGRESS IN THE MANAGEMENT OF RISKS, WHETHER THIS HAS TRANSMITTEDINTOIMPROVEMENTS IN THE DEPARTMENT'S PERFORMANCE AND IF NOT, WHAT THE DEPARTMENT PLANS ON DOING TO ADDRESS THIS PROBLEM

The SAPS has achieved mixed results, in terms of its ability to mitigate the strategic risks identified as having a negative impact on the performance of the entire organisation. In 2017/2018, a Station Risk Response Plan was developed, to improve the mitigation of strategic risks. The Station Risk Response Plan identified controls to prevent strategic risks from occurring or reducing their impact.

In 2018/2019, SAPS management indicated that the set strategic risks were too operational in nature. As a result, the management of these strategic risks did not have a significant impact on the improvement of the SAPS' performance.

In 2019/2020, a strategic risk assessment was planned during a strategic planning session, to ensure that strategic risks are aligned to the strategic objectives and objective statements of the SAPS.

With the appointment of the Chief Risk Officer, effective from 1 March 2020, a process has ensued to appoint a service provider, to facilitate the strategic risk assessment with SAPS management, linked to the 2020-2025 Strategic Plan.

3. FRAUD AND CORRUPTION

THE DEPARTMENT'S FRAUD PREVENTION PLAN AND THE PROGRESS MADE IN IMPLEMENTING THE FRAUD PREVENTION PLAN

The SAPS has an established Integrity Management Service. The Section functions as designated ethics officers, in compliance with Chapter 2 of the Public Service Regulations, 2016. The SAPS also has an established Ethics Committee, chaired by a Lieutenant General, to oversee the institutionalising of ethics and integrity within the SAPS.

The SAPS implemented an Ethics and Anti-Corruption Strategy, in 2018, which greatly contributes to the enhancement of initiatives to prevent and detect issues of unethical conduct, fraud and corruption. The Integrity Management Service, in conjunction with the Strategic Management Component, monitor the implementation of the Strategy. The Strategy consists of five pillars, namely; Leadership Imperative, Prevention, Detection, Investigation and Resolution of unethical conduct and corruption.

MECHANISMS IMPLEMENTED TO REPORT FRAUD AND CORRUPTION AND HOW THESE MECHANISMS FUNCTION (THE REPORTING OF CASES AND STEPS TAKEN)

Various other prescripts were issued and implemented by SAPS Management, to prevent and detect fraud and corruption. These include, but is not limited to:

Revised SAPS Employment Regulations, 2018, to include a specific chapter, aligned with Chapter 2 of the Public Service Regulations 2016.

A National Instruction to regulate various issues related to ethics and anti-corruption, inclusive of the following chapters:

- » To address the Code of Conduct, as well as ethical behaviour.
- » To regulate the appointment of ethics officers.
- » To regulate officials who perform remunerative work outside the SAPS.
- » To regulate the Financial Disclosure Framework, in which all SMS, MMS and lower level officials working in high-risk environments, such as finance and supply chain management have to disclose their financial interest.
- » To institutionalise measures to prevent, detect, investigate and resolve issues of possible conflict of interest.
- » Protected disclosure, which also serves as the whistle blowing policy of the SAPS.
- » To ensure proper advocacy and awareness programmes to deal with ethics and corruption.

In terms of financial disclosures, a 100% or 907 submission rate was achieved, on SMS level, 2 221 or 96% on MMS level and 10 602 or 95% on lower levels, in the financial and supply chain management environment. A total number of 4 293 officials were registered on the eDisclosure System, in addition to the categories required by the DPSA and will be required to disclose during the next disclosure cycle.

The SAPS currently has various programmes to encourage whistleblowing. Whistleblowing is done through various hotlines, such as the complaints hotline, as well as the hotline of the Public Service Commission and Crime Stop. The SAPS is, however, in the process of establishing a dedicated ethics hotline for this purpose, as well as direct reporting to the Integrity Management Service and the designated Anti-Corruption Units, within the Detective Service Division and the DPCI. Implementation of the hotline is, however, hindered by budget constraints within Government.

Breakdown of the departmental charges for fraud and corruption, for 2019/2020: Placed on roll

Number	Rank	Station/Unit	Misconduct committed	Outcome	
EASTERN CAPE					
1	Constable	Butterworth	Corruption	Not guilty	
2	Sergeant	Kirkwood	Corruption	Not guilty	
3	Warrant Officer	Kirkwood	Corruption	Not guilty	
4	Sergeant	Provincial Head Office: Organised Crime Intelligence	Corruption	Resigned	
5	Warrant Officer	Cradock	Corruption	Dismissal	
6	Sergeant	Cradock	Corruption	Dismissal	
7	Constable	Cradock	Corruption	Dismissal	
8	Constable	Cookhouse	Corruption	Dismissal	
9	Constable	Cradock	Corruption	Dismissal	
10	Sergeant	Steve Vukile Tshwete	Fraud	Pending	
11	Constable	Mthatha POP	Defeating the ends of justice	Pending	
12	Warrant Officer	East London	Corruption	Pending	
13	Warrant Officer	Adelaide	Fraud	Pending	
14	Sergeant	Cradock	Fraud	Pending	
15	Sergeant	Adelaide	Fraud	Pending	
16	Sergeant	Punzana	Fraud	Pending	
17	Sergeant	Adelaide	Fraud	Pending	
18	Constable	Adelaide	Fraud	Pending	
19	Captain	Tsolo	Defeating the ends of justice	Pending	
20	Constable	Port St Johns FCS	Defeating the ends of justice	Final written warning	
21	Sergeant	Kirkwood	Corruption	Not guilty	
22	Sergeant	Kirkwood	Corruption	Not guilty	
23	Warrant Officer	Kirkwood	Corruption	Not guilty	
24	Sergeant	Steve Vukile Tshwete	Corruption	Pending	
		FREE STATE			
1	Constable	Botshabelo Detectives	Aiding an escapee	Dismissed	
2	Warrant Officer	Clocolan Detectives	Corruption	Resigned	
3	Sergeant	Welkom Vehicle Crime Investigation Unit	Corruption	Pending	
4	Captain	Welkom Detectives	Corruption	Pending	
5	Sergeant	Ficksburg	Corruption	Dismissed	
6	Constable	Ficksburg	Corruption	Dismissed	
7	Constable	Ficksburg	Corruption	Dismissed	
8	Constable	Ficksburg	Corruption	Dismissed	
9	Constable	Welkom	Corruption	Pending	
10	Sergeant	Welkom	Corruption	Pending	
11	Sergeant	Welkom	Corruption	Dismissed	



Number	Rank	Station/Unit	Misconduct committed	Outcome
12	Sergeant	Villiers	Corruption	One month suspension without salary
13	Sergeant	Welkom POP	Corruption	Pending
14	Administration Clerk	Provincial Office: Detective Service	Corruption	Pending
15	Warrant Officer	Senekal	Corruption	One month suspension without salary
16	Constable	Senekal	Corruption	One month suspension without salary
17	Warrant Officer	Parkweg	Corruption	Progressive: counselling
18	Sergeant	Parkweg	Fraud	Pending
19	Warrant Officer	Phuthaditjhaba FCS	Corruption	Not guilty
20	Warrant Officer	Odendaalsrus	Corruption	Pending
21	Sergeant	Odendaalsrus	Corruption	Pending
22	Constable	Odendaalsrus	Corruption	Pending
23	Sergeant	Odendaalsrus	Corruption	Pending
24	Constable	Visible Policing: Marquard	Corruption	Pending
25	Constable	Visible Policing: Marquard	Corruption	Pending
26	Constable	Ficksburg Detectives	Corruption	Pending
27	Captain	Sasolburg	Corruption	Resigned
28	Sergeant	Welkom POP	Corruption	Final written warning
29	Sergeant	Odendaalsrus	Corruption	Pending
30	Warrant Officer	Odendaalsrus	Corruption	Pending
31	Sergeant	Zamdela Detectives	Corruption	Dismissed
32	Constable	Welkom FCS	Corruption	Pending
33	Constable	Kagisanong	Corruption	Pending
34	Sergeant	Viljoenskroon	Corruption	Pending
35	Sergeant	Edenville	Fraud	Dismissed
36	Constable	Kagisanong	Corruption	Pending
37	Warrant Officer	Harrismith Court Duties	Aiding an escapee	Pending
38	Warrant Officer	Bohlokong	Aiding an escapee	Pending
39	Constable	Bohlokong	Aiding an escapee	Pending
40	Constable	Bothaville	Corruption	Dismissed
41	Warrant Officer	Visible Policing: Marquard	Corruption	Pending
42	Constable	Parkweg	Corruption	Pending
43	Constable	Welkom Detectives	Corruption	Pending
44	Constable	Welkom Vehicle Identification Section	Corruption	Pending
45	Warrant Officer	Marquard Vispol	Corruption	Pending
46	Warrant Officer	Ficksburg Community Service Centre	Corruption	Pending
47	Constable	Ficksburg Community Service Centre	Corruption	Pending
48	Captain	Selosesha	Corruption	Pending
49	Warrant Officer	Makwane	Corruption	Pending

Number	Rank	Station/Unit	Misconduct committed	Outcome
50	Lt Colonel	Phuthaditjhaba	Corruption	Pending
51	Sergeant	Bothaville	Corruption	Resigned
52	Constable	Bothaville	Corruption	Dismissed
53	Constable	Bothaville	Corruption	Dismissed
54	Constable	Bothaville	Corruption	Dismissed
55	Constable	Bothaville	Corruption	Dismissed
		GAUTENG	;	
1	Constable	Silverton	Corruption	Pending
2	Constable	Silverton	Corruption	Pending
3	Constable	Krugersdorp	Corruption	Dismissed
4	Constable	Sunnyside	Corruption	Not guilty
5	Constable	Etwatwa	Corruption	Withdrawn
6	Constable	Sebokeng	Corruption	Dismissed
7	Accounting Clerk	Katlehong	Corruption	Pending
8	Constable	Pretoria West	Corruption	Pending
9	Constable	Pretoria West	Corruption	Pending
10	Constable	Pretoria West	Corruption	Pending
11	Constable	Linden	Extortion	Withdrawn
12	Constable	Linden	Extortion	Withdrawn
13	Sergeant	Benoni K9	Corruption	Not guilty
14	Constable	Benoni K9	Corruption	Not guilty
15	Constable	Sedibeng K9	Corruption	Final written warning
16	Constable	Sedibeng K9	Corruption	Final written warning
17	Constable	Sedibeng K9	Corruption	Final written warning
18	Warrant Officer	Soweto K9	Corruption	Final written warning
19	Constable	Soweto K9	Corruption	Final written warning
20	Constable	Lyttelton	Corruption	Not guilty
21	Constable	Lyttelton	Corruption	Not guilty
22	Constable	Sebenza	Corruption	Withdrawn
23	Constable	Sebenza	Corruption	Withdrawn
24	Constable	Florida	Corruption	Pending
25	Constable	Fairland	Corruption	Dismissed
26	Sergeant	Linden	Extortion	Withdrawn
27	Constable	Linden	Extortion	Withdrawn
28	Sergeant	Soweto Flying Squad	Corruption	Pending
29	Constable	Soweto Flying Squad	Corruption	Pending
30	Captain	Primrose	Extortion	Not guilty
31	Sergeant	Vosloorus	Extortion	Withdrawn
32	Constable	Vosloorus	Extortion	Withdrawn
33	Constable	Vosloorus	Extortion	Withdrawn
34	Constable	Rietgat	Corruption	Pending
35	Constable	Rietgat	Corruption	Pending
36	Constable	Muldersdrift	Corruption	Pending

Number	Rank	Station/Unit	Misconduct committed	Outcome
37	Constable	Muldersdrift	Corruption	Pending
38	Constable	Boksburg	Corruption	Pending
39	Sergeant	Benoni	Corruption	Pending
40	Constable	Benoni	Corruption	Pending
41	Warrant Officer	Cullinan	Corruption	Pending
42	Constable	Germiston	Corruption	Pending
43	Constable	Boksburg	Corruption	Pending
44	Constable	Boksburg	Corruption	Pending
45	Constable	Duduza	Corruption	Pending
46	Sergeant	Lenasia	Corruption	Pending
47	Constable	Alexandra	Bribery	Pending
48	Constable	Germiston Flying Squad	Corruption	Pending
49	Captain	Johannesburg POP	Corruption	Pending
50	Warrant Officer	Johannesburg POP	Corruption	Pending
51	Sergeant	Sedibeng Flying Squad	Corruption	Pending
52	Constable	Sedibeng Flying Squad	Corruption	Pending
53	Constable	Ivory Park	Corruption	Pending
54	Constable	Ivory Park	Corruption	Pending
55	Constable	Douglasdale	Corruption	Resigned
56	Sergeant	Douglasdale	Corruption	Pending
57	Constable	Norwood	Corruption	Pending
58	Sergeant	Florida	Corruption	Pending
59	Constable	Brooklyn	Corruption	Not guilty
60	Sergeant	Pretoria Central	Corruption	Pending
		KWAZULU-N/		
1	Constable	Durban Central	Corruption	Two months suspension without salary
2	Administration Clerk	Durban Central	Corruption	Two months suspension without salary
3	Constable	Durban Central	Extortion	Pending
4	Constable	Durban Central	Extortion	Pending
5	Constable	Inanda	Extortion	Pending
6	Constable	Inanda	Extortion	Pending
7	Constable	Inanda	Extortion	Pending
8	Sergeant	Inanda	Extortion	Pending
9	Constable	Inanda	Extortion	Pending
10	Warrant Officer	Durban Central	Corruption	Resigned
11	Sergeant	Durban Central	Corruption	Pending
12	Sergeant	Durban Central	Corruption	Pending
13	Warrant Officer	Durban Central	Corruption	Pending
14	Call Centre Operator	Hilton 10111	Corruption	Pending
15	Call Centre Operator	Hilton 10111	Corruption	Pending
16	Call Centre Operator	Hilton 10111	Corruption	Pending
17	Call Centre Operator	Hilton 10111	Corruption	Pending
18	Call Centre Operator	Hilton 10111	Corruption	Pending

Number	Rank	Station/Unit	Misconduct committed	Outcome
19	Call Centre Operator	Hilton 10111	Corruption	Pending
20	Senior Administration Clerk	Hilton 10111	Corruption	Pending
21	Administration Clerk	Hilton 10111	Corruption	Pending
22	Call Centre Operator	Hilton 10111	Corruption	Pending
23	Constable	Durban North	Corruption	Pending
24	Sergeant	Inanda	Corruption	Pending
25	Sergeant	Pinetown	Corruption	Resigned
26	Sergeant	Pinetown	Corruption	Resigned
27	Constable	Amanzimtoti	Corruption	Dismissal
28	Constable	Durban North	Corruption	Pending
29	Warrant Officer	Chatsworth	Extortion	Pending
30	Brigadier	KwaDukuza	Fraud	Pending
31	Brigadier	Inanda	Fraud	Pending
		LIMPOPO	-	
1	Warrant Officer	Driekop	Extortion	Pending
2	Constable	Tzaneen	Extortion	Resigned
3	Sergeant	Polokwane	Extortion	Dismissed
4	Constable	Polokwane	Extortion	Dismissed
5	Sergeant	Morebeng	Corruption	Resigned
6	Constable	Morebeng	Corruption	Resigned
7	Sergeant	Morebeng	Corruption	Not guilty
8	Constable	Morebeng	Corruption	Not guilty
9	Constable	Morebeng	Corruption	Not guilty
10	Warrant Officer	Mogwadi	Defeating the ends of justice	Dismissal
11	Constable	Provincial Office: Organised Crime	Corruption	Pending
12	Sergeant	Provincial Office: Organised Crime	Corruption	Pending
13	Sergeant	Provincial Office: Organised Crime	Corruption	Pending
14	Sergeant	Provincial Office: Organised Crime	Defeating the ends of justice	Pending
15	Constable	Modimolle	Corruption	Pending
16	Constable	Dennilton	Extortion	Pending
17	Constable	Dennilton	Extortion	Pending
18	Major General	Limpopo	Fraud	Pending
		MPUMALANO	GA	
1	Warrant Officer	Middelburg	Fraud	One month suspension without salary
2	Warrant Officer	Vosman	Corruption	Two months suspension without salary
3	Sergeant	Kwamhlanga POP	Corruption	Dismissal
4	Constable	Middelburg Flying Squad	Corruption	Dismissal
5	Constable	Middelburg Flying Squad	Corruption	Dismissal

•

83)

Number	Rank	Station/Unit	Misconduct committed	Outcome
6	Sergeant	Mhluzi Crime Intelligence Service	Corruption	Not guilty
7	Sergeant	Mhluzi Crime Intelligence Service	Corruption	Not guilty
8	Sergeant	Mhluzi Crime Intelligence Service	Corruption	Not guilty
9	Constable	Mhluzi Crime Intelligence Service	Corruption	Not guilty
10	Constable	Mayflower	Corruption	Pending
11	Constable	Mayflower	Corruption	Pending
12	Warrant Officer	Low's Creek	Corruption	Pending
13	Sergeant	Morgenzon	Corruption	Two months suspension without salary
14	Sergeant	Tonga FCS	Corruption	Dismissal
15	Constable	Carolina	Corruption	One month suspension without salary
16	Constable	Carolina	Corruption	Dismissal
17	Sergeant	Komatipoort	Corruption	Pending
18	Warrant Officer	Mhluzi	Corruption	Resigned
19	Captain	Witbank	Corruption	Pending
20	Sergeant	Witbank	Corruption	Pending
21	Constable	Witbank	Corruption	Pending
22	Administration Clerk	Volksrust	Corruption	Pending
23	Sergeant	Kaapmuiden	Corruption	Pending
24	Constable	Middelburg	Corruption	Not guilty
25	Constable	Middelburg	Corruption	Dismissal
26	Warrant Officer	Hendrina	Corruption	Not guilty
27	Constable	Hendrina	Corruption	Not guilty
28	Sergeant	Fernie	Corruption	Written warning
29	Constable	Fernie	Corruption	Not guilty
30	Sergeant	Pienaar	Corruption	Not guilty
		NORTHERN C	APE	
1	Constable	Jan Kempdorp	Extortion	Pending
2	Captain	Anti-Corruption	Fraud	Pending
3	Constable	Kimberley	Corruption	Resigned
	1	NORTH WES	ST	
1	Constable	Biesiesvlei	Corruption	Pending
2	Sergeant	Brits	Corruption	Pending
3	Constable	Brits	Corruption	Pending
4	Constable	Brits	Corruption	Pending
5	Warrant Officer	Klerksdorp	Corruption	Pending
6	Warrant Officer	Provincial Office	Corruption	Provisionally withdrawn
7	Sergeant	Lethlabile	Corruption	Dismissal
8	Warrant Officer	Lethlabile	Corruption	Resigned

Number	Rank	Station/Unit	Misconduct committed	Outcome
9	Sergeant	Klerksdorp	Corruption	Provisionally withdrawn
10	Constable	Klerksdorp	Corruption	Provisionally withdrawn
11	Sergeant	Khuma	Corruption	Pending
12	Constable	Khuma	Corruption	Pending
		WESTERN CA	APE	
1	Constable	Belhar	Fraud	Final written warning
2	Constable	Goodwood	Corruption	Dismissal
3	Constable	Montagu	Bribery	Withdrawn at hearing
4	Constable	Kensington	Extortion	Withdrawn at hearing
5	Sergeant	Philadelphia	Bribery	Dismissal
		CRIME INTELLIO	SENCE	
1	Warrant Officer	KwaZulu-Natal	Extortion	Dismissed
2	Constable	KwaZulu-Natal	Extortion	Dismissed
3	Constable	KwaZulu-Natal	Extortion	Two months suspension without salary
4	Warrant Officer	Head Office	Extortion	Dismissed
5	Constable	Gauteng	Extortion	Not guilty
6	Constable	Gauteng	Corruption	Not guilty
7	Constable	Gauteng	Corruption	Pending
8	Sergeant	KwaZulu-Natal	Corruption	Written warning
9	Constable	Gauteng	Corruption	Pending
10	Senior Accounting Clerk	Mpumalanga	Corruption	Final written warning
11	Constable	Mpumalanga	Corruption	Pending
12	Warrant Officer	Head Office	Corruption	Pending
	1	OPERATIONAL RESPON	NSE SERVICES	
1	Warrant Officer	Skilpadhek Border Post	Extortion and corruption	Progressive: written warning
	1	VISPOL		
1	Sergeant	Rapid Rail Police Unit: Western Cape and Northern Cape	Extortion	Not guilty
2	Constable	Rapid Rail Police Unit: Gauteng North and Limpopo	Extortion	Not guilty
3	Constable	Rapid Rail Police Unit: Gauteng South and North West	Extortion	Dismissed from the service
4	Sergeant	Rapid Rail Police Unit: Gauteng South and North West	Corruption	Pending
		DETECTIVE SER	VICE	
1	Warrant Officer	Anti-Corruption	Extortion	Withdrawn
		FORENSIC SER	VICES	
1	Brigadier	Questioned Documents	Corruption	Dismissal
2	Colonel	Questioned Documents	Corruption	Two months suspension without salary
3	Colonel	Questioned Documents	Corruption	Two months suspension without salary

•

285

Number	Rank	Station/Unit	Misconduct committed	Outcome				
4	Colonel	Questioned Documents	Corruption	Two months suspension without salary				
5	Lieutenant General	Forensic Services Division	Fraud and corruption	Pending				
	HUMAN RESOURCE DEVELOPMENT							
1	Major General	Human Resource Development Division	Corruption	Pending				
2	Colonel	Benoni	Corruption	Pending				
3	Captain	Benoni	Corruption	Pending				
4	Colonel	Benoni	Corruption	Pending				
		HUMAN RESOURCE MA	NAGEMENT					
1	Lieutenant General	Human Resource Management: Head Office	Corruption	Not guilty				
		SUPPLY CHAIN MAN	AGEMENT					
1	Warrant Officer	Worcester Garage	Corruption	No prima facie case				

Fraud and corruption: Breakdown of charges: 1 April 2019 to 31 March 2020

National/ provincial	Members charged	Total cases placed on roll	Disciplinary hearing finalised	Guilty	Not guilty	Withdrawn	Resigned	No prima facie	Progressive	Dismissal	Sanction short of dismissal	Total pending
Eastern Cape	24	13	13	6	9	1	-	1	1	5	-	11
Free State	55	21	21	17	1	-	3	1	l	13	4	33
Gauteng	09	32	26	8	6	10	1	I	I	3	5	35
KwaZulu- Natal	31	6	6	3	I	I	3	I	I	1	2	25
Limpopo	18	6	6	3	З		3	I	I	3	I	6
Mpumalanga	30	22	21	11	6	-	1	1	I	6	5	6
Northern Cape	3	-	-	I	I	I	-	I	I	I	I	2
North West	12	5	5	1	I	3	1	1	I	1	I	7
Western Cape	5	5	Ϋ́	3	I	2	I	1	I	2	-	0
Crime Intelligence	12	6	œ	6	2	I	I	I	I	ε	3	4
ORS	-	1	I	I	I	1	1	1	-	-	0	0
Visible Policing	4	3	3	1	2	I	I	I		1	I	-
Detective Service	-	1	1	1	I	1	I	1	I	I	I	0
Forensic Services	5	4	4	4	I	I	I	I	I	1	3	-
Human Resource Development	4	-	I	I	I	I	I	I	1	I	I	4
Human Resource Management	-	1	1	I	-	I	1	I	1	I	I	0
Supply Chain Management	-	I	I	I	I	I	I	-	I	I	'	0
Total	267	132	124	63	30	16	14	1	2	40	24	141

SOUTH AFRICAN POLICE SERVICE | ANNUAL REPORT 2019/2020

Reasons for not guilty finding

No evidence	17
Insufficient evidence	09
Witness does not want to proceed with case	1
Witness contradicted statement	1
Procedural unfairness	2
Total	30

4. MINIMISING CONFLICT OF INTEREST

The Public Administration Management Act, 2014 (Act No 11 of 2014), read together with the Public Service Regulations, 2016 prohibits public service employees, including SAPS employees, to conduct business with any government department.

The latest Declaration of Interest (SBD 4), issued through National Treasury Instruction Note, dated 31 May 2011, requires bidders to declare, amongst others, whether they are employed by the State. Therefore, supply chain practitioners are now required to utilise the SBD 4 with all written price quotations or bids, in access of R2 000.00 (VAT included). During evaluation of written price quotations or bids, supply chain practitioners are required to verify the identity numbers, as provided in the SBD 4, against National Treasury's Central Supplier Database, as well as the Public Servant Verification System, which resides on the website of the DPSA. Subsequently, where it is found that any of the directors/trustees/members/shareholders are employed by the State, such written price quotations or bids will be disqualified. Documentary proof of the verification must be kept on file for record and audit purposes.

The departmental price quotations forms were revised and circulated nationally. The revised price quotation forms now include a section on compliance verification, which must be completed by the relevant procurement practitioner, prior to the awarding of the contract.

Furthermore, when it is found that a bidder has made a false declaration, such a bidder's written price quotation or bid will be disqualified, in terms of the Treasury Regulations, which prescribe that the accounting officer may disregard the bid of any bidder if that bidder or any of its directors have abused the institution's supply chain management.

All members that participates in bid committees are required to sign confidentiality certificates, as well as conflict of interest declarations

A comprehensive register of employees involved in remunerative work outside the NPA is kept. All employees on the register were inspected. All the financial disclosures of SMS members were verified, in 2019/2020. The Integrity Management Service Section is working with employees to ensure that the details on the submissions are correct and correspond with the details contained in various official databases, such as the Companies and Intellectual Property Commission. All SAPS employees which fall within the categories required to disclose, are subjected to an integrity assessment within a four year cycle. Advocacy programmes were rolled-out to address high-risk environments, such as ports of entry, the recruitment environment, priority police stations, basic training, as well as leadership training. Numerous face-to-face workshops and conferences were conducted, throughout the country. Certain programmes also focus on personnel at operational level, such as ports of entry. Numerous face-to-face workshops and conferences were conducted throughout the country. The Integrity @ Work Programme, is aimed at institutionalising the values of the organisation, which are contained in the Code of Ethics for the SAPS. Other advocacy-related programmes, include anti-corruption awareness, leadership ethics and work ethics. Internal communication networks are also extensively used to communicate issues relating to ethics and anti-corruption.

Conflict of interest is addressed, in accordance with the SAPS Discipline Regulations, 2016.

5. CODE OF CONDUCT

SAPS Management issue circulars, annually, pertaining to applications for remunerative work, outside the SAPS, as well as adherence to the SAPS Code of Conduct.

Employees of the SAPS are bound by the prescripts contained in Section 205 (3) of the Constitution of the Republic of South Africa, 1996 to prevent, combat and investigate crime, to maintain public order, to protect and secure the inhabitants of the Republic and their property and to uphold and enforce the law.

Employees of the SAPS are also bound to uphold and abide by the prescripts contained in the SAPS Act, 1995 (Act No 68 of 1995) and other legislation, SAPS Employment Regulations, 2018 and National Instruction 18 of 2019, to adhere to the SAPS Code of Conduct.

Assessments by the Integrity Management Service, during 2019/2020, revealed that officials are generally non-compliant with the prescripts related to remunerative work and the SAPS Code of Conduct. This non-compliance prompted SAPS Management to implement a certificate, which is to be signed by all SAPS employees. The requirement for the certificate was communicated as follows:

The certificate of compliance is in the form of an affidavit and include a declaration, in terms of remunerative work and the SAPS Code of Conduct. Certificates had to be signed by all SAPS employees and placed on their personal files, by 30 June 2019. All commanders were required to submit a certificate, by 31 July 2019, to confirm that all members under their command have signed such a certificate. Provincial, Divisional and Regional Commissioners are required to sign a certificate, to confirm that all the employees under their command have signed such certificates, by 31 August 2019. The certificates by commanders were consolidated and forwarded to the Integrity Management Service Section, for inclusion in the SAPS Declaration of Interest Register.

Commanders at all levels were also required to read/recite the SAPS Code of Conduct at on duty parades, at management meetings, as well as at other meetings of any nature. This will ensure that the Code of Conduct is properly institutionalised. Posters were disseminated by the Corporate Communication and Liaison Component and Integrity Management Service Section pertaining to the Code of Conduct, as well as ethical behaviour in the SAPS and an instruction was issued to display the same at all police stations and units.

6. SAFETY, HEALTH AND ENVIRONMENTAL ISSUES

Safety, Health and Environmental (SHE) Management aims to promote a safe and healthy working environment, by implementing a framework that allows the SAPS to consistently identify and mitigate its health and safety risks, reduce incidents, enforce legislative compliance and improve overall performance.

SAPS personnel, including communities, are our valued asset and clients. We consult with our clients, in order to meet the legal requirements of the Occupational Health and Safety Act, 1993 (Act No 85 of 1993), as well as Section 24 of the Constitution of South Africa, 1996, which proclaim that everyone has the right to an environment that is not harmful to their health and well-being. SHE Management enforces compliance in the SAPS through:

MEDICAL SURVEILLANCE

A total number of 5 025 authorisations were processed and certified, during 2019/2020.

INCIDENT INVESTIGATION

There was no Section 24 incident that was reported and investigated, during 2019/2020.

SPECIFICATIONS/SPECIAL PROJECTS

Requests for the specification of protective equipment, namely; wide vision goggles and hearing protectors were drafted, during 2019/2020.

OCCUPATIONAL HEALTH AND SAFETY INSPECTIONS/ AUDITS CONDUCTED

A total of 106 premises were inspected at the following business units, in 2019/2020:

No	Province	Name	Date inspected	No	Province	Name	Date inspected
1	Eastern Cape	Buffalo Flats Police Station	2020-02-25	2	Eastern Cape	Butterworth Police Station	2020-02-26
3	Eastern Cape	East London Vehicle Identification and Safeguarding Unit	2020-02-25	4	Eastern Cape	Indwe Police Station	2020-02-24

No	Province	Name	Date inspected
5	Eastern Cape	Mqanduli Police Station	2020-02-27
7	Free State	Bayswater Police Station	2019-10-03
9	Free State	Fauresmith Police Station	2019-07-10
11	Free State	Ladybrand Police Station	2019-07-08
13	Free State	Parkweg Police Station	2019-09-31
15	Free State	Trompsburg Police Station	2019-07-09
17	Free State	Verkeerdevlei Police Station	2019-07-12
19	Free State	Vredefort Police Station	2019-11-28
21	Free State	Wesselsbron Police Station	2019-11-26
23	Gauteng	Cullinan Crime Investigation: Detectives	2019-07-10
25	Gauteng	Heidelberg Police Station	2019-10-10
27	Gauteng	Honeydew Police Station	2020-02-06
29	Gauteng	Khutsong Police Station	2019-08-14
31	Gauteng	Magaliesburg Police Station	2019-08-15
33	Gauteng	Silverton Police Station	2019-07-09
35	Gauteng	Yeoville Police Station	2020-02-26
37	KwaZulu-Natal	Bulwer Police Station	2019-07-15
39	KwaZulu-Natal	Emanguzi Police Station	2019-11-04
41	KwaZulu-Natal	Gingindlovu Police Station	2020-02-25
43	KwaZulu-Natal	Himeville Police Station	2020-02-27
45	KwaZulu-Natal	Jozini Police Station	2019-11-07
47	KwaZulu-Natal	Msinga Police Station	2020-02-24
49	KwaZulu-Natal	Oliviershoek Police Station	2020-02-28
51	KwaZulu-Natal	Sawoti Police Station	2019-07-17
53	KwaZulu-Natal	Umbilo Police Station	2019-07-18
55	KwaZulu-Natal	Umlazi Police Station	2020-02-26

•

No	Province	Name	Date inspected
6	Eastern Cape	Qhasa Police Station	2019-07-19
8	Free State	Boshof Police Station	2019-10-01
10	Free State	Jagersfontein Police Station	2019-07-11
12	Free State	Masilo Satellite Station	2019-11-25
14	Free State	PSS Free State	2019-10-03
16	Free State	Ventersburg Police Station	2019-11-25
18	Free State	Viljoenskroon Police Station	2019-11-27
20	Free State	Wanda Police Station	2019-10-02
22	Gauteng	Boksburg Detectives	2020-02-26
24	Gauteng	Garankuwa FCS	2019-08-16
26	Gauteng	Hekpoort Police Station	2019-08-15
28	Gauteng	Kagiso Police Station	2019-10-09
30	Gauteng	Loate Police Station	2019-07-11
32	Gauteng	Midrand Police Station	2019-10-11
34	Gauteng	Sunnyside Police Station	2020-02-07
36	KwaZulu-Natal	Babanago Police Station	2020-02-25
38	KwaZulu-Natal	Dududu Police Station	2019-07-17
40	KwaZulu-Natal	Franklin Police Station	2019-07-15
42	KwaZulu-Natal	Groenvlei Police Station	2020-02-24
44	KwaZulu-Natal	Ingwavuma Police Station	2019-11-05
46	KwaZulu-Natal	Mbazwana Police Station	2019-11-06
48	KwaZulu-Natal	Ndumo Police Station	2019-11-05
50	KwaZulu-Natal	Phoenix Police Station	2020-02-26
52	KwaZulu-Natal	Taylors Halt Police Station	2019-07-15
54	KwaZulu-Natal	Umbombo Police Station	2019-11-07
56	KwaZulu-Natal	Upper Tugela Police Station	2020-02-28

SOUTH AFRICAN POLICE SERVICE | ANNUAL REPORT 2019/2020

No	Province	Name	Date inspected	
57	Limpopo	Alldays Police Station	2019-07-31	5
59	Limpopo	Malamulele Police Station	2019-11-06	6
61	Limpopo	Modimolle Police Station	2019-07-20	6
63	Limpopo	Provincial Crime Intelligence Gathering	2019-11-05	6
65	Limpopo	Provincial FCS	2019-11-04	6
67	Limpopo	Siloam Police Station	2019-07-30	6
69	Limpopo	Waterpoort Police Station	2019-07-31	7
71	Mpumalanga	Embalenhle Police Station	2019-08-22	7
73	Mpumalanga	Grootvlei Police Station	2019-08-19	7
75	Mpumalanga	Matsulu-C Police Station	2019-06-26	7
77	Mpumalanga	Nelspruit Organised Crime	2019-06-24	7
79	Mpumalanga	Ogies Police Station	2019-08-22	8
81	Mpumalanga	Secunda K9 Unit	2019-08-21	8
83	North West	Brits LCRC	2019-07-08	8
85	North West	Ikageng Police Station	2019-10-31	8
87	North West	Mahikeng Detectives	2019-07-02	8
89	North West	Potchefstroom Crime Intelligence	2019-11-01	9
91	North West	Stilfontein K9 Unit	2019-10-28	9
93	Northern Cape	Alexanderbay Police Station	2020-02-12	9

No	Province	Name	Date
58	Limpopo	Giyani Police	inspected 2019-11-06
60	Limpopo	Station Marble Hall	2019-11-05
	Limpopo	Police Station	
62	Limpopo	Polokwane Bomb Disposal	2019-11-03
64	Limpopo	Provincial Criminal Record and Crime Scene Management Criminal Profiling Centre	2019-11-04
66	Limpopo	Seshego Vehicle Identification and Safeguarding Unit	2019-11-03
68	Limpopo	Vhulaudzi Police Station	2019-07-30
70	Mpumalanga	Bethal Police Station	2019-08-20
72	Mpumalanga	Evander Police Station	2019-08-21
74	Mpumalanga	Hartebeeskop Police Station	2019-06-25
76	Mpumalanga	Middelburg Crime Intelligence	2019-06-27
78	Mpumalanga	Nelspruit Technology Management Service	2019-06-24
80	Mpumalanga	Sakhile Police Station	2019-08-19
82	North West	Boitekong Police Station	2019-07-05
84	North West	Buffelshoek Police Station	2019-10-30
86	North West	Klerksdorp DPCI	2019-10-29
88	North West	Mahikeng Human Resource Management and Human Resource Development	2019-07-02
90	North West	Rustenburg LCRC	2019-07-04
92	North West	Tlhabane Police Station	2019-07-05
94	Northern Cape	Augrabies Police Station	2019-09-16

No	Province	Name	Date inspected
95	Northern Cape	Groblershoop Police Station	2019-09-19
97	Northern Cape	Hopetown Detectives	2019-07-08
99	Northern Cape	Kenhardt Police Station	2019-09-17
101	Northern Cape	Kuruman Police Station	2019-07-09
103	Northern Cape	Postmasburg Detectives	2019-07-10
105	Northern Cape	Upington Detectives	2019-09-20

7.

No	Province	Name	Date inspected
96	Northern Cape	Hondeklip Bay Police Station	2020-02-10
98	Northern Cape	Kanoneiland Police Station	2019-09-18
100	Northern Cape	Komaggas Police Station	2020-02-10
102	Northern Cape	Lime Acres Police Station	2019-07-11
104	Northern Cape	Steinkopf Police Station	2020-02-11
106	Northern Cape	Van Zylrus Police Station	2020-02-14

PARLIAMENTARY COMMITTEES

BRIEFINGS BY THE SAPS TO PARLIAMENTARY COMMITTEES

Date	Committee	Agenda	Matters raised by committees	How the SAPS addressed these issues
2 to 3 July 2019	РСоР	The 2019/2020 Budget, APP and the 2014-2020 Strategic Plan of the SAPS.	Clarity seeking questions and additional information was requested by the Committee members, during the briefing. Report of the PCoP on the 2019/2020 Budget Vote (Vote 23) and the APP of the SAPS, dated 9 July 2019.	Responses were provided, during the briefing. Written responses to the request of information and recommendations, were submitted to the Committee.
17 July 2019	Select Committee on Security and Justice	The 2019/2020 Budget, APP and the 2014-2020 Strategic Plan of the SAPS.	Clarity seeking questions and additional information was requested by the Committee members, during the briefing.	Responses were provided, during the briefing. Written responses to the request for additional information, were submitted to the Committee.
20 August 2019	Standing Committee on Public Accounts (SCOPA)	Orientation Workshop for new SCOPA Members: Briefing by the ACTT.	Clarity seeking questions and additional information was requested by the Committee members, during the briefing.	Responses were provided, during the briefing.

Date	Committee	Agenda	Matters raised by committees	How the SAPS addressed these issues
21 August 2019	РСоР	Orientation Workshop for new Committee Members: Briefing by the SAPS on its priorities.	Clarity seeking questions and additional information was requested by the Committee members,	Responses were provided, during the briefing.
		phonies.	during the briefing.	Written responses to the request for additional information, were submitted to the Committee.
27 August 2019	Portfolio Committees on Tourism and Police	Joint Consultative Workshop on Tourist Safety and Security in South Africa.	Clarity seeking questions and additional information was requested by the Committee members,	Responses were provided, during the briefing.
			during the briefing.	Written responses to the Committee recommendations, were submitted.
4 September 2019	Standing Committee on Finance	Briefing by the DPCI on the Steinhoff investigation.	Clarity seeking questions and additional information was requested by the Committee members, during the briefing.	Responses were provided, during the briefing.
10 September 2019	Portfolio Committee on Basic Education	Briefing by the SAPS on the Implementation of the School Safety Programme.	Clarity seeking questions and additional information was requested by the Committee members,	Responses were provided, during the briefing.
			during the briefing.	Written responses to the request for additional information, were submitted to the Committee.
11 September and 30 October 2019	Select Committee on Security and Justice	Briefing by the SAPS on the Draft Notice: Declaration of Amnesty, in terms of	Clarity seeking questions and additional information was requested by the	Responses were provided, during the briefing.
		Section 139, of the Firearms Control Act, 2000 (Act No 60 of 2000).	Committee members, during the briefing.	Written responses were provided on matters, which were not responded to, in the meeting.
12 and 18 September 2019	РСоР	Briefing by SAPS on the 2018/2019 Annual Crime Statistics.	Clarity seeking questions and additional information was requested by the	Responses were provided, during the briefing.
			Committee members, during the briefing.	Written responses were provided on matters, which were not responded to, in the meeting.

Date	Committee	Agenda	Matters raised by committees	How the SAPS addressed these issues
8 and 9 October 2019	РСоР	Briefing by the SAPS on the 2018/2019 Annual Report.	Clarity seeking questions and additional information was requested by the Committee members, during the visit. Report of the PCoP on the 2018/2019 Annual Report of the SAPS, dated 16 October 2019.	Responses were provided, during the briefing. Written responses to the Committee recommendations, were submitted.
23 October 2019	PCoP	Briefing by the SAPS on the Draft Notice: Declaration of Amnesty, in terms of Section 139, of the Firearms Control Act, 2000 (Act No 60 of 2000).	Clarity seeking questions and additional information was requested by the Committee members, during the briefing.	Responses were provided, during the briefing. Written responses to the request for additional information were submitted to the Committee.
30 October 2020	PCoP	Briefing by the SAPS on the Gauteng, KwaZulu- Natal and the Western Cape Provincial Action Plans.	Clarity seeking questions and additional information was requested by the Committee members, during the briefing.	Responses were provided, during the briefing.
20 November 2019	РСоР	Western Cape Community Policing Forums and neighborhood watches.	Clarity seeking questions and additional information was requested by the Committee members, during the briefing.	Responses were provided, during the briefing.
27 November 2019	РСоР	Briefing by the SAPS on the petition of Mr Basson.	Clarity seeking questions and additional information was requested by the Committee members, during the briefing.	Responses were provided, during the briefing.
5 February and 11 March 2020	Select Committee on Security and Justice	Briefing by the SAPS on the proposed amendments to the Cybercrimes Bill.	Clarity seeking questions and additional information was requested by the Committee members, during the briefing.	Responses were provided during the briefing.
19 February and 4 March 2020	PCoP	Briefing by the SAPS on the first, second and third quarterly performance reports, 2019/2020.	Clarity seeking questions and additional information was requested by the Committee members, during the briefing.	Responses were provided, during the briefing. Written responses and additional information were submitted to the Committee.

Date	Committee	Agenda	Matters raised by committees	How the SAPS addressed these issues
6 March 2020	Standing Committee on the Auditor- General	Briefing by the SAPS on the ongoing threats of violence and intimidation of auditors in the municipalities.	Clarity seeking questions and additional information was requested by the Committee members, during the briefing.	Responses were provided, during the briefing.
10 March 2020	Portfolio Committee on Public Works and Infrastructure	Briefing by the SAPS on the safety and security at Parliamentary Villages.	Clarity seeking questions and additional information was requested by the Committee members, during the briefing.	Responses were provided, during the briefing.

Date	Committee	Agenda	Matters raised by committees	How the SAPS addressed these issues
11 March 2020	PCoP	Briefing by the SAPS on the consideration of the following petitions:	Clarity seeking questions and additional information was requested by the	Responses were provided, during the briefing.
		Re-enlistment of the former Ciskei and Transkei members.	Committee members, during the briefing.	
		Petition from the residents of Kempton Park, in Gauteng, calling on the National Assembly to investigate chronic inadequate visible policing and shortage of vehicles at the Kempton Park Police Station.		
		Petition from the residents of Wattville, in Gauteng, calling on the National Assembly to address the escalation of crime, including GBV and violence against children, as well as the need for a police station in the area.		
		Petition from the residents of Actonville, in Gauteng, calling on the National Assembly to investigate the high crime rate and drugs, the provision of police kiosks and police vehicles in the area.		
		Petition from the residents of Kokomeng and the neighbouring villages, asking for the reopening of the Kokomeng Police Station, in North West.		
17 March 2020	SCOPA	Briefing on the deviations, expansions, irregular, fruitless and wasteful expenditure, as stated in the SAPS	Clarity seeking questions and additional information was requested by the Committee members,	Responses were provided, during the briefing.
		Annual Report.	during the briefing.	Written responses and monthly reports to be submitted the Committee.

• `

)

OVERSIGHT VISIT BY PARLIAMENTARY COMMITTEES

Date	Committee	Purpose of the visit	Matters raised by committees	How the SAPS addressed these issues
28 August 2019	PCoP and Defence and Military Veterans	Joint oversight to communities, in the Western Cape, where the SANDF is deployed.	Clarity seeking questions and additional information was requested by the Committee members, during the visit.	Responses were provided, during the visit.

298

8. STANDING COMMITTEE ON PUBLIC ACCOUNTS RESOLUTIONS

There were no SCOPA Resolutions adopted, for 2019/2020.

9. PRIOR MODIFICATIONS TO AUDIT REPORTS

Nature of the qualification adverse opinion and m compliance	atters of non-	Financial year in which it first arose	Progress made in clearing/resolving the matter
"I was unable to obtain suff audit evidence for the reported the indicators below. This was a performance not being supp underlying records that could audit purposes. I was unab reported achievement by a Consequently, I was unab whether any further adjustme to the reported achievements	ed achievement o due to the reported orted by accurate d be provided fo le to confirm the alternative means ole to determine ents were required	f 1 7 2 2	The Department implemented a new requirement from the AGSA, in terms of evidence documents, in support of reported performance information for all performance indicators in the APP, namely; a schedule reflecting a summary of underlying records, disaggregated, per organisational level (i.e. national, provincial, cluster/district and police station levels), accompanied by a data set reflecting the detail of all the underlying records included in the performance results.
Performance indicator	Reported achievement		The Monitoring and Evaluation Section maintains reported performance and
Number of reported serious crime	1 681 328		maintains reported performance and evidence documents for reference and audit purposes.
Number of reported crimes against women	179 683		
Number of reported crimes against children	45 229		
Number of reported property-related crime	498 198		
Number of reported stolen/ robbed vehicles recovered	28 418		
Percentage of escapees from police custody versus arrested and charged	0,048%		
Average national reaction time to Alpha complaints	17:05 minutes		
Average national reaction time to Bravo complaints	20:28 minutes		
Average national reaction time to Charlie complaints	18:48 minutes		



Nature of the qu adverse opinio col			Financial year in which it first arose	Progress made in clearing/resolving the matter
"The achievement in report did not ac evidence provided for The supporting evid that the achieveme as follows:"	gree with the or the indicator dence provide	e supporting s listed below. ed indicated	2018/2019	The Department implemented a new requirement from the AGSA, in terms of evidence documents, in support of reported performance information for all performance indicators in the APP, namely; a schedule reflecting a summary of underlying records, disaggregated, per organisational level (i.e. national, provincial, cluster/district and police
Performance indicator	Reported achievement	Audited value		station levels), accompanied by a data set reflecting the detail of all the underlying
Number of stolen/ lost and illegal firearms recovered	7 141	10 204		records included in the performance results. The Monitoring and Evaluation Section
Number of SAPS- owned firearms reported as stolen/lost	607	689		maintains reported performance and evidence documents for reference and audit purposes.
Number of rural and rural/ urban mixed police stations implementing the set criteria of the four pillars of the Rural Safety Strategy	880	549		
Number of schools identified to implement the School Safety Programme	1 300	174		
Percentage of applications for new firearm licenses finalised within 90 working days	70,31%	62,26%		

Nature of the qualification, disclaimer, adverse opinion and matters of non- compliance		Financial year in which it first arose	Progress made in clearing/resolving the matter
"I was unable to obtain su audit evidence for the repor the indicators below. This was performance not being sup underlying records that cou audit purposes. I was una reported achievement by Consequently, I was unc whether any further adjustry to the reported achievement	ted achievement of a due to the reported ported by accurate uld be provided for ble to confirm the alternative means. uble to determine nents were required	2018/2019	The Department implemented a new requirement from the AGSA, in terms of evidence documents, in support of reported performance information for all performance indicators in the APP, namely; a schedule reflecting a summary of underlying records disaggregated, per organisational level (i.e national, provincial, cluster/district and police station levels), accompanied by a data set reflecting the detail of all the underlying records included in the performance results.
Performance indicator	Reported achievement		The Monitoring and Evaluation Section maintains reported performance and
Detection rate for serious crime	36,37%		evidence documents for reference and audi purposes.
Percentage of trial-ready rate case dockets for serious crime	89,92%		
Conviction rate for serious crime	89,79%		
Detection rate for contact crime	50,58%		
Percentage of trial-ready case dockets for contact crime	90,14%		
Conviction rate for contact crime	81,95%		
Detection rate for crimes committed against women 18 years and above (murder, attempted murder, all sexual offences, common assault and assault GBH)	73,81%		
Percentage of trial- ready case dockets for crimes committed against women 18 years and above (murder, attempted murder, all sexual offences, common assault and assault GBH)	90,08%		
Conviction rate for crimes committed against women 18 years and above (murder, attempted murder, all sexual offences, common assault and assault GBH)	84,81%		

•

301

Nature of the qualificat adverse opinion and r complian	natters of non-	Financial year in which it first arose	Progress made in clearing/resolving the matter
Performance indicator	Reported achievement		
Detection rate for crimes committed against children under 18 years (murder, attempted murder, all sexual offences, common assault and assault GBH)	69,19%		
Percentage trial-ready case dockets for crimes committed against children under 18 years (murder, attempted murder, all sexual offences, common assault and assault GBH)	86,12%		
Conviction rate for crimes committed against children under 18 years (murder, attempted murder, all sexual offences, common assault and assault GBH)	90,06%		
Detection rate for contact-related crime	49,81%		
Percentage of trial-ready case dockets for contact- related crime	92,67%		
Conviction rate for contact-related crime	87,86%		
Detection rate for property-related crime	15,51%		
Percentage of trial- ready case dockets for property-related crime	90,89%		
Conviction rate for property-related crime	90,09%		
Detection rate for other serious crime	36,16%		
Percentage of trial-ready case dockets for other serious crime	88,06%		
Conviction rate for other serious crime	96,79%		
Detection rate for criminal and violent conduct during public protests	48,23%		
Percentage of trial-ready case dockets for criminal and violent conduct during public protests	92,81%		
Conviction rate for criminal and violent conduct during public protests	69,54%		

Nature of the qualification, disclaimer, adverse opinion and matters of non- compliance "The achievement in the annual performance report did not agree with the supporting evidence provided for the indicators listed below. The supporting evidence provided indicated that the achievement of these indicators were as follows:"			Financial year in which it first arose	Progress made in clearing/resolving the matter		
			2018/2019	The Department implemented a new requirement from the AGSA, in terms of evidence documents, in support of reported performance information for all performance indicators in the APP, namely; a schedule reflecting a summary of underlying records disaggregated, per organisational level (i.e		
Performance indicator	Reported achievement	Audited value		national, provincial, cluster/district and poli- station levels), accompanied by a do set reflecting the detail of all the underlyi records included in the performance results		
Detection rate for serious commercial crime-related charges	98,93%	80%		The Monitoring and Evaluation Secti maintains reported performance a evidence documents for reference and au		
Percentage of trial-ready case dockets for fraud and corruption by individuals within the JCPS Cluster	82,37%	58%		purposes.		
Percentage of trial-ready case dockets for serious commercial crime-related charges "The reported achievement of the target of 53% was not reliable, as the Department did not have an adequate performance management system to maintain records, to enable reliable reporting on the achievement of targets. As a result, I was unable to obtain sufficient appropriate audit evidence in some instances, while in other cases the supporting evidence provided did not agree with the reported achievement. Based on the supporting evidence that was provided, the achievement was 70%, but I was unable to confirm the reported achievement by alternative means. Consequently, I was unable to determine whether any further adjustments were required to the reported achievement."		2015/2016	The Department implemented a new requirement from the AGSA, in terms of evidence documents, in support of reported performance information for all performance indicators in the APP, namely; a schedule reflecting a summary of underlying records, disaggregated, per organisational level (i.e. national, provincial, cluster/district and police station levels), accompanied by a data set reflecting the detail of all the underlying records included in the performance results. The Monitoring and Evaluation Section maintains reported performance and evidence documents for reference and audit purposes.			
Percentage of biology DNA intelligence case exhibits (entries) finalized "I was unable to obtain sufficient appropriate audit evidence for the reported achievement of the target. This was due to limitations placed on the scope of my work, as no evidence was provided to confirm the registration and finalisation dates of the exhibits. I was unable to confirm the reported achievement by alternative means. Consequently, I was unable to determine whether any adjustments were required to the achievement of 79, 58% as reported in the annual performance report."		2018/2019	The Department implemented a new requirement from the AGSA, in terms of evidence documents, in support of reported performance information for all performance indicators in the APP, namely; a schedule reflecting a summary of underlying records, disaggregated, per organisational level (i.e. national, provincial, cluster/district and police station levels), accompanied by a data set reflecting the detail of all the underlying records included in the performance results.			

303

Nature of the qualificat adverse opinion and r complian	natters of non-	Financial year in which it first arose	Progress made in clearing/resolving the matter		
"I was unable to obtain su audit evidence for the repor the indicators below. This we placed on the scope of my to confirm the reported alternative means. Consequ to determine whether any required to the achievement annual performance report.	ted achievement of as due to limitations work. I was unable achievement by yently, I was unable adjustments were ts as reported in the	2017/2018	The Department implemented a new requirement from the AGSA, in terms of evidence documents, in support of reported performance information for all performance indicators in the APP, namely; a schedule reflecting a summary of underlying records disaggregated, per organisational level (i.e. national, provincial, cluster/district and police station levels), accompanied by a data set reflecting the detail of all the underlying records included in the performance results.		
Performance indicator	Reported achievement		The Monitoring and Evaluation Section		
Percentage of physical security assessments finalised, as per Annual Assurance Schedule	113,59%		maintains reported performance and evidence documents for reference and audit purposes.		
Percentage of ICT security assessments finalised, as per the Annual Assurance Schedule	239,86%				
Percentage of reactive intelligence reports that were operationalised by the relevant business unit	43,90%				
Percentage of proactive intelligence reports that were operationalised by the relevant business unit	60,32%				

Nature of the qualification, disclaimer, adverse opinion and matters of non- compliance "The achievement in the annual performance report did not agree with the supporting evidence provided for the indicators listed below. The supporting evidence provided indicated that the achievement of these indicators were as follows:"			Financial year in which it first arose	Progress made in clearing/resolving the matter The Department implemented a new requirement from the AGSA, in terms of evidence documents, in support of reported performance information for all performance indicators in the APP, namely; a scheduler reflecting a summary of underlying records disaggregated, per organisational level (i.e. national, provincial, cluster/district and policed)		
			2017/2018			
Performance indicator	Reported achievement	Audited value		station levels), accompanied by a dat set reflecting the detail of all the underlyin		
Number of early warning reports generated for proactive policing operations	32 805	19 683		records included in the performance results. The Monitoring and Evaluation Section maintains reported performance and evidence documents for reference and audi purposes.		
Number of threat and risk assessment reports generated for proactive policing operations	47 623	13 016				
Number of security clearances issued	1 215	752				
Percentage of arrests of identified transnational crime suspects facilitated	100%	33%				
Number of intelligence analysis reports generated for reactive policing operations "The reported performance achievement of 195 667 for the target of 141 423 was not reliable, as the department did not have an adequate recordkeeping system to enable reliable reporting on the achievement of this indicator. As a result, I was unable to obtain sufficient appropriate audit evidence in some instances, while in other cases the supporting evidence provided did not agree with the reported achievement. Based on the supporting evidence provided, the achievement was 86 967, but I was unable to confirm the reported achievement by alternative means. Consequently, I was unable to determine whether any further adjustments were required to the reported achievement."			2017/2018	The Department implemented a new requirement from the AGSA, in terms of evidence documents, in support of reported performance information for all performance indicators in the APP, namely; a schedule reflecting a summary of underlying records disaggregated, per organisational level (i.e. national, provincial, cluster/district and police station levels), accompanied by a data set reflecting the detail of all the underlying records included in the performance results. The Monitoring and Evaluation Section maintains reported performance and evidence documents for reference and aud purposes.		

•

305

Nature of the qualification, disclaimer, adverse opinion and matters of non- compliance	Financial year in which it first arose	Progress made in clearing/resolving the matter
Percentage of network operations successfully terminated "The reported performance achievement of 35,38% for the target of 100% was not reliable, as the Department did not have an adequate performance management system to maintain records, to enable reliable reporting on the achievement of targets. As a result, I was unable to obtain sufficient appropriate audit evidence in some instances, while in other cases the supporting evidence provided did not agree with the reported achievement. Based on the supporting evidence that was provided, the achievement was 30%, but I was unable to confirm the reported achievement by alternative means. Consequently, I was unable to determine whether any further adjustments were required to the reported achievement."	2017/2018	The Department implemented a new requirement from the AGSA, in terms of evidence documents, in support of reported performance information for all performance indicators in the APP, namely; a schedule reflecting a summary of underlying records, disaggregated, per organisational level (i.e. national, provincial, cluster/district and police station levels), accompanied by a data set reflecting the detail of all the underlying records included in the performance results. The Monitoring and Evaluation Section maintains reported performance and evidence documents for reference and audit purposes.

10. INTERNAL CONTROL UNIT

In the absence of a dedicated Internal Control Unit, the SAPS established a combined assurance approach, intended to incorporate and optimise all assurance services and functions, to ensure an effective control environment and to support the integrity of information used in decision making, as espoused in the King Code on Corporate Governance, under the stewardship of a Combined Assurance Committee that reported to the SAPS Audit Committee.

The SAPS embarked on a process to develop a new Combined Assurance Framework and Methodology (Risk-Based Approach) to be in line with National Treasury and best practices, such as King IV. The process was initiated subsequent to a presentation on combined assurance, by National Treasury to the Audit Committee.

During 2019/2020, the Office of the Chief Financial Officer reported on the internal control unit, regarding the reliability of reporting, the effectiveness and efficiency of operations and compliance with applicable financial laws and regulations.

The SAPS maintains a register for irregular, fruitless and wasteful expenditure. The National Treasury introduced a new irregular expenditure framework, namely; National Treasury Instruction No 1 of 2018/2019. On identification of any irregular, fruitless and wasteful expenditure, the Internal Control Unit submits a list of irregular transactions to the Loss Management Committee for investigation and to determine the root causes and confirmation of the irregular, fruitless and wasteful expenditure.

A report is provided to the Accounting Officer, on a monthly basis, with recommendations regarding action to be taken. The Financial Management and Administration Division is responsible for the coordination, consolidation and monitoring of the action plans, designed to address audit findings raised by the AGSA.

11. INTERNAL AUDIT AND AUDIT COMMITTEE

11.1 INTERNAL AUDIT ACTIVITY

The objective of the Internal Audit Activity is to provide independent and objective assurance and insight to management on the effectiveness of governance, risk management and internal control systems, in order to assist the SAPS in achieving its objectives. Internal Audit Activity projects are conducted, in accordance with approved risk-based and compliance reviews, performance information audits, information technology audits and forensic audits/investigation plans at police stations, provincial offices, divisions; components and units.

Internal Audit projects were undertaken, during 2019/2020 and reports were presented to the Audit Committee and SAPS Management. Where control weaknesses have been identified, management has/or is in the process of attending to such weaknesses.

The following internal audit work was completed, during 2019/2020:

- » 11 risk-based and compliance reviews, at Head Office
- » 49 risk-based and compliance reviews, at provincial offices, police stations and specialised units
- » 22 performance information audits
- » Two performance audits
- » Four information technology audits
- » 52 follow-up audits
- » Four audits were deferred, including three follow-up audits
- » Six forensic investigations

In 2019/2020, the Chief Financial Officer requested the Internal Audit Activity to review the procurement process, to identify irregular expenditure. The review was conducted on transactions below and above R500 000. The review has assisted the Department in a great deal as subsequent to that the qualification on irregular expenditure was cleared by the AGSA.

The Internal Audit Activity could not appoint an external assessor, as a state of readiness assessment was in progress. The finilisation of the state of readiness was delayed and put on hold, due to the COVID-19 pandemic.



11.2 AUDIT COMMITTEE REPORT

The objective of the Audit Committee is to monitor the SAPS's compliance with applicable laws and regulations, governance processes and continuously assess the performance of the Internal Audit Activity to determine the level of its effectiveness. The Audit Committee operates within the approved Audit Committee Charter, in accordance with the requirements of the PFMA and Treasury Regulations.

We are pleased to present our report, for the financial year ended 31 March 2020.

The table below discloses relevant information on the Audit Committee members. The Audit Committee consisted of four members, all of which were external to the Department:

Name	Qualifications	Internal or external	lf internal, position in the department	Date appointed	Date resigned	No. of meetings attended
Ms B Ngunjiri	BCompt (Hons), CTA, CCSA, CIA	External	N/A	01 November 2010*	N/A	5**
Mr T Boltman	BTech, CFE, CCSA, CGAP, CIA	External	N/A	01 November 2010*	N/A	7**
Mr JE Van Heerden	National Diploma: State Finance and Accounting, Registered Government Auditor (RGA)	External	N/A	01 November 2010*	N/A	7**
Mr M Karedi	BCompt (Hons)	External	N/A	01 November 2010*	N/A	7**
Mr M Mokwele (Ex-officio)#	BCom (Hons), CCSA, CIA, CFE	External	N/A	01 November 2010	N/A	6

* Term of office came to an end, on 30 October 2020. Four new external members were appointed.

#Mr Mokwele was the Chairman of the Enterprise Risk Management Committee and attended the Audit Committee meeting in that capacity. His term ended, on 21 October 2020.

** One Audit Committee meeting was held privately by the Audit Committee members and minutes was recorded.

AUDIT COMMITTEE RESPONSIBILITY

The Audit Committee reports that it has complied with its responsibilities arising from Section 38(1) (a) (ii) of the PFMA, 1999 and Treasury Regulation 3.1.13; namely, that the Department has and maintains a system of Internal Control under the control and direction of the Audit Committee complying with and operating in accordance with regulations prescribed by the PFMA. The Audit Committee also reports that it has adopted appropriate and formal terms of reference as its Audit Committee Charter and has regulated its affairs in compliance with the Charter and has discharged all its responsibilities as contained therein. The said terms of reference is informed by the PFMA, Treasury guidelines and Corporate Governance best practice.

INTERNAL AUDIT

The Audit Committee is satisfied that the Internal Audit function has properly discharged its functions and responsibilities during the year under review and is operating, in terms of the International Standards for the Professional Practice of Internal Auditing and in accordance with the approved Internal Audit Charter.

The Chief Audit Executive has direct and unlimited access to the Audit Committee.

EFFECTIVENESS OF INTERNAL CONTROL

The following were areas of concern that was brought to the attention of the SAPS:

PERFORMANCE INFORMATION MANAGEMENT

The Department has developed and implemented controls that are adequate, but not fully effective in mitigating risks relating to performance information. This resulted on audit findings made by both Internal Audit and the AGSA, which could have been prevented if the controls were implemented in an effective manner.

To address this matter, consequence management need to be taken to the next level, in order to ensure accountability.

Management furthermore embarked on an extensive exercise to instil a culture of ownership at all levels and the Audit Committee will follow the progress through regular interaction with the division responsible for the oversight and monitoring of performance information.

RISK MANAGEMENT

More work has been done, such as the development of the Enterprise Risk Management Strategy, approved risk management policy and annual Enterprise Risk Management implementation plan, to get risk management processes within the SAPS to be at a level that will set risk management at the right standing within the organisation.

The Department has, since March 2020, established an independent Enterprise Risk Management Committee, consisting of independent members and appointed a Chief Risk Officer within the Department.

However, there are still a number of critical issues that requires the attention and concerted effort from management, particularly the Accounting Officer, such as capacity building (i.e. in terms of the human resource and infrastructure) within the Enterprise Risk Management environment, at National and Provincial level, as well as the attendance of risk management committee meetings by senior management, to ensure compliance with the requirements of King IV and other best practices.



COMBINED ASSURANCE

During the course of financial years 2016/2017 and 2017/2018, the process of combined assurance was put on hold. This was due to the changes within leadership where the responsible persons involved within this process were rotated to other areas where they were needed. Except for Internal Audit and the Inspectorate, other management assurance providers' efforts were not engaged. In the meeting with the Accounting Officer, on 1 August 2018, a resolution was concluded to resuscitate the combined assurance process and to this end the required resources would be advanced and the Compliance Policy fully implemented. As at 30 September 2020, the combined assurance process had not yet fully taken off. Notwithstanding the above challenges; the coordination of work between internal and external audit (AGSA) is in place and has continued very well. The Audit Committee is also monitoring the process.

PROCUREMENT/SUPPLY CHAIN MANAGEMENT

The Department's system of internal controls, in respect of its procurement processes, though adequately designed, remain a matter of concern in that it does not detect, nor prevent instances of non-compliance with supply chain management prescripts. This resulted in significant irregular and fruitless expenditure being identified by Internal Audit, which was also in addition to that already disclosed by management.

CONSEQUENCE MANAGEMENT

Consequence management is not fully embedded in the Department, which led to a number of high-ranking officers being investigated for charges of fraud and corruption. The Audit Committee has recommended to the Department to develop a formal "Consequence Management Strategy Policy "document that would clearly set out the approach towards consequence management.

CONTRACT MANAGEMENT

Findings raised by the auditors indicate that ineffective contract management poses a significant risk to the Department.

INFORMATION AND COMMUNICATION TECHNOLOGY

The role of ICT within the Department, as a strategic partner and enabler, is not fully appreciated as the investment in ICT is not always coherently planned, which results in some systems not being fully utilised and also not assist in achieving the Department's strategic objectives.

ASSET MANAGEMENT - NETWORK ASSETS

During the year under review, the Department embarked on an extensive exercise to improve the controls relating to assets, in order to clear the audit qualification of previous years. This, among others, included obtaining further clarity from the National Treasury regarding compliance to the MCS and AMD, as well as a fair value assessment and disclosure of all Capital Network Infrastructure. Following the audit by the Auditor-General, certain inconsistencies remain, which led to an audit qualification. Given the view of the Department relating to the materiality of the findings, it is the considered view of the Committee that the Department could, within the next financial year, bring the matter fully under control. The Audit Committee will continue to monitor the matter going forward.

LEADERSHIP STABILITY

The Department experienced a continued change in top management over the past several years. This was especially the case with the position of the National Commissioner, who is also the Accounting Officer. This situation also led to the frequent restructuring of other top management positions. Management is a key component of internal control and governance. As identified during accountability processes/sessions and follow-up audits, ineffective monitoring of the agreed implementation of action plans by management to address internal control deficiencies, led to repeat audit findings.

IN-YEAR MANAGEMENT AND MONTHLY/QUARTERLY REPORTS

The Department has reported quarterly to National Treasury, as required by the PFMA. In addition, the Department has presented quarterly reports for review and or consideration to the Audit Committee.

EVALUATION OF FINANCIAL STATEMENTS

We have reviewed the annual financial statements prepared by the Department and recommended the statements for audit.

REPORT OF THE AUDITOR-GENERAL

We have reviewed the Department's implementation plan for audit issues raised in the previous year and although we are satisfied that most of the findings were included in the action plans, the level of success in preventing repeat findings was not achieved. This was mainly attributed to the fact that the Department did not perform a proper root cause analyses of the underlying cause that led to the internal and external audit finding. Timely follow-up to monitor adherence to the plan remain absent, in certain instances.

The Audit Committee furthermore appreciate the healthy and robust interaction between the Auditor and Management.

The Audit Committee concurs and accepts the conclusions of the Auditor-General on the annual financial statements and is of the opinion that the audited Annual Financial Statements be accepted and read together with the report of the Auditor-General.

APPRECIATION

The Audit Committee herby expresses its sincere appreciation for the support and cooperation it received from the Department and the AGSA during its term of office and wishes the new incoming Audit Committee all the best with its endeavours.

JE (Wally) van Heerden Chairperson of the Audit Committee South African Police Service 15 November 2020



12. BROAD-BASED BLACK ECONOMIC COMPLIANCE PERFORMANCE INFORMATION

The SAPS is complying to Broad-Based Black Economic Empowerment (BBBEE) requirements, by utilising the Preferential Procurement Policy Framework Act (PPPFA) Regulations of 2017, in all procurement actions conducted.

BBBEE status levels of suppliers are utilised in the awarding of all procurement transactions above the R30 000.00 threshold, as prescribed in the PPPFA Regulations.

The SAPS is also applying PPPFA Regulation 9, whereby subcontracting (if feasible) are enforced, whereby 30% of the contract value must be subcontracted to advance designated groups, as prescribed by the Regulations.



PART D HUMAN RESOURCE MANAGEMENT



1. INTRODUCTION

The information contained in this part of the Annual Report has been prescribed by the Minister of Public Service and Administration for all departments in the public service.

2. OVERVIEW OF HUMAN RESOURCES

THE STATUS OF HUMAN RESOURCES IN THE DEPARTMENT

The Department managed to maintain a staff compliment of 97,87% or 187 358, in relation to the planned target of 191 431. The enlistment of entry-level personnel allocated, during 2019/2020, were placed on hold, due to the COVID-19 pandemic.

During 2019/2020, the average employee turnover rate was 2,6%. This represents a marginal decrease of 0,4%, compared to 2018/2019. The loss of critical skills is monitored on a monthly basis by all the respective environments, to direct proactive interventions. The filling of critical vacancies within the prescribed timeframe, from the date of advertisement, remains a priority.

Resignations contributed significantly towards the number of exits recorded, in 2019/2020, followed by retirements. Resignations however, decreased slightly from 2 180, in 2018/2019, to 2 137, in 2019/2020. Retirements also decreased from 1 781, in 2018/2019, to 1 291, in 2019/2020. The most prominent reasons for employees resigning from the Service, is due to more lucrative work prospects, including better compensation opportunities.

Sick and incapacity leave days taken by employees, during January to December 2019 increased, with 362 830 days (23,77%), from 1 526 449 days, during January to December 2018, to 1 889 279 days, during January to December 2019.

HUMAN RESOURCE PRIORITIES FOR THE YEAR UNDER REVIEW

The following priorities were encapsulated within the Department's APP, for the 2019/2020 financial year:

- » Establish an adequate human resource capability, with emphasis on POP, FCS, Organised Crime and Crime Intelligence.
- » Increase the percentage of disabled employees employed within the Department.
- » Ensure the filling of funded vacant positions within the prescribed timeframe, from the date of advertisement.

- » Improve the finalisation rate of service terminations submitted to Government Pensions Administration Agency.
- » Maintain the finalisation rate of disciplinary cases.
- » Transform and professionalise the service, by prioritising training within Visible Policing and Detective Service (crime prevention, crimes committed against women and children and crime investigations) and specialised capabilities (POP, forensic science, crime intelligence and cybercrime).
- » Improve operational readiness, by ensuring the competency of operational personnel in the Modules: Legal Principles and the Use of Firearms: Handgun.
- » Increase the number of interns appointed within the Department.

KEY STRATEGIES TO ATTRACT AND RECRUIT A SKILLED AND CAPABLE WORKFORCE

Vacant funded positions were advertised and filled, in accordance with the Department's policies. Critical funded vacancies, especially within the scarce skill environments, received priority.

The Department has a comprehensive Recruitment Strategy, refined to attract talented personnel, in line with the Department's core objectives. This Strategy, which ultimately presents SAPS as the employer of choice, effectively encourages open competition, resulting in the selection of skilled candidates that promotes a capable workforce.

The Department also has an approved Retention Policy, which aims to establish a consistent and fair retention methodology across the SAPS, to ensure that employees of a high calibre, or those who possess scarce skills, are retained. It, furthermore, aims to assist commanders, supervisors, line managers and human resource managers in retaining staff, focusing on those employees who have scarce, critical or valued skills.

The Department provided bursaries and training opportunities to personnel, to further their qualifications and improve their skills/knowledge. The SAPS Bursary Policy is to be reviewed, to ensure that bursary allocations will be done, in accordance with the identified gaps in critical, scarce skilled occupations.

The Department is currently implementing the Graduates Recruitment Scheme, targeting unemployed graduates encouraging them to take part in the Workplace Integrated Learning Programme (internship programme). When there are opportunities for permanent employment within the Organisation, recruited interns are given first priority, but are still subjected to the selection and recruitment process.

EMPLOYEE PERFORMANCE MANAGEMENT

The Department has approved Performance Management and Development Systems for all employees. In addition to the information recorded in the Department's Human Resource Tables

towards SMS employees who concluded their performance agreements within the required target date, a total of 99,3% employees, on salary levels 1 to 12, concluded their performance plans, by the target date of 30 June 2019, which information was also registered on the Personnel and Salary Sub System (PERSAP).

EMPLOYEE WELLNESS PROGRAMMES

The SAPS Employee Health and Wellness is fully operational, offering different awareness and educational programmes guided by members, management or organisational needs. Prioritised programmes for this financial year were amongst others: Mental Health Programme, Sexual Harassment Programme, Sexual Abuse Programme, Ethics and Corruption, Occupational Health and Safety Programme, Disability Management, Basic Financial Management, Dignity Diversity Policing Programme and Colleague Sensitivity. These programmes are prioritised, following an analysis of the top five challenges that members seek help for, namely; relationships, finances, mental health, ethics and corruption and occupational and communicable diseases. Human Immunodeficiency Virus (HIV) and Tuberculosis (TB) screening sessions are conducted, in partnership with the Police Medical Aid (POLMED) and Government Employees Medical Scheme (GEMS) and the Health Risk Manager.

TRAINING AND DEVELOPMENT

The Department has increased the number of interns recruited to 1 158. A total number of 92 481 personnel received training and development opportunities, during 2019/2020, of which 91 765 employees were found competent.

ACHIEVEMENTS AND CHALLENGES FACED BY THE DEPARTMENT

Progress was made, during 2019/2020, towards achieving the set target of 2% for employees with disabilities, in relation to the total workforce. There was a 6,77% increase in the number of registered SAPS employees with a disability, from 2 880, in 2018/2019 to 3 075, in 2019/2020. The SAPS established partnerships with external institutions that provide a talent pool of people with disabilities available for employment in relevant SAPS funded vacant posts.

The disability representivity, as at 31 March 2020 is 1,64%. The SAPS has implemented the following measures towards achieving the 2% minimum target:

- » 5% of vacant posts during recruitment and appointments are ring-fenced for persons with disabilities at support environments.
- » The establishment of partnerships with organisations for persons with disabilities, to support the SAPS in the implementation of disability management programmes required by legislation.

» The establishment of a Disability Task Team Forum, both nationally and provincially, as a platform where employment needs of employees with disabilities are discussed, in order to eliminate employment barriers preventing the inclusion and participation of persons with disabilities.

The SAPS establishment was 187 358, at the end of March 2020 and did not achieve its target to maintain a minimum workforce of 98%. This was due to 786 employees, who went on early retirement without penalties, as part of the offer from Government, to reduce the public service wage bill.

The SAPS allocation for entry level appointments, in 2019/2020 was 7 300. A total of 7 000 posts were allocated for SAPS Act police trainees and 300 posts were allocated for PSA employees. The appointment processes were put on hold, due to the COVID 19 pandemic.

FUTURE HUMAN RESOURCES PLANS/GOALS

- » Comply with the DPSA directives with regard to human resource planning, monitoring and reporting by developing a Medium-Term Human Resource Plan (2020/2021-2024/2025) and a Human Resource Implementation Report (2019/2020).
- » Provide an accurate gap analysis through the correct alignment between human resource supply and demand, in accordance with the approved organisational structure and fixed establishment.
- » Monitoring and evaluate the effectiveness and efficiency of Provincial Human Resource Committees.
- » Establish Divisional Human Resource Committees.
- » Monitoring and evaluate the optimal utilisation of personnel in the SAPS.

3. HUMAN RESOURCE OVERSIGHT STATISTICS

3.1. EXPENDITURE

The following tables summarise the final, audited personnel-related expenditure, by programme (table 3.1.1) and by salary band (table 3.1.2). In particular, it provides an indication of the amount spent on personnel costs, in terms of each of the programmes or salary bands within the Department.

Table 3.1.1 - Personnel costs by programme, for the period, 1 April 2019 to 31 March 2020

Programme	Total expenditure (R'000)	Compensation of employees (R'000)	Training expenditure (R'000)	Compensation of employees as percentage of total expenditure	Average compensation of employees cost, per employee (R'000)	Number of employees
Administration	19,922,542	13,590,850	2,529,367	68,2	380	35 781
Visible Policing	49,748,382	39,719,920		79,8	407	97 598
Detective Services	18,867,419	16,207,184		85,9	417	38 821
Crime Intelligence	4,155,774	3,817,530		91,9	444	8 590
Protection and Security Services	3,379,100	3,022,186		89,4	460	6 568
Total	96,073,217	76,357,670	2,529,367	79,5	408	187 358

Table 3.1.2 - Personnel costs by salary band, for the period, 1 April 2019 to 31 March 2020

Salary band	Compensation of employees cost (R'000)	Percentage of total compensation of employees	Average compensation of employees, per employee (R'000)	Number of employees
Lower skilled (Levels 1-2)	1,318,770	1,7	250	5 274
Skilled (Levels 3-5)	25,710,038	33,7	297	86 653
Highly skilled production (Levels 6-8)	41,096,415	53,8	479	85 829
Highly skilled supervision (Levels 9-12)	7,019,186	9,2	803	8 737
Senior management and Executive Authority (Levels 13-16)	1,213,261	1,6	1,403	865
Total	76,357,670	100	408	187 358

overtime, home owners allowance and medical assistance. In each case, the table provides an indication of the percentage of the The following tables provide a summary, per programme (table 3.1.3) and salary band (3.1.4), of expenditure incurred, as a result of salaries, personnel budget that was used for these items.

Table 3.1.3 - Salaries, overtime, home owners allowance and medical assistance by programme, for the period, 1 April 2019 to 31 March 2020

Programme	Salaries (R'000)	Salaries as percentage of compensation of employees	Overtime (R'000)	Overtime as percentage of compensation of employees	Home owners allowance (R'000)	Home owners allowance as percentage of compensation of employees	Medical assistance (R'000)	Medical assistance as percentage of compensation of employees	Total compensation of employees, per (R'000)
Administration	9,332,549	68,7	43,080	6,0	560,275	4,1	1,209,659	8'6	13,590,850
Visible Policing	24,864,765	62,6	540,506	1,4	1,462,934	3,7	5,161,876	13,0	39,719,920
Detective Services	10,816,126	66,7	94,147	0,6	579,713	3,6	1,717,579	10,6	16,207,184
Crime Intelligence	2,588,610	67,8	18,493	0'2	136,245	3,6	351,642	6,2	3,817,530
Protection and Security Services	1,813,496	60,0	357,310	11,8	98,821	3,3	217,650	7,2	3,022,186
Total	49,415,546	64,7	1,053,536	1,4	2,837,988	3,7	8,658,406	11,3	76,357,670

Table 3.1.4 - Salaries, overtime, home owners allowance and medical assistance by salary band, for the period, 1 April 2019 to 31 March 2020

Salary band	Salaries (R'000)	Salaries as percentage of compensation of employees	Overtime (R'000)	Overtime as percentage of compensation of employees	Home owners allowance (R'000)	Home owners allowance as percentage of compensation of employees	Medical assistance (R'000)	Medical assistance as percentage of compensation of employees	Total compensation of employees, per salary band (R'000)
Lower skilled (Levels 1-2)	788,507	59,8	2,215	0,2	85,666	6,5	330,130	25,0	1,318,770
Skilled (Levels 3-5)	16,113,654	62,7	222,449	0'0	1,291,271	5,0	4,313,351	16,8	25,710,038
Highly skilled production (Levels 6-8)	26,862,906	65,4	769,354	1,9	1,362,567	3,3	3,627,725	8,8	41,096,415
Highly skilled supervision (Levels 9-12)	4,786,713	68,2	59,518	0,8	96,302	1,4	352,254	5,0	7,019,186
Senior management and Executive Authority (Levels 13-16)	863,766	71,2	0	0,0	2,182	0,2	34,946	2,9	1,213,261
Total	49,415,546	64,7	1,053,536	1,4	2,837,988	3,7	8,658,406	11,3	76,357,670

3.2. EMPLOYMENT

The following tables summarise the year-end establishment, the number of employees, the vacancy rate and whether there are any employees who are additional to the establishment. This information is presented, in terms of three key variables - programme (table 3.2.1), salary band (table 3.2.2) and critical occupations (table 3.2.3).

Table 3.2.1 - Employment and vacancies by programme, at the end of the period, 31 March 2020

Programme	Year-end establishment	Number of employees	Vacancy rate (%)	Number of employees additional to the establishment
Administration	36 678	35 781	2,4	0
Visible Policing	99 604	97 598	2,0	0
Detective Services	39 763	38 821	2,4	0
Crime Intelligence	8 659	8 590	0,8	0
Protection and Security Services	6 727	6 568	2,4	0
Total	191 431	187 358	2,1	0

Table 3.2.2 - Employment and vacancies by salary band, at the end of the period, 31 March 2020

Salary band	Year-end establishment	Number of employees	Vacancy rate (%)	Number of employees additional to the establishment
Lower skilled (Levels 1-2)	5 382	5 274	2,0	0
Skilled (Levels 3-5)	88 584	86 653	2,2	0
Highly skilled production (Levels 6-8)	87 600	85 829	2,0	0
Highly skilled supervision (Levels 9-12)	8 923	8 737	2,1	0
Senior management (Levels 13-16)	940	863	8,2	0
Minister and Deputy Minister	2	2	0,0	0
Total	191 431	187 358	2,1	0

*Note: As at 31 March 2020, a total of 250 positions have been advertised and are in the process of being considered and/ or reviewed.

Table 3.2.3 - Employment and vacancies by critical occupations, at the end of
the period, 31 March 2020

Critical occupations	Year-end establishment	Number of employees	Vacancy rate (%)	Number of employees additional to the establishment
Aircraft pilots and related associate professionals	51	51	0,0	0
Architects, town and traffic planners	4	4	0,0	0
Chemists	1 845	1 845	0,0	0
Engineers and related professionals	278	78	71,9	0
General legal administration and related professionals	260	260	0,0	0
Natural sciences related	2	0	100	0
Police	134 309	134 272	0,0	0
Psychologists and vocational counsellors	112	112	0,0	0
Total	136 861	136 622	0,2	0

*Note: The Head of the Department/Chief Executive Officer and senior managers are, by their very nature, critical occupations, but have not been separately listed. Therefore, critical occupations have been addressed in occupational classes of aircraft pilots and related associate professionals, architects, town and traffic planners, chemists (physical science, chemical science, pharmacists and health science related), engineers and related professionals (electronic and engineering science), general legal administration and related professionals (attorneys), natural sciences related, police (functional personnel) and psychologists and vocational counsellors. The critical occupations (occupational classes) do not reflect all the positions filled in the SAPS, but only those that are considered as a priority for the optimal functioning of the SAPS's core functions. As at 31 March 2020, a total of 219 positions on levels 1 to 12, have been advertised and are in the process of being considered and/or reviewed.

3.3. FILLING OF SENIOR MANAGEMENT SERVICE POSTS

The tables in this section provide information on employment and vacancies, as it relates to members of the SMS, by SMS band. It also provides information on the advertising and filling of SMS posts, reasons for not complying with prescribed time frames and disciplinary steps taken.

SMS band	Year-end establishment	Total number of SMS employees, per band	Percentage of SMS positions filled, per band	Total number of SMS positions vacant, per band	Percentage of SMS positions vacant, per band
Band A (Level 13)	698	659	94	41	5,9
Band B (Level 14)	207	175	85	32	15,5
Band C (Level 15)	34	28	82	6	17,6
Band D (Level 16)	1	1	100	0	0,0
Total	940	863	92	79	8,4

*Note: Compared to Table 3.2.2

SMS band	Mid-year establishment	Total number of SMS employees, per band	Percentage of SMS positions filled, per band	Total number of SMS positions vacant, per band	Percentage of SMS positions vacant, per band
Band A (Level 13)	698	674	96	26	3,7
Band B (Level 14)	207	182	88	25	12,1
Band C (Level 15)	34	30	88	4	11,8
Band D (Level 16)	1	1	100	0	0,0
Total	940	887	94	55	5,8

Table 3.3.3 - Advertising and filling of SMS posts, for the period, 1 April 2019 to 31 March 2020

SMS band	Advertising	Filling of	positions
	Number of vacancies, per band advertised, within six months of becoming vacant	Number of vacancies, per band filled, within six months of becoming vacant	Number of vacancies not filled within six months, but filled within 12 months
Band A (Level 13)	33	8	0
Band B (Level 14)	6	0	1
Band C (Level 15)	2	0	0
Band D (Level 16)	0	0	0
Total	41	8	1

Table 3.3.4 - Reasons for not having complied with the filling of funded, vacant SMS posts - advertised within six months and filled within 12 months, after becoming vacant, for the period, 1 April 2019 to 31 March 2020

Reasons for vacancies not advertised within six months

In compliance

Reasons for vacancies not filled within 12 months

In compliance

Table 3.3.5 - Disciplinary steps taken for not complying with the prescribed time frames for filling SMS posts, within 12 months, for the period, 1 April 2019 to 31 March 2020

	Reasons for vacancies not advertised within six months	
Not applicable		

*Note: Positions are filled over a multi-year period, according to predetermined targets of the total establishment, taking into account personnel losses. Vacant positions at a certain level or in terms of a specific business unit are therefore, planned and regarded as funded only upon the date of advertisement.



provincial levels, whereas the Theoretical Human Resource Requirement is utilised, to determine police station capacity. The following table The Public Service Regulations, 2016, as amended, introduced job evaluation as a way of ensuring that work of equal value is remunerated equally. With regard to the SAPS, the Evaluate Job Evaluation System is utilised, to determine the salary levels for positions on national and (table 3.4.1) summarises the number of jobs that were evaluated, during the year under review, by utilising the two systems. The table also provides statistics on the number of posts that were upgraded or downgraded.

Salary band	Number of employees	Number of jobs evaluated	Percentage of jobs evaluated by salary band	Number of positions upgraded	Percentage of upgraded positions evaluated	Number of positions downgraded	Percentage of downgraded positions evaluated
Lower skilled (Levels 1-2)	5 274	4	0,1	80	1,5	0	0'0
Skilled (Levels 3-5)	86 653	8	0'0	280	0,3	0	0'0
Highly skilled production (Levels 6-8)	85 829	5	0'0	1 722	2,0	0	0'0
Highly skilled supervision (Levels 9-12)	8 737	125	1,4	0	0,0	0	0'0
Senior management and Executive Authority (Levels 13-16)	865	156	18,0	1	0,1	0	0,0
Total	187 358	298	0,2	2 083	1,1	0	0′0

Table 3.4.1 - Job evaluation by salary band, for the period, 1 April 2019 to 31 March 2020

Table 3.4.2 - Profile of employees whose positions were upgraded, due to their posts being upgraded, for the period, 1 April 2019 to 31 March 2020

None

Table 3.4.3 - Employees on salary levels higher than those determined by job evaluation, for the period, 1 April 2019 to 31 March 2020

None

Table 3.4.4 - Profile of employees who have salary levels higher than those determined by job evaluation, for the period, 1 April 2019 to 31 March 2020

None

3.5. EMPLOYMENT CHANGES

This section provides information on changes in employment over the financial year. Turnover rates provide an indication of trends in the employment profile of the Department. The following tables provide a summary of turnover rates, by salary band (table 3.5.1) and by critical occupations (table 3.5.2).

Table 3.5.1 - Annual turnover rate by salary band, for the period, 1 April 2019 to 31 March 2020

Salary band	*Employment at beginning of the period (April 2019)	Recruitments	Terminations	Turnover rate (%)
Lower skilled (Levels 1-2)	5 377	23	126	2,3
Skilled (Levels 3-5)	87 730	195	1 272	1,4
Highly skilled production (Levels 6-8)	88 670	288	3 1 2 9	3,5
Highly skilled supervision (Levels 9-12)	9 213	6	482	5,2
Senior management (Levels 13-16)	920	12	67	7,3
Total	191 910	524	5 076	2,6

*Note: Employment at the end of the previous period, as reported in the Department's Annual Report for 2018/2019, will differ from employment at the beginning of this period, due to service terminations and appointments recorded, in 2019/2020, with a salary effective date, prior to 31 March 2019.

Table 3.5.2 - Annual turnover rate by critical occupation, for the period, 1 April 2019 to 31 March 2020

Critical occupations	*Employment at beginning of the period (April 2019)	Recruitments	Terminations	Turnover rate (%)
Aircraft pilots and related associate professionals	55	5	9	16,4
Architects, town and traffic planners	4	0	0	0,0
Chemists	1 752	130	37	2,1
Engineers and related professionals	86	0	8	9,3
General legal administration and related professionals	272	2	14	5,1
Natural sciences related	0	0	0	0,0
Police	137 529	244	3 501	2,5
Psychologists and vocational counsellors	115	0	3	2,6
Total	139 813	381	3 572	2,6

*Note: Employment at the end of the previous period, as reported in the Department's Annual Report, for 2018/2019, will differ from employment at the beginning of this period, due to service terminations and appointments recorded, in 2019/2020, with a salary effective date, prior to 31 March 2019.

The following table (table 3.5.3) indicates the major reasons why employees left the Department.

Table 3.5.3 - Reasons why employees left the Department, for the period, 1 April 2019 to 31 March 2020

Termination type	Number	Percentage of total resignations	Percentage of total employment	Total	Total employment
Death	847	16,7	0,5	5 076	187 358
Resignation	2 137	42,1	1,1	5 076	187 358
Expiry of contract	20	0,4	0,0	5 076	187 358
Discharged due to ill health	322	6,3	0,2	5 076	187 358
Dismissal-misconduct	456	9,0	0,2	5 076	187 358
Retirement	1 291	25,4	0,7	5 076	187 358
Other	3	0,1	0,0	5 076	187 358
Total	5 076	100	2,7	5 076	187 358

Table 3.5.4 - Section 35 terminations, for the period, 1 April 2019 to 31 March 2020

Rank	Number of Section 35 terminations awarded
Major General	1
Lieutenant General	1
Total	2

*Note: The amount paid by SAPS to the employees amounted to R6,672,043.82. The payment was in respect of leave gratuity, pro-rata service bonus, severance package and notice period.



Table 3.5.5 - Promotions by critical occupation, for the period, 1 April 2019 to 31 March 2020

Critical occupations	Employment at the end of the period	Promotions to another salary level	Salary level promotions, as a percentage of employment
Aircraft pilots and related associate professionals	51	0	0,0
Architects, town and traffic planners	4	0	0,0
Chemists	1 845	2	0,1
Engineers and related professionals	78	4	5,1
General legal administration and related professionals	260	13	5,0
Natural sciences related	0	0	0,0
Police	134 272	18 895	14,1
Psychologists and vocational counsellors	112	2	1,8
Total	136 622	18 916	13,8

Table 3.5.6 - Promotions by salary band, for the period, 1 April 2019 to 31 March 2020

Salary band	Employment at the end of the period	Promotions to another salary level	Salary level promotions, as a percentage of employment
Lower skilled (Levels 1-2)	5 274	55	1,0
Skilled (Levels 3-5)	86 653	15	0,0
Highly skilled production (Levels 6-8)	85 829	19 291	22,5
Highly skilled supervision (Levels 9-12)	8 737	799	9,1
Senior management and Executive Authority (Levels 13-16)	865	9	1,0
Total	187 358	20 169	10,8

Table 3.5.7 - Regulation 45 appointments, for the period, 1 April 2019 to 31 March 2020

Rank	Number of promotions, in terms of Regulation 45
Major General	2
Lieutenant Colonel	1
Captain	2
Warrant Officer	1
Total	6

Major General: 2

Designation	Rank from	Number of appointments
Division Operational Response Services Operational Coordination	Brigadier	1
Mthatha Cluster Commander, Eastern Cape Province	Brigadier	1
Total		2

Lieutenant Colonel: 1

Designation	Rank from	Number of appointments
Shift Commander: 10111 Midrand, Gauteng Province	Captain	1
Total		1

Captain: 2

Designation	Rank from	Number of appointments
Shift Commander: SAPS Westville, KwaZulu-Natal Province	Warrant Officer	1
Crime Information Management Analysis Centre: SAPS Westville, KwaZulu-Natal Province	Warrant Officer	1
Total		2

Warrant Officer: 1

Designation	Rank from	Number of appointments
Crime Prevention, Gauteng Province	Sergeant	1
Total		1

*Note: During 2019/2020, six employees were appointed/promoted, in accordance with Regulation 45 of the South African Police Service Employment Regulations, 2008.





3.6. EMPLOYMENT EQUITY

The tables in this section are based on the formats prescribed by the Employment Equity Act, 1998 (Act No 55 of 1998).

Table 3.6.1 - Total number of employees (including employees with disabilities) in each of the following occupational categories, as at 31 March 2020

	African	Coloured	Indian	White	African	Coloured	Indian	White	
Legislators, senior officials and managers	349	47	47	93	238	28	14	49	865
Professionals	3 450	445	253	1 225	3 471	515	274	1 401	11 034
Clerks	6 567	778	244	386	15 584	2 682	653	3 070	29 964
Service and sales workers	76 482	11 232	2 626	8 223	32 185	3 838	473	2 289	137 348
Craft and related trades workers	692	136	45	207	66	0	0	4	1 150
Plant and machine operators and assemblers	165	ۍ ۲	e	-	ω	0	0	0	182
Elementary occupations	2 938	432	19	28	3 021	350	11	16	6815
Total	90 643	13 075	3 237	10 163	54 573	7 413	1 425	6 829	187 358

	Male	0			Female	ale		Totol
African	Coloured	Indian	White	African	Coloured	Indian	White	10101
869	230	79	732	530	132	49	454	3 075



Table 3.6.2 - Total number of employees (including employees with disabilities) in each of the following occupational bands, as at 31 March 2020

		Male	le			Female	ale		Totol
	African	Coloured	Indian	White	African	Coloured	Indian	White	
Top management	18	-	0	0	11	0	l	0	31
Senior management	331	46	47	63	227	28	13	49	834
Professionally qualified and experienced	3 535	533	347	1 225	1 925	290	152	730	8 737
Skilled technical and academically qualified	44 136	7 080	2 009	8 0 9 8	16 220	2 674	752	4 860	85 829
Semi-skilled and discretionary decision making	40 645	5 149	826	723	33 503	4 138	497	1 172	86 653
Unskilled and defined decision making	1 978	266	ω	24	2 687	283	10	18	5 274
Total	90 643	13 075	3 237	10 163	54 573	7 413	1 425	6 829	187 358

Table 3.6.3 – Recruitment, for the period, 1 April 2019 to 31 March 2020

		We	Male			Fem	Female		Totol
	African	Coloured	Indian	White	African	Coloured	Indian	White	
Top management	2	0	0	0	0	0	0	0	2
Senior management	5	0	0	0	5	0	0	0	10
Professionally qualified and experienced	Э	0	-	0	-	-	0	0	9
Skilled technical and academically qualified	114	25	13	29	86	4	2	15	288
Semi-skilled and discretionary decision making	98	14	10	4	60	8	2	-	195
Unskilled and defined decision making	15	0	0	0	7	0	l	0	23
Total	237	39	24	33	159	11	5	16	524

Table 3.6.4 - Progression to another salary notch, for the period, 1 April 2019 to 31 March 2020

		Male	lle			Female	nale		Total
	African	Coloured	Indian	White	African	Coloured	Indian	White	10101
Top management	Ø	0	0	0	3	0	0	0	=
Senior management	222	27	31	58	162	20	Ø	32	560
Professionally qualified and experienced	1 138	159	86	262	552	61	56	176	2 520
Skilled technical and academically qualified	19 272	2 255	549	1 187	9 492	1 137	324	1 562	35 778
Semi-skilled and discretionary decision making	17218	2 213	388	422	19 344	2 857	414	1 071	43 927
Unskilled and defined decision making	1 618	205	4	11	2 313	239	7	9	4 403
Total	39 476	4 859	1 058	1 940	31 866	4 344	809	2 847	87 199

Table 3.6.5 – Terminations, for the period, 1 April 2019 to 31 March 2020

		Male	IIe			Female	ale		
	African	Coloured	Indian	White	African	Coloured	Indian	White	
Top management	e	-	0	0	0	-	0	0	5
Senior management	24	6	3	6	11	2	0	4	62
Professionally qualified and experienced	217	27	13	96	81	12	9	30	482
Skilled technical and academically qualified	1 866	207	83	340	309	56	11	257	3 129
Semi-skilled and discretionary decision making	687	91	12	27	324	78	11	42	1 272
Unskilled and defined decision making	39	13	-	4	51	14	2	2	126
Total	2 836	348	112	476	776	163	30	335	5 076

SOUTH AFRICAN POLICE SERVICE | ANNUAL REPORT 2019/2020

332

		Wo	Male			Female	ale		Totol
	African	Coloured	Indian	White	African	Coloured	Indian	White	10101
Correctional counselling	38	7	0	0	9	7	0	2	55
Demotion	0	0	0	0	0	0	0	0	0
Dismissal	137	14	З	0	16	-	0	2	173
Final written warning	195	31	3	8	20	Ø	0	1	266
Fine	0	0	0	0	0	0	0	0	0
Suspended dismissal	0	0	0	0	0	0	0	0	0
Case withdrawn	162	40	2	14	18	4	2	-	243
Not guilty	426	69	5	23	63	Ø	3	9	603
Suspended without payment	140	26	2	4	6	4	-	1	187
Verbal warning	4	0	0	1	0	0	0	0	5
Written warning	103	21	1	5	17	-	0	2	150
Postponement of sanction	0	0	0	0	0	0	0	0	0
Total	1 205	208	16	55	149	28	9	15	1 682

Table 3.6.6 - Disciplinary steps, for the period, 1 April 2019 to 31 March 2020

Table 3.6.7 - Skills development, for the period, 1 April 2019 to 31 March 2020

		Male	le			Female	ale		T. 41
Occupational bana	African	Coloured	Indian	White	African	Coloured	Indian	White	lotal
Top management	4	0	0	0	0	0	0	0	4
Senior management	134	19	20	35	113	7	4	6	341
Professionally qualified and experienced	1 295	141	123	308	772	78	70	209	2 996
Skilled technical and academically qualified	18 147	2 357	662	2 770	7 476	888	188	1 199	33 687
Semi-skilled and discretionary decision making	22 788	2 523	438	386	15 557	1 355	118	180	43 345
Unskilled and defined decision making	5 482	1 167	288	215	4 003	508	15	26	11 704
Non-SAPS members	199	13	5	25	134	20	4	4	404
Total	48 049	6 220	1 536	3 739	28 055	2 856	399	1 627	92 481

3.7. PERFORMANCE

The SAPS Employment Regulations, 2018 requires all SMS employees to conclude performance agreements, by the end of July each year. Due to the National Elections, in 2019, the date for the conclusion of performance agreements was extended, to 31 August 2019. The information provided in the table below, reflects the total number of SMS employees on PERSAP that should have concluded performance agreements, by 31 August 2019.

Table 3.7.1 - Conclusion of performance agreements by SMS employees, as at 31 August 2019

SMS band	Total number of SMS employees, per band	Total number of concluded performance agreements	Concluded performance agreements, as a percentage of total number of SMS employees
Band A (Level 13)	592	575	97,1
Band B (Level 14)	136	124	91,2
Band C (Level 15)	20	16	80,0
Band D (Level 16)	-	-	-
Total	748	715	95,6

Table 3.7.2 - Reasons for not having concluded performance agreements for all SMS employees, as at 31 August 2019

A total of 881 SMS employees were reflected on PERSAP, as at 31 August 2019.

Of the 881 SMS employees reflected above, 33 SMS employees could not reasonably be expected to conclude performance agreements by this date. These exclusions were due to suspension, illness, being deployed, etc. Some SMS employees had also resigned or retired, but their records were still reflected on PERSAP. A further 99 SMS employees were being impacted by the restructuring process within the SAPS and therefore, could not sign performance agreements by this date. A total of 748 SMS employees should have concluded performance agreements, by 31 August 2019.

In addition to the above, the Minister of Public Service and Administration approved an extension on the due date, for the signing of performance agreements by Heads of Departments, to November 2019. Therefore, the National Commissioner of the SAPS was not required to conclude a performance agreement, by 31 August 2019.

A total of 33 SMS employees (17 on Band A, 12 on Band B and four on Band C), had not complied with the concluding of performance agreements, by 31 August 2019. After an initial investigation into the non-compliance, it was found that four SMS employees on Band A and four SMS employees on Band B had justifiable reasons for the non-compliance (e.g. due to restructuring and/or illness of supervisors, a delay occurred in concluding the agreements).

Table 3.7.3 - Disciplinary steps taken against SMS employees for not having concluded performance agreements, by 31 August 2019

Two SMS employees received corrective counselling. The taking of disciplinary action against the remaining 23 SMS employees was deemed to be inappropriate by relevant line managers.

3.8. PERFORMANCE REWARDS

To encourage good performance, the Department has granted the following performance rewards, during the year under review. The information is presented, in terms of race, gender, disability, salary bands and critical occupations.

Table 3.8.1 - Performance rewards by race, gender and disability, for the period, 1 April 2019 to 31 March 2020

None

Table 3.8.2 - Performance rewards by salary band for employees below senior management service, for the period, 1 April 2019 to 31 March 2020

None

Table 3.8.3 - Performance rewards by critical occupation, for the period, 1 April 2019 to 31 March 2020

None

Table 3.8.4 - Performance-related rewards (cash bonus), by salary band for senior management service, for the period, 1 April 2019 to 31 March 2020

None

3.9. FOREIGN WORKERS

The tables below summarises the employment of foreign workers in the Department, in terms of salary band and major occupation.

Table 3.9.1 - Foreign workers, by salary band, for the period, 1 April 2019 to 31 March 2020

	1 April 2019	2019	31 March 2020	ch 2020	Change	nge
Salary band	Number	Percentage of total	Number	Percentage of total	Number	Percentage Change
Lower skilled (Levels 1-2)	L	10,01	-	10,0	0	0'0
Skilled (Levels 3-5)	2	20,0	2	20,0	0	0'0
Highly skilled production (Levels 6-8)	6	60,0	6	60,0	0	0,0
Highly skilled supervision (Levels 9-12)	1	10,0	1	10,0	0	0,0
Total	10	100	10	100	0	0,0

Table 3.9.2 - Foreign workers, by major occupation, for the period, 1 April 2019 to 31 March 2020

	1 April	2019	31 March 2020	ch 2020	Cha	Change
Major occupation	Number	Percentage of total	Number	Percentage of total	Number	Percentage Change
Administrative office workers	2	20,0	2	20,0	0	0′0
Craft and related trade workers	-	10,0	-	10,0	0	0′0
Drivers, operators and ship's crew	0	0′0	0	0,0	0	0′0
Elementary occupations	-	10,01	-	10,01	0	0′0
National security and custodian personnel	4	40,0	4	40,0	0	0'0
Professionals and managers	2	20,0	2	20,0	0	0′0
Service workers	0	0,0	0	0′0	0	0′0
Technical associated professionals	0	0′0	0	0′0	0	0′0
Total	10	100	10	100	0	0,0





3.10. LEAVE UTILISATION

The Public Service Commission identified the need for careful monitoring of sick leave in the public service. The following tables provide an indication of the use of sick leave (table 3.10.1) and incapacity leave (table 3.10.2). In both cases, the estimated cost of the leave is also indicated.

~
5
2019
Ñ
5
Ϋ́
2
Ľ
Q
ecel
Ψ
lanuary 2019 to 31 December
S
2019 to 3
+
5
0
$\widetilde{\sim}$
\geq
5
4
ž
Januai
~
-
Ť
X
·E
Ð
Q
d١)
Ĕ
+
5
Ļ
aì
Š
б
\sim
(L)
<u>e</u>
sk le
Sick le
- Sick leave, for the period,
1
1
1
1
1
1
1
Table 3.10.1 - Sick le

Salary band	Total days	Percentage days with medical certification	Number of employees using sick leave	Percentage of total employees using sick leave	Average days, per employee	Estimated cost (R'000)	Total number of employees using sick leave	Total number of days with medical certification
Lower skilled (Levels 1-2)	51 500	94,3	4 639	2,9	11	28,867	1 60 857	48 559
Skilled (Levels 3-5)	763 432	93,8	77 420	48,1	10	748,006	1 60 857	716 403
Highly skilled production (Levels 6-8)	750 682	94,3	71 672	44,6	10	1,193,230	1 60 857	708 259
Highly skilled supervision (Levels 9-12)	66 288	94,4	6 526	4,1	10	185,974	1 60 857	62 604
Senior management (Levels 13-16)	5 835	96,3	909	0,4	10	25,968	1 60 857	5 617
Total	1 637 737	94,1	160 857	100	10	2,182,045	160 857	1 541 442

Table 3.10.2 - Incapacity leave (temporary and permanent), for the period, 1 January 2019 to 31 December 2019

Salary band	Total days	Percentage days with medical certification	Number of employees using incapacity leave	Percentage of total employees using incapacity leave	Average days, per employee	Estimated cost (R'000)	Total number of days with medical certification	Total number of employees using incapacity leave
Lower skilled (Levels 1-2)	6 040	66,7	121	3,2	50	3,480	6 021	3 826
Skilled (Levels 3-5)	58 126	100	1 118	29,2	52	56,293	58 126	3 826
Highly skilled production (Levels 6-8)	162 606	100	2 273	59,4	72	282,196	162 558	3 826
Highly skilled supervision (Levels 9-12)	22 607	100	285	7,4	79	64,292	22 599	3 826
Senior management (Levels 13-16)	2 164	100	29	0,8	75	9,665	2 164	3 826
Total	251 543	100	3 826	100	66	415,926	251 468	3 826

Table 3.10.3 - Temporary incapacity leave, for the period, 1 January 2019 to 31 December 2019

	Health Ris	sk Manager		
iype or incapacity leave considered	Acceptance of advice	Deviation from advice	disputes	How were disputes resolved
Short-term incapacity	2 886	186	354	354 Representations and internal grievance procedures.
Long-term incapacity	594	66	140	140 Representations and internal grievance procedures.

Table 3.10.4 - III-health retirement, for the period, 1 January 2019 to 31 December 2019

Incapacity leave	Health Risk	Manager	Number of	How were disputes resolved
approved	Acceptance of advice	Deviation from advice	disputes	
Number of cases referred	2 204	1 740	1 740	Representations and internal grievance procedures.

Types of illness Psychological cases - 797 Medical cases - 1 407

Table 3.10.5 - Expenditure incurred for temporary and ill-health retirement (Health Risk Manager), for the period, 1 January 2019 to 31 December 2019

Total expenditure incurred (R'000)	Average time frame for payments made to service provider
28,672	47

Table 3.10.6 - Annual leave, for the period, 1 January 2019 to 31 December 2019

Salary band	Total days taken	Average days, per employee	Number of employees who took leave
Lower skilled (Levels 1-2)	122 548	23	5 385
Skilled (Levels 3-5)	1 982 887	22	90 356
Highly skilled production (Levels 6-8)	2 316 352	26	88 158
Highly skilled supervision (Levels 9-12)	242 089	28	8 714
Senior management (Levels 13-16)	24 275	27	897
Total	4 688 151	24	193 510

Table 3.10.7 - Capped leave, for the period, 1 January 2019 to 31 December 2019

Salary band	Total days of capped leave taken	Average number of days taken, per employee	Number of employees who took capped leave	Total number of capped leave (June 2000) available at 31 December 2019
Lower skilled (Levels 1-2)	0	0	0	1 433
Skilled (Levels 3-5)	677	5	128	84 365
Highly skilled production (Levels 6-8)	14 961	7	2 162	2 248 345
Highly skilled supervision (Levels 9-12)	6 295	11	596	547 316
Senior management (Levels 13-16)	899	15	60	65 104
Total	22 832	8	2 946	2 946 563

3.11. COMMUNICABLE AND NON-COMMUNICABLE DISEASES AND HEALTH PROMOTION PROGRAMMES

Table 3.11.1 - Steps taken to reduce the risk of occupational exposure

Categories of employees identified as being at high risk of contracting HIV/AIDS and related diseases	Key steps taken to reduce the risk
Employees who come into contact with body fluids (Biology labs and animals)	Personal Protective Equipment (PPE), hand washing, vaccination, and screening for HIV, Health Risk Assessments (HRA), HIV/Acquired Immunodeficiency Syndrome (AIDS) and TB awareness programmes.
Employees working closely with the community (crime prevention and POP)	PPE, hand washing, vaccination, testing for TB, and screening for HIV, HRA, HIV/AIDS and TB awareness programmes.
Employees working closely with the community (Visible Policing and Community Service Centres)	PPE, hand washing, vaccination, testing for TB, and screening for HIV, HRA, HIV/AIDS and TB awareness programmes.
K9 Units	Vaccination programme: Rabies, Hepatitis A and B, Tetanus, hygiene, screening for HIV, HRA, HIV/AIDS and TB awareness programmes.
Mounted Units	Vaccination programme: Rabies, Hepatitis A and B, Tetanus, hygiene, screening for HIV, HRA, HIV/AIDS and TB awareness programmes.
Honey suckers	Vaccination programme: Hepatitis A and B booster, screening for HIV, HRA, HIV/AIDS and TB awareness programmes.
Divers	Vaccination programme: Typhus, Tetanus, Hepatitis A and B booster, screening for HIV, HRA, HIV/AIDS and TB awareness programmes.
Forensic laboratories	Vaccination programme: Typhus, Tetanus, Hepatitis A and B booster, screening for HIV, HRA, HIV/AIDS and TB awareness programmes.

Table 3.11.2 - Details of health promo	otion and HIV/AIDS programmes
--	-------------------------------

)

Question	Yes	No	Details, if yes
Has the Department designated a member of the SMS to implement the provisions contained in Part VI E of Chapter 1 of the Public Service Regulations, 2001? If so, provide his/her name and position.	X		Lieutenant General L Ntshiea Divisional Commissioner Human Resource Management, SAPS Private Bag X4 Pretoria, 0001 Tel no: 012 393 1504 Fax no: 012 393 2454
Does the Department have a dedicated unit or has it designated specific staff members to promote the health and well- being of the employees? If so, indicate the number of employees who are involved in this task and the annual budget that is available for this purpose.	Χ		The SAPS's EHW Component is made up of four Sections, namely; Social Work Services, Psychological Services, Spiritual Services and Quality of Work Life. These Sections employ a range of professionals, namely; social workers, psychologists, psychometrics, chaplains occupational health practitioners, occupational therapists and registered nurses. These professionals are mainly responsible for providing holistic interventions that are psychological, social, physical and spiritual in nature, to all SAPS employees, as well as their immediate family members. At present, just under 600 professionals are nationally employed at EHW and they render care and support services to SAPS employees. The services offered are proactive and reactive in nature. The Quality of Work Life Section comprises HIV/ AIDS and Disability Management, which are budgeted programmes. At present, an annual budget allocation of R4 million is allocated to HIV/AIDS management programmes and R3 million to the Disability Management Programme.
Has the Department introduced an Employee Assistance or Health Promotion Programme for the employees? If so, indicate the key elements/services of the programme.	Χ		The EHW Component delivers services, of which the key elements are wellness support programmes, such as stress and trauma management, suicide prevention, spiritually based programmes, life skills, money wise, colleagues' sensitivity, HIV/ AIDS awareness programmes, disability sensitisation programmes, substance dependency, relationship-marriage, children and colleagues, sexual harassment and domestic violence. The wellness support programmes are currently being expanded, to include health promotion programmes, through which employees are voluntarily tested for HIV, TB and other chronic conditions, such as high blood pressure, diabetes and cholesterol, as well as body mass index. The development of occupational health programmes, which caters for medical surveillance, biological monitoring and safety of buildings and employees.

341

Question	Yes	No	Details, if yes
Has the Department established (a) committee(s), as contemplated in Part VI E.5 (e) of Chapter 1 of the Public Service Regulations, 2001? If so, please provide the names of the members of the committee and the stakeholder(s) that they represent.	X		The Human Resource Management Division is the custodian of the National Wellness Strategic Forum, which is a monitoring vehicle of all aspects related to the health and wellness of SAPS employees, including their immediate family members. The forum consists of representatives from various Divisions within the SAPS, such as Human Resource Development, Legal Services, Supply Chain Management, as well as organised labour unions (Police and Prisons Civil Rights Union and South African Police Union). The Deputy National Commissioner: Corporate Services is the Chairperson of the wellness forum. There are also key external role players, such as the Department of Public Works, the DPSA, the Department of Health, POLMED and GEMS. The SAPS is in the process of appointing the Health Risk Manager to oversee occupational incidents. A similar structure has been implemented, in all provinces. Both the national and provincial wellness forums are convened quarterly and strategic reports are shared amongst all role players, regarding the health and wellness of employees.
Has the Department reviewed the employment policies and practices of the Department, to ensure that these do not unfairly discriminate against employees based on their HIV status? If so, list the employment policies/practices so reviewed.	X		The SAPS's EHW policies and practices have been aligned with the Government's plan, under the auspices of the DPSA. The DPSA's EHW Strategic Framework provides for the development of four policies, as well as related operational plans, namely; HIV/AIDS and TB management, Health and Productivity Management, Safety, Health, Environment, Quality and Risk Management and Wellness Management. These policies are measured by the Presidency, through the Department: Planning, Monitoring and Evaluation. This exercise is aimed at ensuring that EHW complies with the Management Performance Assessment Tool requirements pertaining to the above four policies.
Has the Department introduced measures to protect HIV-positive employees or those perceived to be HIV-positive from discrimination? If so, list the key elements of these measures.	X		The revised HIV/AIDS, Sexually Transmitted Infection and TB Policy was approved, in August 2017. Since HIV/AIDS is a non- notifiable disease, the SAPS structures follow applicable acts, such as the Employment Equity Act, the Basic Conditions of Employment Act and the Labour Relations Act, which prohibit discrimination against employees, based on their HIV/TB status.

Question	Yes	No	Details, if yes
Does the Department encourage its employees to undergo voluntary counselling and testing? If so, list the results that you have achieved.	X		An increased number of SAPS employees partake throughout the HCT Programme. Mobile Wellness on Wheels services is available in all the provinces. The EHW Component and other service providers, such as POLMED, GEMS and related healthcare providers forged partnerships in marketing the health week campaigns in the SAPS. Furthermore, the Health Risk Manager also ensures that rigorous HIV counselling and testing sessions are conducted continuously, covering at more testing sites. Employees are encouraged to optimally use the testing services, which have been made available for them, to know their general health status, manage it accordingly and to register on the relevant Disease Management Programmes of the medical aid schemes, when necessary. Furthermore, the SAPS provides care and support to all employees in need, through various wellness support groups. The Department is also embarking on a continuous drive of providing advocacy workshops to senior managers, through the Peer Education Programme, with the purpose of setting positive examples and pledging care and support to those infected and affected by various health problems, including HIV/AIDS and TB.
Has the Department developed measures/ indicators to monitor and evaluate the impact of its health promotion programme? If so, list these measures/indicators.	X		The Department has since been establishing a health profile, which determines the state of wellness of its employees. This is derived from all the data generated, through the health and wellness assessments, conducted in partnership with the EHW Component, POLMED, GEMS and the contracted Health Risk Manager. Various stakeholder committees are responsible for the collection and analysis of data, to establish trends and an organisational profile. Furthermore, there are also organisational indicators, e.g. suicide rates and health trends, regarding referrals and medical boards, which are monitored constantly.

3.12. LABOUR RELATIONS

Table 3.12.1 - Collective agreements, for the period, 1 April 2019 to 31 March 2020

Subject matter	Date
Agreement 1 of 2019: Translation of 10111 Call Centre Operators Posts Utilised with South African Police Service	16 May 2019
Agreement 2 of 2019: Levy Agreement	17 December 2019

The following table summarises the outcome of disciplinary hearings conducted within the Department, during the year under review.

Table 3.12.2 - Misconduct and disciplinary hearings concluded, for the period, 1 April 2019 to 31 March 2020

Outcome of disciplinary hearings	Number	Percentage of total
Correctional counselling	55	3,3
Demotion	0	0,0
Dismissal	173	10,3
Final written warning	266	15,8
Fine	0	0,0
Suspended action	0	0,0
Suspended dismissal	0	0,0
Case withdrawn	243	14,4
Not guilty	603	35,9
Suspended without payment	187	11,1
Verbal warning	5	0,3
Written warning	150	8,9
Total	1 682	100

Table 3.12.3 - Types of misconduct addressed at disciplinary hearings, for the period, 1 April 2019 to 31 March 2020

Regulation 5(3) of 2016	Nature	Number of employees found guilty	Percentage of total
Regulation 5(3)(a)	Failed to comply with or contravened an act, regulation or legal obligation.	195	17,1
Regulation 5(3)(b)	Performed any act or failed to perform any act with the intention to cause harm to or prejudice the interest of the Service.	48	4,2
Regulation 5(3)(c)	Wilfully or negligently mismanaged the finances of the State.	3	0,3
Regulation 5(3)(d)	Without permission possessed, used or appropriated property of the State or property under the control of the State.	34	3,0
Regulation 5(3)(e)	Intentionally or negligently damaged and or caused loss of State property.	54	4,7
Regulation 5(3)(f)	Endangered the lives of self or others by disregarding safety rules or regulations.	9	0,8
Regulation 5(3)(g)	Prejudiced the administration of a department.	38	3,3
Regulation 5(3)(h)	Misused his or her position in the Service to promote the interest of a political party.	2	0,2
Regulation 5(3)(i)	Accepted any compensation, in cash or otherwise, from a member of the public or another employee for performing his or her duties without written approval from the employer.	23	2,0
Regulation 5(3)(j)	Failed to carry out a lawful order or routine instruction.	65	5,7
Regulation 5(3)(k)	Absent from work without reason or permission.	118	10,4
Regulation 5(3)(I)	Failed without sufficient cause, to report for duty at the stipulated time at his or her station, place of work or any other place stipulated by a commander or his or her superior.	7	0,6
Regulation 5(3)(m)	Committed an act of sexual harassment.	2	0,2
Regulation 5(3)(n)	Unfairly discriminated against others on the basis of race, gender, disability, sexuality or other grounds prohibited by the Constitution.	1	0,1
Regulation 5(3)(o)	Without written approval of the employer, performed work for compensation in a private capacity.	8	0,7
Regulation 5(3)(p)	Without authorisation, slept on duty.	0	0,0
Regulation 5(3)(q)	Accepted or demanded, in respect of the discharge, or the failure to discharge a function, any commission, fee rewards or favour.	0	0,0
Regulation 5(3)(r)	Reported on duty, whilst under the influence of liquor.	34	3,0
Regulation 5(3)(s)	Pretended to be ill, infirmed, indisposed, injured or suffering from pain or obtained or attempted to obtain exemption from duty, by advancing a false or exaggerated excuse on the grounds of illness, infirmity, indisposition, injury or pain.	2	0,2
Regulation 5(3)(t)	Conducted himself or herself in an improper, disgraceful and unacceptable manner.	172	15,1
Regulation 5(3)(u)	Contravened any prescribed Code of Conduct of the Service.	98	8,6
Regulation 5(3)(v)	Incited other employees to unlawfully or conducted in conflict with accepted procedure.	7	0,6
Regulation 5(3)(w)	Intimidated or victimised other employees.	3	0,3
Regulation 5(3)(x)	Assaulted or threatened to assault any other employees.	12	1,1
Regulation 5(3)(y)	Prevented another employee from belonging to any trade union.	1	0,1
Regulation 5(3)(z)	Operated any money lending scheme for employees during working hours or from premises of the Service.	4	0,4

Regulation 5(3) of 2016	Nature	Number of employees found guilty	Percentage of total
Regulation 5(3)(aa)	Gave a false statement or evidence in the execution of his or her duties.	5	0,4
Regulation 5(3)(bb)	Falsified records or any other documentation.	5	0,4
Regulation 5(3)(cc)	Participated in any unlawful labour or industrial action.	0	0,0
Regulation 5(3)(dd)	Convicted of any common law statutory offence.	8	0,7
Regulation 5(3)(ee)	Without proper authority, released a prisoner.	25	2,2
Regulation 5(3)(ff)	Used unlawful force against a prisoner or other person in custody or otherwise ill-treats such a person.	3	0,3
Regulation 5(3)(gg)	Neglected his or her duty or performance.	28	2,5
Regulation 5(3)(hh)	Left his or her post without permission or reason.	7	0,6
Regulation 5(3)(ii)	Failed to submit his or her financial disclosure, as may be required by the relevant prescripts and/or failed to disclose the required financial interests or provided false information in such disclosure.	1	0,1
Regulation 5(3)(jj)	Failed to report an act of misconduct committed in his or her presence by his or her commander or fellow employee.	0	0,0
Regulation 5(4)	Nature	Number of employees found guilty	Percentage of total
Regulation 5(4)(a)	Aiding an escapee	7	0,6
Regulation 5(4)(b)	Arson	0	0,0
Regulation 5(4)(c)	Robbery	1	0,1
Regulation 5(4)(d)	Assault GBH	2	0,2
Regulation 5(4)(e)	Bribery	1	0,1
Regulation 5(4)(f)	Corruption	20	1,8
Regulation 5(4)(g)	Dealing in drugs	2	0,2
Regulation 5(4)(h)	Defeating the course of justice	7	0,6
Regulation 5(4)(i)	Extortion	2	0,2
Regulation 5(4)(j)	Forgery and uttering	2	0,2
Regulation 5(4)(k)	Fraud	7	0,6
Regulation 5(4)(I)	Hijacking	0	0,0
Regulation 5(4)(m)	Housebreaking and theft	0	0,0
Regulation 5(4)(n)	Kidnapping	1	0,1
Regulation 5(4)(o)	Malicious damage to property of a serious nature	1	0,1
Regulation 5(4)(p)	Murder	6	0,5
Regulation 5(4)(q)	Rape	3	0,3
Regulation 5(4)(r)	Terrorism	0	0,0
Regulation 5(4)(s)	Theft	10	0,9
Regulation 5(4)(t)	Treason	0	0,0
Regulation 5(4)(u)	Any attemp, conspiracy or incitement to commit any of the abovementioned offences	4	0,4
Regulation 5(4)(v)	Sexual harassment	1	0,1
Regulation 5(4)(w)	Unlawful possession of the employer's property	2	0,2
Regulation 5(4)(x)	Any act of misconduct which detrimentally affected the image of the Service or brought the Service into disrepute or which involved an element of dishonesty	34	3,0
Regulation 5(4)(y)	Any contravention of the Firearms Control Act, 2000	4	0,4
Total		1 139	100

Number of grievances addressed	Number	Percentage of total
Not resolved	146	13,8
Resolved	915	86,2
Total	1 061	100

Table 3.12.5 - Disputes lodged with Councils, for the period, 1 April 2019 to 31 March 2020

Number of disputes lodged	Number	Percentage of total
Safety and Security Sectoral Bargaining Council	731	93,0
PSCBC	28	3,6
Commission for Conciliation, Mediation and Arbitration	15	1,9
Private arbitrations	12	1,5
Total	786	100

Table 3.12.6 - Strike actions, for the period, 1 April 2019 to 31 March 2020

Strike actions	Total
Total number of person working days lost	44
Total cost (R'000) of working days lost	R0,00
Amount (R'000) recovered as a result of no work no pay	R0,00

*Note: 41 Of the members were either on leave or rest days. Three of the members were dismissed. Of those dismissed one member was on family responsibility leave.

Table 3.12.7 - Precautionary suspensions, for the period, 1 April 2019 to 31 March 2020

Precautionary suspensions	Totals/amount
Number of employees suspended	114
Number of employees whose suspension exceeded 60 days	35
Average number of days suspended	53 days
Cost (R'000) of suspensions	R5 772 296,41

*Note: Precautionary suspensions are Regulation 10 suspensions and exclude the following suspensions:

Section 43 - Imprisonments/detention

Regulation 15 (5) - Fail to appear at disciplinary hearing

In terms of Regulation 10 of the SAPS Discipline Regulations, 2016, suspensions are regarded to have exceeded the prescribed time frame only when they are beyond 90 calendar days. In terms of these provisions, suspensions are automatically terminated, on the 90th calendar day. This implies that after 90 calendar days, employees will automatically resume their duties. If an employee is not at work, on the 1st day succeeding the 90 calendar days, the absence is no more as a result of a suspension.

3.13. SKILLS DEVELOPMENT

This section highlights the efforts of the Department, with regard to skills development.

Table 3.13.1 - Employees attending training, for the period, 1 April 2019 to 31 March 2020

Occupational group	Gender	Course	Learnership	Learning programme	Qualification	Refreshers course	Skills programme	Workshop	Total
	Female	0	0	0	0	0	0	0	0
	Male	0	0	0	0	0	0	4	4
	Female	66	0	0	0	0	0	67	133
	Male	16	0	0	1	0	0	116	208
Professionally qualified and	Female	420	0	105	2	l	5	596	1 129
experienced	Male	636	0	175	4	8	9	1 038	1 867
Skilled technical and	Female	4 862	0	227	ω	29	410	4 215	9 751
academically qualified	Male	10 1 10	11	535	22	73	831	12 354	23 936
Semi-skilled and discretionary	Female	9 505	2	253	9	23	456	6 9 65	17 210
decision making	Male	13 262	7	456	20	38	839	11 513	26 135
Unskilled and defined decision	Female	1511	0	4	1 554	0	10	1 473	4 552
making	Male	1 582	0	0	3 417	0	13	2 140	7 152
	Female	130	0	0	0	0	0	32	162
	Male	175	0	0	0	0	0	67	242
Total		42 350	20	1 755	5 034	172	2 570	40 580	92 481



Table 3.13.2 - Employees found competent in training, for the period, 1 April 2019 to 31 March 2020

Occupational group	Gender	Course	Learnership	Learning programme	Qualification	Refreshers course	Skills programme	Workshop	Total
	Female	0	0	0	0	0	0	0	0
	Male	0	0	0	0	0	0	4	4
	Female	61	0	0	0	0	0	<i></i> 29	128
	Male	85	0	0	-	0	0	116	202
Professionally qualified and	Female	416	0	105	2	-	5	596	1 125
experienced	Male	627	0	174	4	8	9	1 038	1 857
Skilled technical and	Female	4 801	0	225	8	29	403	4 213	9 679
academically qualified	Male	9 985	11	529	21	63	819	12 327	23 755
Semi-skilled and discretionary	Female	9 416	2	250	6	22	443	6 941	17 080
decision making	Male	13 069	7	454	14	34	809	11 494	25 881
Unskilled and defined decision	Female	1 494	0	4	1 554	0	10	1 472	4 534
making	Male	1 568	0	0	3416	0	13	2 136	7 133
	Female	122	0	0	0	0	0	32	154
	Male	166	0	0	0	0	0	67	233
Total		41 810	20	1 741	5 026	157	2 508	40 503	91 765

3.14. INJURY ON DUTY

The following table provides basic information on injury on duty.

Table 3.14.1 - Injury on duty, for the period, 1 April 2019 to 31 March 2020

Nature of injury on duty	Number	Percentage of total
Required medical attention with no temporary disablement	135	2,9
Required medical attention with temporary disablement	4 316	93,3
Permanent disablement	106	2,3
Fatal	67	1,4
Total	4 624	100

3.15. UTILISATION OF CONSULTANTS

See page 403 which refers to goods and services, of which "consultants, contractors and special services" is a sub-classification.

PARTE FINANCIAL INFORMATION

REPORT OF THE AUDITOR-GENERAL TO PARLIAMENT ON VOTE NO. 23: DEPARTMENT OF POLICE

REPORT ON THE AUDIT OF THE FINANCIAL STATEMENTS

QUALIFIED OPINION

- 1. I have audited the financial statements of the Department of Police set out on pages 360 to 436, which comprise the appropriation statement, statement of financial position as at 31 March 2020, statement of financial performance, statement of changes in net assets and cash flow statement for the year then ended, as well as the notes to the financial statements, including a summary of significant accounting policies.
- 2. In my opinion, except for the effects of the matter described in the basis for qualified opinion section of this auditor's report, the financial statements present fairly, in all material respects, the financial position of the Department of Police as at 31 March 2020, its financial performance and cash flows for the year then ended in accordance with the Modified Cash Standard and the requirements of the Public Finance Management Act of South Africa, 1999 (Act No. 1 of 1999) (PFMA).

BASIS FOR QUALIFIED OPINION

Immovable tangible capital assets

3. I was unable to obtain sufficient appropriate audit evidence for the other fixed structures included in immovable tangible capital assets, due to lack of adequate information in support of the values of these assets. In addition, as described in note 32 to the financial statements, a restatement was made to rectify a prior year misstatement on these assets, but the restatement could not be substantiated by sufficient and appropriate supporting audit evidence. I was unable to confirm the restatement and current year amount by alternative means. Consequently, I was unable to determine whether any adjustment was necessary to the other fixed structures within the immovable tangible capital assets figure stated at R3,213 billion (2019: R3,213 billion), in note 32 to the financial statements.

CONTEXT FOR THE OPINION

- 4. I conducted my audit in accordance with the International Standards on Auditing (ISAs). My responsibilities under those standards are further described in the auditor-general's responsibilities for the audit of the financial statements section of this auditor's report.
- 5. I am independent of the department in accordance with sections 290 and 291 of the Code of ethics for professional accountants and parts 1 and 3 of the International Code of Ethics for Professional Accountants (including International Independence Standards) of the International Ethics Standards Board for Accountants (IESBA codes) as well as the ethical requirements that are relevant to my audit in South Africa. I have fulfilled my other ethical responsibilities in accordance with these requirements and the IESBA codes.

6. I believe that the audit evidence I have obtained is sufficient and appropriate to provide a basis for my qualified opinion.

EMPHASIS OF MATTER

7. I draw attention to the matters below. My opinion is not modified in respect of these matters.

Significant uncertainties

8. As disclosed in note 17 to the financial statements, the department is a defendant in a number of lawsuits. The ultimate outcome of these matters cannot be determined and no provision for any liability that may result was made in the financial statements.

Restatement of corresponding figures

9. As disclosed in notes 33 to the financial statements, corresponding figures for 31 March 2019 were restated as a result of an error in the financial statements of the department at, and for the year ended, 31 March 2020.

Section 42: immovable assets

10. As disclosed in note 32.6 to the financial statements, 1 250 assets to the amount of R1,849 billion were due to be transferred from the department to Department of Public Works and Infrastructure, subject to the finalisation of the requirements of section 42 of the PFMA, which was still in progress at year-end.

OTHER MATTER

11. I draw attention to the matter below. My opinion is not modified in respect of this matter.

Unaudited supplementary schedule

12. The supplementary information set out on pages 437 to 446 does not form part of the financial statements and is presented as additional information. I have not audited these schedules and, accordingly, I do not express an opinion on them.

RESPONSIBILITIES OF THE ACCOUNTING OFFICER FOR THE FINANCIAL STATEMENTS

13. The accounting officer is responsible for the preparation and fair presentation of the financial statements in accordance with the modified cash standard and the requirements of the PFMA, and for such internal control as the accounting officer determines is necessary to enable the preparation of financial statements that are free from material misstatement, whether due to fraud or error.

14. In preparing the financial statements, the accounting officer is responsible for assessing the department's ability to continue as a going concern, disclosing, as applicable, matters relating to going concern and using the going concern basis of accounting unless the appropriate governance structure either intends to liquidate the department or to cease operations, or has no realistic alternative but to do so.

AUDITOR-GENERAL'S RESPONSIBILITIES FOR THE AUDIT OF THE FINANCIAL STATEMENTS

- 15. My objectives are to obtain reasonable assurance about whether the financial statements as a whole are free from material misstatement, whether due to fraud or error, and to issue an auditor's report that includes my opinion. Reasonable assurance is a high level of assurance but is not a guarantee that an audit conducted in accordance with the ISAs will always detect a material misstatement when it exists. Misstatements can arise from fraud or error and are considered material if, individually or in aggregate, they could reasonably be expected to influence the economic decisions of users taken on the basis of these financial statements.
- 16. A further description of my responsibilities for the audit of the financial statements is included in the annexure to this auditor's report.

REPORT ON THE AUDIT OF THE ANNUAL PERFORMANCE REPORT

INTRODUCTION AND SCOPE

- 17. In accordance with the Public Audit Act of South Africa, 2004 (Act No. 25 of 2004) (PAA) and the general notice issued in terms thereof, I have a responsibility to report on the usefulness and reliability of the reported performance information against predetermined objectives for selected programmes presented in the annual performance report. I performed procedures to identify material findings but not to gather evidence to express assurance.
- 18. My procedures address the usefulness and reliability of the reported performance information, which must be based on the approved performance planning documents of the department. I have not evaluated the completeness and appropriateness of the performance indicators included in the planning documents. My procedures do not examine whether the actions taken by the department enabled service delivery. My procedures also do not extend to any disclosures or assertions relating to planned performance strategies and information in respect of future periods that may be included as part of the reported performance information. Accordingly, my findings do not extend to these matters.
- 19. I evaluated the usefulness and reliability of the reported performance information in accordance with the criteria developed from the performance management and reporting framework, as defined in the general notice, for the following selected programme presented in the annual performance report of the department for the year ended 31 March 2020:

Programme	Pages in the annual performance report
Programme 2 – Visible Policing	111-127

- 20. I performed procedures to determine whether the reported performance information was properly presented and whether performance was consistent with the approved performance planning documents. I performed further procedures to determine whether the indicators and related targets were measurable and relevant, and assessed the reliability of the reported performance information to determine whether it was valid, accurate and complete.
- 21. The material findings in respect of the usefulness and reliability of the selected programmes are as follows:

PROGRAMME 2 – VISIBLE POLICING

VARIOUS PERFORMANCE INDICATORS

22. The achievement in the annual performance report did not agree to the supporting evidence provided for the indicators listed below. The supporting evidence provided indicated that the achievement of these indicators was as follows:

Performance indicator description	Reported achievement
Number of reported contact crime	622 206
Number of reported contact crimes at the identified 30 high crime weight station	94 230
Number of stolen or lost and illegal firearms recovered	4 204
Number of identifiable stolen or lost SAPS firearms recovered	459

VARIOUS PERFORMANCE INDICATORS: AVERAGE NATIONAL REACTION TIME INDICATORS

23. I was unable to obtain sufficient appropriate audit evidence for the reported achievement of the indicators below. This was due to the reported performance not being supported by accurate underlying records that could be provided for audit purposes. I was unable to confirm the reported achievement by alternative means. Consequently, I was unable to determine whether any further adjustments were required to the reported achievements.

Performance indicator description	Reported achievement
Average national reaction time to Alpha complaints	17:24 minutes
Average national reaction time to Bravo complaints	21:13 minutes
Average national reaction time to Charlie complaints	19:22 minutes

OTHER MATTER

24. I draw attention to the matter below.

Achievement of planned targets

25. Refer to the annual performance report on pages 111 to 127 for information on the achievement of planned targets for the year and explanations provided for the under- or overachievement of a significant number of targets. This information should be considered in the context of the material findings on the usefulness and reliability of the reported performance information in paragraphs 22 and 23 of this report.

REPORT ON THE AUDIT OF COMPLIANCE WITH LEGISLATION

INTRODUCTION AND SCOPE

- 26. In accordance with the PAA and the general notice issued in terms thereof, I have a responsibility to report material findings on the department's compliance with specific matters in key legislation. I performed procedures to identify findings but not to gather evidence to express assurance.
- 27. The material findings on compliance with specific matters in key legislation are as follows:

Annual financial statements, performance report and annual report

- 28. The financial statements submitted for auditing were not supported by full and proper records as required by section 40(1)(a) of the PFMA.
- 29. The supporting records could not be provided subsequently, which resulted in the financial statements receiving a qualified opinion.

Procurement and contract management

30. Some of the goods and services of a transaction value above R500 000 were procured without inviting competitive bids and deviations were approved by the accounting officer despite it being practical to invite competitive bids, as required by treasury regulation 16A6.1 and 16A6.4. Similar instances of non-compliance were also reported in the prior year.

Expenditure management

31. Effective and appropriate steps were not taken to prevent irregular expenditure amounting to R385 million, as disclosed in note 23 to the financial statements, as required by section 38(1)(c)(ii) of the PFMA and treasury regulation 9.1.1. The majority of the irregular expenditure was caused by non-compliance to the requirements of the Preferential Procurement Policy Framework Act, 2000 (Act no.5 of 2000).

Consequence management

32. In some instances, disciplinary steps were not taken against some of the officials who had incurred and permitted irregular expenditure, as required by section 38(1)(h)(iii) of the PFMA. No investigations had been conducted and/or finalised by management in some of the cases, while some of these cases had been carried forward from prior years

OTHER INFORMATION

- 33. The accounting officer is responsible for the other information. The other information comprises the information included in the annual report. The other information does not include the financial statements, the auditor's report and those selected programmes presented in the annual performance report that have been specifically reported in this auditor's report.
- 34. My opinion on the financial statements and findings on the reported performance information and compliance with legislation do not cover the other information and I do not express an audit opinion or any form of assurance conclusion thereon.
- 35. In connection with my audit, my responsibility is to read the other information and, in doing so, consider whether the other information is materially inconsistent with the financial statements and the selected programmes presented in the annual performance report, or my knowledge obtained in the audit, or otherwise appears to be materially misstated.
- 36. If based on the work I have performed, I conclude that there is a material misstatement in this other information, I am required to report that fact. I have nothing to report in this regard.

INTERNAL CONTROL DEFICIENCIES

37. I considered internal control relevant to my audit of the financial statements, reported performance information and compliance with applicable legislation; however, my objective was not to express any form of assurance on it. The matters reported below are limited to the significant internal control deficiencies that resulted in the basis for the qualified opinion, the findings on the annual performance report and the findings on compliance with legislation included in this report.



- 38. Management implemented certain key actions in line with the audit action plan to address the prior year audit finding on network assets. However, the challenges on the availability of reliable source documents, again resulted in significant findings on the valuation of the network assets.
- 39. Action plans to address significant findings on the reporting of predetermined objectives and the prevention on irregular expenditure, were not effectively monitored and implemented during the year.
- 40. Management did not implement adequate review procedures to ensure that information reported in the annual performance report was adequately supported with appropriate evidence.
- 41. Management did not adequately implement review and monitoring controls to prevent noncompliance with applicable laws and regulations relating to supply chain management.

OTHER REPORTS

42. I draw attention to the following engagements conducted by various parties which had, or could have, an impact on the matters reported in the department's financial statements, reported performance information, compliance with applicable legislation and other related matters. These reports did not form part of my opinion on the financial statements or my findings on the reported performance information or compliance with legislation. Investigations.

INVESTIGATIONS

43. The department had instituted a number of investigations relating to various instances of transgressions of supply chain management legislation in previous years. Some of these investigations were still ongoing at the date of this report and many had been under investigation for a number of years with no indicated completion date or recommendations for implementation with regard to disciplinary and/or criminal proceedings against transgressors. Some investigations from prior years were concluded in the current year and responsible officials were identified.

Anolytor - General Pretoria

14 November 2020



Auditing to build public confidence

ANNEXURE – AUDITOR-GENERAL'S RESPONSIBILITY FOR THE AUDIT

1. As part of an audit in accordance with the ISAs, I exercise professional judgement and maintain professional scepticism throughout my audit of the financial statements and the procedures performed on reported performance information for selected programmes and on the department's compliance with respect to the selected subject matters.

FINANCIAL STATEMENTS

- 2. In addition to my responsibility for the audit of the financial statements as described in this auditor's report, I also:
- » identify and assess the risks of material misstatement of the financial statements, whether due to fraud or error; design and perform audit procedures responsive to those risks; and obtain audit evidence that is sufficient and appropriate to provide a basis for my opinion. The risk of not detecting a material misstatement resulting from fraud is higher than for one resulting from error, as fraud may involve collusion, forgery, intentional omissions, misrepresentations or the override of internal control
- » obtain an understanding of internal control relevant to the audit in order to design audit procedures that are appropriate in the circumstances, but not for the purpose of expressing an opinion on the effectiveness of the department's internal control
- » evaluate the appropriateness of accounting policies used and the reasonableness of accounting estimates and related disclosures made by the accounting officer
- » conclude on the appropriateness of the accounting officer's use of the going concern basis of accounting in the preparation of the financial statements. I also conclude, based on the audit evidence obtained, whether a material uncertainty exists relating to events or conditions that may cast significant doubt on the ability of the Department of Police to continue as a going concern. If I conclude that a material uncertainty exists, I am required to draw attention in my auditor's report to the related disclosures in the financial statements about the material uncertainty or, if such disclosures are inadequate, to modify my opinion on the financial statements. My conclusions are based on the information available to me at the date of this auditor's report. However, future events or conditions may cause a department to cease operating as a going concern
- » evaluate the overall presentation, structure and content of the financial statements, including the disclosures, and determine whether the financial statements represent the underlying transactions and events in a manner that achieves fair presentation

COMMUNICATION WITH THOSE CHARGED WITH GOVERNANCE

- 3. I communicate with the accounting officer regarding, among other matters, the planned scope and timing of the audit and significant audit findings, including any significant deficiencies in internal control that I identify during my audit.
- 4. I also confirm to the accounting officer that I have complied with relevant ethical requirements regarding independence, and communicate all relationships and other matters that may reasonably be thought to have a bearing on my independence and, where applicable, actions taken to eliminate threats or safeguards applied.



			Approp	vriation per	Appropriation per Programme						_
					2019/20				2018/19	/19	
		Adjusted Appropriation	Shifting of Funds	Virement	Final Appropriation	Actual Expenditure	Variance	Expenditure as % of final appropriation	Final Appropriation	Actual Expenditure	
		R'000	R'000	R'000	R'000	R'000	R'000	8	R'000	R'000	
Progr	Programme										
	Administration	20,442,930	0	(291,381)	20,151,549	19,922,542	229,007	98.9%	18,723,241	18,600,634	
2.	Visible Policing	49,912,528	0	(118,799)	49,793,729	49,748,382	45,347	66.9%	47,118,958	47,117,278	
ю.	Detective Services	19,230,182	0	116,927	19,347,109	18,867,419	479,690	97.5%	18,959,298	17,828,166	
4.	Crime Intelligence	4,092,713	0	63,061	4,155,774	4,155,774	0	1 00.0%	3,882,235	3,882,235	
5.	Protection and Security Services	3,148,908	0	230,192	3,379,100	3,379,100	0	1 00.0%	3,000,429	3,000,429	
	Total	96,827,261	0	0	96,827,261	96,073,217	754,044	99.2%	91,684,161	90,428,742	
Reco	Reconciliation with Statement of Financial Performance										
Add:	Add: Departmental receipts				601,703				563,149		
	Aid assistance								0		
Actuc	Actual amounts per Statement of Financial Performance (Total Revenue	(Total Revenue)			97,428,964				92,247,310		
:ppy	Add: Aid assistance					0				0	
Actuc	Actual amounts per Statement of Financial Performance (Total Expenditure)	Total Expenditure	e)			96,073,217				90,428,742	,

63,730 218,394 39,776 11,403 33,854 465,146 19,823 378,888 4,147 86,118,696 71,282,392 5,209,105 4,836,304 50 426,183 644 56,073,287 22,551 344,470 ,733,551 Expenditur Actual R'000 2018/19 260,940 Appropriation 63,730 39,776 11,403 33,854 465,146 20,802 344,470 424,679 442,819 87,143,585 71,282,392 5,209,105 15,861,193 22,551 644 56,073,287 2,146,729 50 10,891 R'000 Final 20.00 00.0% 00.0% 97.4% 100.0% 99.7% 98.3% 00.0% 00.0% 00.0% 100.0% 00.0% 00.0% 98.5% 00.0% 0.0% 7.7% 00.0% 00.0% 00.0% appropriation Expenditure as % of final \$ 0 Variance 41,990 0 0 0 0 0 0 0 0 0 0 3,904 0 4 47 266,439 4,221 0 266,486 R'000 16,220 15,874,460 78,622 45,117 9,493 14,617 0 383,122 308,882 626 92,232,130 76,357,670 59,988,745 16,368,925 159,703 24,322 444,486 2,782,611 327 464,636 Expenditure Actual R'000 Appropriation per Economic classification 78,622 16,220 163,924 9,493 0 383,122 Appropriation 92,498,616 45,117 24,322 444,486 14,617 308,882 464,636 626 59,988,792 6,368,925 16,140,899 4,231 76,357,717 2,824,601 2019/20 R'000 Final 278,996 278,996 12,278 8,233 0 19,877 54,036 160,696 (10,202) (57,365) (45) (16,533) (63,704) (167) (1,661) 160,696) 302,142 (6,469) Virement 128,602) R'000 Shifting of Funds 0 0 0 0 0 0 0 0 0 0 0 0 0 0 (32,306) (64,781) 64,781 (32,306) (32,306) R'000 60,214,269 363,245 92,251,926 6,143,448 5,894,209 66,344 26,422 221,289 36,884 9,538 40,855 0 4,398 169,790 2,287 Appropriation 508,190 21,086 76,357,717 410,600 2,522,459 Adjusted R'000 nfrastructure and planning services Agency and support / outsourced Consultants: Business and advisory Catering: Departmental activities Communication (G&S) Bursaries: Employees Audit costs: External Social contributions Salaries and wages Compensation of employees Laboratory services Administrative fees Computer services Legal services Entertainment Minor assets Contractors Advertising Goods and services services services **Current payments**

		AD	oropriation	per Econo	Appropriation per Economic classification	5				-
		-	•	-	2019/20				2018/19	/19
		Adjusted Appropriation	Shifting of Funds	Virement	Final Appropriation	Actual Expenditure	Variance	Expenditure as % of final appropriation	Final Appropriation	Actual Expenditure
		R'000	R'000	R'000	R'000	R'000	R'000	%	R'000	R'000
	Fleet services (including government motor transport)	4,190,954	0	34,168	4,225,122	4,225,122	0	100.0%	4,549,569	4,549,569
	Inventory: Clothing material and accessories	286,995	0	(123,188)	1 63,807	1 63,807	0	100.0%	218,142	218,142
	Inventory: Other supplies	87,956	0	(19,770)	68,186	68,186	0	100.0%	34,292	33,782
	Consumable supplies	429,430	0	202,380	631,810	454,316	177,494	71.9%	639,692	361,121
	Consumable: Stationery, printing and office supplies	411,935	0	(69,065)	342,870	315,163	27,707	6.19	400,614	331,434
	Operating leases	3,193,494	0	(100,620)	3,092,874	3,092,874	0	100.0%	2,958,660	2,943,316
	Property payments	1,275,682	0	91,459	1,367,141	1,367,141	0	100.0%	1,254,693	1,254,693
	Transport provided: Departmental activity	2,208	0	(1,060)	1,148	1,148	0	100.0%	1,350	1,350
	Travel and subsistence	1,075,668	0	216,591	1,292,259	1,292,247	12	100.0%	1,251,047	1,177,763
	Training and development	66,245	0	(36,314)	29,931	18,820	11,111	62.9%	61,046	25,048
	Operating payments	137,200	0	(11,271)	125,929	125,929	0	100.0%	171,484	146,004
	Venues and facilities	33,055	0	(16,132)	16,923	16,923	0	100.0%	32,120	31,472
Transfers and subsidies	sidies	1,207,942	0	160,253	1,368,195	1,368,195	0	100.0%	1,399,766	1,399,766
Province:	Provinces and municipalities	50,415	0	2,362	52,777	52,777	0	100.0%	49,466	49,466
	Municipalities	50,415	0	2,362	52,777	52,777	0	100.0%	49,466	49,466
Departm	Departmental agencies and accounts	191,366	0	4,536	195,902	195,902	0	100.0%	176,847	176,847
	Departmental agencies (non-business entities)	191,366	0	4,536	195,902	195,902	0	100.0%	176,847	176,847

571,372 686,300 686,300 339,222 7,026 15,557 1,000 172,453 1,862,175 90,428,742 601,081 2,894,723 2,201,397 Expenditure R'000 Actual 2018/19 Appropriation 1,000 686,300 686,300 7,026 571,372 15,557 91,684,161 I,172,453 3,125,253 ,874,593 557,334 601,081 2,431,927 R'000 Final 99.2% 0.0% 0.0% 100.0% 100.0% 83.3% 93.3% 93.3% 81.0% 100.0% 42.3% 0.0% 00.0% appropriation as % of final Expenditure ъ 0 0 0 0 0 0 0 754,044 /ariance 487,558 36,581 36,581 450,977 450,977 R'000 484,142 635,374 513,293 513,293 32,306 96,073,217 0 2,440,586 ,927,293 1,119,516 330,936 0 Expenditure ,596,357 Actual R'000 Appropriation per Economic classification Appropriation 635,374 549,874 781,913 0 1,119,516 32,306 96,827,261 484,142 549,874 2,378,270 0 2,928,144 ,596,357 2019/20 R'000 Final 177,063 0 (1,000) 154,355 (95,073) (16,393) (000') 0 (22,708) (111,466) 439,249) 320,783) Virement 320,783) R'000 Shifting of Funds 1,152 (1,152) 0 17,951 32,306 0 0 0 0 0 0 0 (17,951) R'000 780,355 508,002 870,657 870,657 7,000 965,161 0 Appropriation 457,159 3,367,393 2,489,736 1,709,381 1,000 96,827,261 Adjusted R'000 Other machinery and equipment Other transfers to households **Buildings and other fixed structures** Transport Equipment Machinery and equipment Social benefits Non-profit institutions Payment for financial assets Payment for capital assets Buildings **Biological assets** Households Total

ŏ	Detail per programme 1 - Administration									
	Sub Programme				2019/20				2018/19	/19
		Adjusted Shifting Appropriation of Funds	Shifting of Funds	Virement	Final Appropriation	Actual Expenditure	Variance	Expenditure as % of final appropriation	Final Appropriation	Actual Expenditure
		R'000	R'000	R'000	R'000	R'000	R'000	%	R'000	R'000
=	1 MINISTRY	65,129	0	(12,068)	53,061	53,061	0	100.0%	50,193	50,193
1.2	2 MANAGEMENT	86,468	0	(18,673)	67,795	67,795	0	100.0%	69,265	69,265
1.3	3 CORPORATE SERVICES	20,148,282	0	(260,640)	19,887,642	19,658,635	229,007	98.8%	18,472,564	18,349,957
1.4	4 CIVILIAN SECRETARIAT	143,051	0	0	143,051	143,051	0	100.0%	131,219	131,219
2	Total for sub programmes	20,442,930	0	0 (291,381)	20,151,549	19,922,542	229,007	98.9%	18,723,241	18,600,634
	······································				00/0100				01/0100	0.5

Economic classification				2019/20				2018/19	/19
	Adjusted	Shifting	Virement	Final	Actual	Variance	Expenditure	Final	Actual
	Appropriation	of Funds		Appropriation	Expenditure		as % of final appropriation	Appropriation	Expenditure
	R'000	R'000	R'000	R'000	R'000	R'000	%	R'000	R'000
Current payments	18,438,285	(32,306)	(153,028)	18,252,951	18,252,892	59	100.0%	16,899,891	16,790,758
Compensation of employees	13,764,739	0	(173,842)	13,590,897	13,590,850	47	100.0%	12,908,477	12,908,477
Salaries and wages	11,244,399	(64,781)	(172,863)	11,006,755	11,006,708	47	100.0%	10,515,270	10,515,270
Social contributions	2,520,340	64,781	(679)	2,584,142	2,584,142	0	100.0%	2,393,207	2,393,207
Goods and services	4,673,546	(32,306)	20,814	4,662,054	4,662,042	12	100.0%	3,991,414	3,882,281
Administrative fees	20,055	0	(413)	19,642	19,642	0	100.0%	16,651	16,651
Advertising	17,327	0	(4,237)	13,090	13,090	0	100.0%	18,219	18,219
Minor assets	37,363	0	3,113	40,476	40,476	0	100.0%	105,750	105,750
Audit costs: External	36,884	0	8,233	45,117	45,117	0	100.0%	39,747	39,747
Bursaries: Employees	9,538	0	(45)	9,493	9,493	0	100.0%	11,403	11,403
Catering: Departmental activities	21,130	0	(15,412)	5,718	5,718	0	100.0%	10,410	10,410
Communication (G&S)	108,094	0	(13,686)	94,408	94,408	0	100.0%	93,049	93,049

344,370 172,835 213,513 344,043 30,010 89,476 55,795 15,994 36,810 218,142 67,807 11,757 4 13,797 309 269,756 912,129 7,731 7,731 1,685,697 50 16,877 Expenditure R'000 Actual 2018/19 Appropriation 344,370 172,835 213,513 344,043 218,142 30,010 89,476 55,795 14 269,756 16,877 309 11,757 15,994 36,810 13,797 912,129 1,794,830 67,807 50 7,731 7,731 R'000 Final 00.00 100.0% 00.0% 0.0% 00.0% 00.0% 00.0% 00.0% 00.0% 100.0% 100.0% 00.0% 00.0% 00.0% 100.0% 00.0% 00.0% 100.0% 20.00 **00.0**% 100.0% 00.0% as % of final <u>appropriation</u> Expenditure \$ 0 Variance 0 0 0 0 0 0 0 0 0 0 0 0 0 2 0 0 0 0 ο 0 0 R'000 11,393 142,656 8,264 7,608 7,608 0 274 323,373 163,807 67,120 54,449 14,024 34,153 7,480 966,277 383,122 211,221 36,039 75,683 231,277 Expenditure 2,569,761 R'000 Actual Appropriation 11,393 142,656 274 323,373 67,120 8,264 7,480 7,608 0 163,807 36,039 75,683 54,449 231,289 14,024 34,153 966,277 7,608 383,122 211,221 2,569,761 2019/20 R'000 Final (1,966) 20,989 51,035 (1,146) 12,420 67,408 189,950 107,611 (8,649) (22,263) 16,226 (163) 20,625) 20,154) (4,306) 12,560) (603) (603) (2,057) Virement (15,362) 123,177) R'000 Shifting of Funds 0 С (32,306) R'000 165 251,914 13,359 286,984 38,223 34,178 38,459 20,040 8,211 Appropriation 0 362,133 60,186 310,953 82,482 97,946 776,327 2,462,150 183,611 1,420 8,211 68,631 10,321 Adjusted R'000 nventory: Clothing material and accessories Consumable: Stationery, printing and office leet services (including government motor Consultants: Business and advisory services Agency and support / outsourced services ransport provided: Departmental activity nfrastructure and planning services Economic classification **Provinces and municipalities** Iraining and development nventory: Other supplies Municipalities Iravel and subsistence Consumable supplies **Operating payments** Venues and facilities Property payments Computer services **Operating leases Transfers and subsidies** Entertainment egal services Contractors transport) supplies

Economic classification				2019/20				2018/19	/19
	Adjusted Appropriation	Shifting of Funds	Virement	Final Appropriation	Actual Expenditure	Variance	Expenditure as % of final appropriation	Final Appropriation	Actual Expenditure
	R'000	R'000	R'000	R'000	R'000	R'000	8	R'000	R'000
Departmental agencies and accounts	191,366	0	4,536	195,902	195,902	0	100.0%	176,847	176,847
Departmental agencies (non-business entities)	191,366	0	4,536	195,902	195,902	0	100.0%	176,847	176,847
Households	576,750	0	186,017	762,767	762,767	0	100.0%	727,551	727,551
Social benefits	179,550	0	2,608	182,158	182,158	0	100.0%	205,264	205,264
Other transfers to households	397,200	0	183,409	580,609	580,609	0	100.0%	522,287	522,287
Payment for capital assets	1,228,318	0	(328,303)	900,015	671,067	228,948	74.6%	895,664	882,190
Buildings and other fixed structures	870,657	(520)	(320,783)	549,354	512,773	36,581	93.3%	685,042	685,042
Buildings	870,657	(520)	(320,783)	549,354	512,773	36,581	93.3%	685,042	685,042
Machinery and equipment	350,661	520	(520)	350,661	158,294	192,367	45.1%	203,596	190,122
Transport equipment	102,139	(14,067)	(2,394)	85,678	85,678	0	100.0%	69,908	69,908
Other machinery and equipment	248,522	14,587	1,874	264,983	72,616	192,367	27.4%	133,688	120,214
Biological assets	7,000	0	(1,000)	0	0	0	0.0%	7,026	7,026
Payment for financial assets	0	32,306	0	32,306	32,306	0	100.0%	15,557	15,557
Total	20,442,930	0	(291,381)	20,151,549	19,922,542	229,007	98.9%	18,723,241	18,600,634

23,065 1,793 1,785 50,193 2,109 2,109 23,226 ω 46,291 Expenditure R'000 Actual 2018/19 Appropriation 23,226 23,065 1,793 ω 1,785 2,109 2,109 50,193 46,291 R'000 Final 100.0% 100.0% 100.0% 100.0% 100.0% 100.0% 00.00 100.0% 100.0% appropriation Expenditure as % of final к 0 0 0 0 0 0 0 0 0 Variance R'000 50,510 26,505 24,005 1,157 1,153 1,394 1,394 53,061 Expenditure Actual R'000 Appropriation 50,510 26,505 24,005 1,157 1,153 1,394 1,394 53,061 2019/20 R'000 Final (11,335) (1,487) (9,848) 1,141 0 1,441 (1,874) (1,874) (12,068) Virement R'000 Shifting of Funds 1,066 1,066 0 (12) (1,066) (1,066) 0 0 12 R'000 4,334 4,334 Appropriation 60,779 27,992 32,787 16 0 65,129 16 Adjusted R'000 Economic classification Compensation of employees Provinces and municipalities Machinery and equipment Goods and services Payment for capital assets Iransfers and subsidies Households Current payments 1.2 Management 1.1 Ministry Total

43,504 21,382 4,351 64,886 28 28 0 4,351 69,265 Expenditure R'000 Actual 2018/19 Appropriation 69,265 43,504 21,382 28 64,886 28 0 4,351 4,351 R'000 Final 100.0% 100.0% 100.0% 100.0% 00.00 100.0% 100.0% 00.0% 100.0% <u>appropriation</u> Expenditure as % of final \$ 0 0 0 0 0 0 ο 0 0 Variance R'000 46,876 19,006 1,814 1,814 67,795 65,882 66 28 Expenditure Ζ R'000 Actual Appropriation 67,795 65,882 46,876 19,006 1,814 1,814 66 28 Ζ 2019/20 R'000 Final (18,223) (7,556) (10,667) 2 0 2 (520) (520) (18,673) Virement R'000 Shifting 0 1,159 1,159 (1,159) 0 0 Ξ (1,159) of Funds R'000 28,514 3,493 3,493 Appropriation 82,946 54,432 0 29 29 86,468 Adjusted R'000 Economic classification Compensation of employees Provinces and municipalities Machinery and equipment Goods and services Payment for capital assets **Iransfers and subsidies** Households Current payments Total

Economic classification									
				2019/20				2018/19	/19
Appro	Adjusted Appropriation	Shiffing of Funds	Virement	Final Appropriation	Actual Expenditure	Variance	Expenditure as % of final appropriation	Final Appropriation	Actual Expenditure
R	R'000	R'000	R'000	R'000	R'000	R'000	%	R'000	R'000
Current payments 18,	18,294,560	(34,531)	(123,470)	18,136,559	18,136,500	59	100.0%	16,788,714	16,679,581
Compensation of employees 13.	13,682,315	0	(164,799)	13,517,516	13,517,469	47	100.0%	12,841,747	12,841,747
Goods and services	4,612,245	(34,531)	41,329	4,619,043	4,619,031	12	100.0%	3,946,967	3,837,834
Transfers and subsidies	633,231	0	188,739	821,970	821,970	0	100.0%	779,089	779,089
Provinces and municipalities	8,166	13	(603)	7,576	7,576	0	100.0%	7,695	7,695
Departmental agencies and accounts	48,315	0	4,536	52,851	52,851	0	100.0%	45,628	45,628
Households	576,750	(13)	184,806	761,543	761,543	0	100.0%	725,766	725,766
Payment for capital assets	1,220,491	2,225	(325,909)	896,807	667,859	228,948	74.5%	889,204	875,730
Buildings and other fixed structures	870,657	(520)	(320,783)	549,354	512,773	36,581	93.3%	685,042	685,042
Machinery and equipment	342,834	2,745	1,874	347,453	155,086	192,367	44.6%	197,136	183,662
Biological assets	7,000	0	(2,000)	0	0	0	0.0%	7,026	7,026
Payment for financial assets	0	32,306	0	32,306	32,306	0	100.0%	15,557	15,557
Total 20	20,148,282	0	0 (260,640)	19,887,642	19,658,635	229,007	98.8%	18,472,564	18,349,957

1.4 Civilian Secretariat									
Economic classification				2019/20				5018/16	/19
	Adjusted Shifting		Virement	Final	Actual Evnenditure	Variance	Expenditure	Final Appropriation	Actual Evnenditure
		5					appropriation		
	R'000	R'000	R'000	R'000	R '000	R'000	%	R'000	R'000
Transfers and subsidies	143,051	0	0	143,051	143,051	0	100.0%	131,219	131,219
Departmental agencies and accounts	143,051	0	0	143,051	143,051	0	100.0%	131,219	131,219
Total	143,051	0	0	143,051	143,051	0	100.0%	131,219	131,219

					00/0100				0100	05
	sup programme				7017/20				2018/17	17
		Adjusted Shifting Appropriation of Funds	Shiffing of Funds	Virement	Final Appropriation	Actual Expenditure	Variance	Expenditure as % of final appropriation	Final Appropriation	Actual Expenditure
		R'000	R'000	R'000	R'000	R'000	R'000	%	R'000	R'000
2.1	CRIME PREVENTION	39,048,027	0	(213,907)	38,834,120	38,788,773	45,347	%6.66	36,473,478	36,473,478
2.2	BORDER SECURITY	2,183,021	0	(27,389)	2,155,632	2,155,632	0	100.0%	2,021,487	2,021,487
2.3	SPECIALISED INTERVENTIONS	4,374,716	0	167,549	4,542,265	4,542,265	0	100.0%	4,639,810	4,638,130
2.4	FACILITIES	4,306,764	0	(45,052)	4,261,712	4,261,712	0	100.0%	3,984,183	3,984,183
Tota	Total for sub programmes	49,912,528	0	(118,799)	49,793,729	49,748,382	45,347	%6.99	47,118,958	47,117,278

Economic classification				2019/20				2018/19	/19
	Adjusted Appropriation	Shiffing of Funds	Virement	Final Appropriation	Actual Expenditure	Variance	Expenditure as % of final appropriation	Final Appropriation	Actual Expenditure
	R'000	R'000	R'000	R'000	R'000	R'000	%	R'000	R'000
Current payments	48,308,610	0	(109,552)	48,199,058	48,199,058	0	100.0%	45,169,509	45,169,509
Compensation of employees	39,804,834	0	(84,914)	39,719,920	39,719,920	0	100.0%	36,920,618	36,920,618
Salaries and wages	30,735,462	0	(116,725)	30,618,737	30,618,737	0	100.0%	28,454,511	28,454,511
Social contributions	9,069,372	0	31,811	9,101,183	9,101,183	0	100.0%	8,466,107	8,466,107
Goods and services	8,503,776	0	(24,638)	8,479,138	8,479,138	0	100.0%	8,248,891	8,248,891
Administrative fees	24,359	0	8,168	32,527	32,527	0	100.0%	25,698	25,698
Advertising	3,235	0	(2,365)	870	870	0	100.0%	1,371	1,371
Minor assets	162,914	0	(62,284)	100,630	100,630	0	100.0%	97,287	97,287
Audit costs: External	0	0	0	0	0	0	0.0%	29	29
Catering: Departmental activities	14,335	0	(92)	14,243	14,243	0	100.0%	18,119	18,119
Communication (G&S)	266,414	0	(24,152)	242,262	242,262	0	100.0%	252,903	252,903
Computer services	2,777	0	(985)	1,792	1,792	0	100.0%	1,942	1,942

: ; ;								0100	
ECONOMIC CIASSIFICATION				2019/20				2018/19	/ 1 4
	Adjusted Appropriation	Shifting of Funds	Virement	Final Appropriation	Actual Expenditure	Variance	Expenditure as % of final appropriation	Final Appropriation	Actual Expenditure
	R'000	R'000	R'000	R'000	R'000	R'000	%	R'000	R'000
Consultants: Business and advisory services	1,645	0	(1,265)	380	380	0	100.0%	338	338
Laboratory services	0	0	28	28	28	0	100.0%	53	53
Legal services	0	0	0	0	0	0	%0.0	100	100
Contractors	253,511	0	(121,671)	131,840	131,840	0	100.0%	160,261	160,261
Agency and support / outsourced services	242,099	0	(9,787)	232,312	232,312	0	100.0%	207,077	207,077
Entertainment	366	0	(205)	161	161	0	100.0%	150	150
Fleet services (including government motor transport)	2,392,811	0	(6,787)	2,386,024	2,386,024	0	100.0%	2,565,515	2,565,515
Inventory: Clothing material and accessories	=	0	(11)	0	0	0	0.0%	0	0
Inventory: Other supplies	4,779	0	(3,725)	1,054	1,054	0	100.0%	3,707	3,707
Consumable supplies	118,352	0	38,442	156,794	156,794	0	100.0%	109,250	109,250
Consumable: Stationery, printing and office supplies	211,696	0	(51,505)	160,191	160,191	0	100.0%	179,784	179,784
Operating leases	3,095,338	0	(118,264)	2,977,074	2,977,074	0	100.0%	2,824,778	2,824,778
Property payments	1,256,642	0	97,670	1,354,312	1,354,312	0	100.0%	1,235,804	1,235,804
Transport provided: Departmental activity	1,529	0	(540)	989	989	0	100.0%	1,200	1,200
Travel and subsistence	409,223	0	243,534	652,757	652,757	0	100.0%	525,585	525,585
Training and development	1,662	0	(1,560)	102	102	0	100.0%	200	200
Operating payments	30,604	0	(5,253)	25,351	25,351	0	100.0%	25,199	25,199
Venues and facilities	9,474	0	(2,029)	7,445	7,445	0	100.0%	12,541	12,541

28,930 28,930 1,000 1,258 1,258 279,561 232,077 47,484 1,637,020 47,117,278 309,491 ,638,278 ,514,867 122,153 Expenditure R'000 Actual 2018/19 Appropriation 28,930 1,000 47,484 1,258 1,258 122,153 28,930 232,077 47,118,958 279,561 ,639,958 1,638,700 ,516,547 309,491 R'000 Final 96.6% \$9.9% 100.0% 00.0% 100.0% 0.0% 0.0% 100.0% 100.0% 96.6% 0.0% 100.0% 00.0% 77.6% <u>appropriation</u> as % of final Expenditure к 0 0 0 45,347 0 ο 0 0 45,347 0 0 45,347 0 Variance 45,347 R'000 31,922 221,532 53,340 31,922 0 ,295,870 237 1,295,633 49,748,382 253,454 237 Expenditure 168,192 ,138,950 156,683 Actual R'000 Appropriation 221,532 31,922 31,922 168,192 53,340 237 237 0 ,341,217 1,340,980 49,793,729 253,454 1,138,950 202,030 2019/20 R'000 Final (31,543) 3,234 3,234 (1,000) (24,924) (6,619) 20,062 0 0 20,062 11,209 8,853 (29,309) (118,799) <u>Virement</u> R'000 Shifting of Funds 0 (237) 0 237 237 (237) 0 0 0 0 0 0 0 0 R'000 Appropriation 28,688 28,688 1,000 253,075 193,116 59,959 0 0 1,321,155 282,763 ,321,155 193,414 49,912,528 127,741 Adjusted R'000 Other machinery and equipment Other transfers to households Buildings and other fixed structures Economic classification Iransport equipment Provinces and municipalities Machinery and equipment Social benefits Municipalities Non-profit institutions Buildings Payment for capital assets Iransfers and subsidies Households Total

35,013,663 31,544,405 20,204 1,000 259,223 1,258 3,469,258 280,427 1,178,130 36,473,478 1,179,388 Expenditure Actual R'000 2018/19 Appropriation 280,427 20,204 259,223 1,258 36,473,478 35,013,663 31,544,405 3,469,258 1,000 1,179,388 1,178,130 R'000 Final \$6.9% Expenditure as % of final 100.0% 100.0% 100.0% 100.0% 100.0% 0.0% 00.0% 96.5% 100.0% 96.5% appropriation к 0 0 0 0 0 0 0 45,347 45,347 Variance 0 45,347 R'000 20,879 0 200,767 1,232,670 1,232,433 38,788,773 33,867,569 3,466,888 221,646 Expenditure 37,334,457 237 Actual R'000 Appropriation 221,646 20,879 200,767 38,834,120 37,334,457 33,867,569 3,466,888 0 237 1,277,780 1,278,017 2019/20 R'000 Final (38,143) (296,319) 59,514 353 (1,000) (37,496) 61,041 61,041 Virement (236,805) (213,907) R'000 Shifting 0 0 0 112 0 0 (112) 0 (237) 0 237 of Funds R'000 259,789 20,414 1,000 238,375 3,407,374 1,216,976 Appropriation 37,571,262 34,163,888 ,216,976 0 39,048,027 Adjusted R'000 Buildings and other fixed structures Economic classification Compensation of employees Provinces and municipalities Machinery and equipment Non profit institutions Goods and services Payment for capital assets **Iransfers and subsidies** 2.1 Crime Prevention Households **Current** payments Total

2.2 Border Security									
Economic classification				2019/20				2018/19	/19
	Adjusted Appropriation	Shiffing of Funds	Virement	Final Appropriation	Actual Expenditure	Variance	Expenditure as % of final appropriation	Final Appropriation	Actual Expenditure
	R'000	R'000	R'000	R'000	R'000	R'000	8	R'000	R'000
Current payments	2,151,724	0	(12,776)	2,138,948	2,138,948	0	100.0%	1,990,048	1,990,048
Compensation of employees	2,047,999	0	(1,121)	2,046,878	2,046,878	0	100.0%	1,898,193	1,898,193
Goods and services	103,725	0	(11,655)	92,070	92,070	0	100.0%	91,855	91,855
Transfers and subsidies	4,933	0	646	5,579	5,579	0	100.0%	7,048	7,048
Provinces and municipalities	864	(112)	0	752	752	0	100.0%	701	701
Households	4,069	112	646	4,827	4,827	0	100.0%	6,347	6,347
Payment for capital assets	26,364	0	(15,259)	11,105	11,105	0	100.0%	24,391	24,391
Machinery and equipment	26,364	0	(15,259)	11,105	11,105	0	100.0%	24,391	24,391
Total	2,183,021	0	(27,389)	2,155,632	2,155,632	0	100.0%	2,021,487	2,021,487

2.3 Specialised Interventions									
Economic classification				2019/20				2018/19	/19
	Adjusted Appropriation	Shiffing of Funds	Virement	Final Appropriation	Actual Expenditure	Variance	Expenditure as % of final appropriation	Final Appropriation	Actual Expenditure
	R'000	R'000	R'000	R'000	R'000	R'000	%	R'000	R'000
Current payments	4,278,860	0	185,081	4,463,941	4,463,941	0	100.0%	4,181,615	4,181,615
Compensation of employees	3,592,947	0	212,526	3,805,473	3,805,473	0	100.0%	3,478,020	3,478,020
Goods and services	685,913	0	(27,445)	658,468	658,468	0	100.0%	703,595	703,595
Transfers and subsidies	18,041	0	8,188	26,229	26,229	0	100.0%	22,016	22,016
Provinces and municipalities	7,410	0	2,881	10,291	10,291	0	100.0%	8,025	8,025
Households	10,631	0	5,307	15,938	15,938	0	100.0%	13,991	13,991
Payment for capital assets	77,815	0	(25,720)	52,095	52,095	0	100.0%	436,179	434,499
Machinery and equipment	77,815	0	(25,720)	52,095	52,095	0	100.0%	436,179	434,499
Total	4,374,716	0	167,549	4,542,265	4,542,265	0	100.0%	4,639,810	4,638,130

Economic classification				2019/20				2018/19	/19
	Adjusted Shifting Appropriation of Funds	Shifting of Funds	Virement	Final Appropriation	Actual Expenditure	Variance	Expenditure as % of final appropriation	Final Appropriation	Actual Expenditure
	R'000	R'000	R'000	R'000	R'000	R'000	%	R'000	R'000
Current payments	4,306,764	0	(45,052)	4,261,712	4,261,712	0	100.0%	3,984,183	3,984,183
Goods and services	4,306,764	0	(45,052)	4,261,712	4,261,712	0	100.0%	3,984,183	3,984,183
Total	4,306,764	0	(45,052)	4,261,712	4,261,712	0	100.0%	3,984,183	3,984,183

Deto	Detail per programme 3 - Detective Services									
	Sub programme				2019/20				2018/19	19
		Adjusted Shifting Appropriation of Funds	Shifting of Funds	Virement	Final Appropriation	Actual Expenditure	Variance	Expenditure as % of final appropriation	Final Appropriation	Actual Expenditure
		R'000	R'000	R'000	R'000	R'000	R'000	%	R'000	R'000
3.1	CRIME INVESTIGATIONS	13,476,333	0	0 (197,049)	13,279,284	13,279,284	0	100.0%	12,771,817	12,655,818
3.2	CRIMINAL RECORD CENTRE	2,596,245	0	(46,313)	2,549,932	2,446,261	103,671	95.9%	2,629,719	2,365,938
3.3	FORENSIC SCIENCE LABORATORY	1,424,607	0	316,159	1,740,766	1,364,747	376,019	78.4%	1,930,286	1,178,934
3.4	SPECIALISED INVESTIGATIONS	1,732,997	0	44,130	1,777,127	1,777,127	0	100.0%	1,627,476	1,627,476
Tota	Total for sub programmes	19,230,182	0	116,927	19,347,109	18,867,419	479,690	97.5%	18,959,298	17,828,166

2,068 3,864 00,986 45,710 2,595 4,094 18,151 11,187 0 43,937 4,261 58 146,468 61,425 17,416,730 5,231,686 1,999,248 3,232,438 2,185,044 1,433,914 57 Expenditure R'000 Actual 2018/19 Appropriation 2,068 349,755 10,838 89,728 425,039 30,605 53,733 3,864 00,986 3,574 0 20,897 1,433,914 18,332,486 5,231,686 1,999,248 3,232,438 3,100,800 18,151 58 567 R'000 Final 98.6% 00.00 00.0% 00.0% 89.3% 00.0% 00.0% 74.7% 00.0% 83.4% 7.1% 100.0% 100.0% 100.0% 100.0% 44.8% 67.3% 00.0% 00.0% 0.0% 100.0% <u>appropriation</u> as % of final Expenditure к 41,990 3,904 0 0 0 0 0 0 0 0 0 0 0 0 0 177,494 27,707 Variance 266,427 266,427 4,221 R'000 1,842 2,908 210,849 0 29,792 19,264 56,982 18,421,568 2,784,986 3,422,198 2,214,384 22,388 12,451 89,627 2,844 299 78 12 143,804 Expenditure 16,207,184 1,320,548 Actual R'000 Appropriation 321,298 22,388 1,842 16,672 2,908 252,839 2,844 4,203 29,792 19,264 84,689 2,784,986 3,422,198 89,627 0 78 ,320,548 12 18,687,995 16,207,184 2,480,811 2019/20 R'000 Final 267,102 (23,744) (10,593) [13,151] 290,846 3,693 2,966 196,865 1,112) 12,018 (204) 29,008 92,192 5,047 (3,258) (1,298) 16,664) (3,150) (195) 3,291 (587) Virement R'000 Shifting of Funds 0 R'000 18,695 5,100 13,706 4,206 4,398 1,112 79,642 Appropriation 55,974 5,994 7,246 282 599 6,230,928 2,189,965 06,291 26,501 ,291,540 229,106 18,420,893 2,795,579 3,435,349 Adjusted R'000 Consumable: Stationery, printing and Heet services (including government Consultants: Business and advisory Agency and support / outsourced Catering: Departmental activities nventory: Other supplies Economic classification Communication (G&S) Consumable supplies Salaries and wages Social contributions aboratory services Compensation of employees Administrative fees Computer services motor transport) Entertainment office supplies egal services Ainor assets Contractors Advertising Goods and services services services Current payments

Economic classification				2019/20				2018/19	/19
	Adjusted Appropriation	Shiffing of Funds	Virement	Final Appropriation	Actual Expenditure	Variance	Expenditure as % of final appropriation	Final Appropriation	Actual Expenditure
	R'000	R'000	R'000	R'000	R'000	R'000	%	R'000	R'000
Operating leases	39,588	0	2,384	41,972	41,972	0	100.0%	61,287	45,943
Property payments	5,517	0	(3,076)	2,441	2,441	0	100.0%	4,870	4,870
Transport provided: Departmental activity	364	0	(298)	66	66	0	100.0%	39	39
Travel and subsistence	208,822	0	(6,609)	202,213	202,213	0	100.0%	248,658	175,374
Training and development	30,317	0	(14,683)	15,634	4,523	111,111	28.9%	44,566	8,568
Operating payments	51,791	0	(3,981)	47,810	47,810	0	100.0%	92,589	67,109
Venues and facilities	3,174	0	(1,503)	1,671	1,671	0	100.0%	5,014	4,366
Transfers and subsidies	123,010	0	(5,256)	117,754	117,754	0	100.0%	136,591	136,591
Provinces and municipalities	11,083	0	(295)	10,788	10,788	0	100.0%	10,522	10,522
Municipalities	11,083	0	(295)	10,788	10,788	0	100.0%	10,522	10,522
Households	111,927	0	(4,961)	106,966	106,966	0	100.0%	126,069	126,069
Social benefits	111,927	(1,039)	(5,149)	105,739	105,739	0	100.0%	124,484	124,484
Other transfers to households	0	1,039	188	1,227	1,227	0	100.0%	1,585	1,585
Payment for capital assets	686,279	0	(144,919)	541,360	328,097	213,263	60.6%	490,221	274,845
Buildings and other fixed structures	0	283	0	283	283	0	100.0%	0	0
Buildings	0	283	0	283	283	0	100.0%	0	0
Machinery and equipment	686,279	(283)	(144,919)	541,077	327,814	213,263	60.6%	490,221	274,845
Transport equipment	374,634	(11,249)	(116,015)	247,370	247,370	0	100.0%	208,002	197,264
Other machinery and equipment	311,645	10,966	(28,904)	293,707	80,444	213,263	27.4%	282,219	77,581
Total	19,230,182	0	116,927	19,347,109	18,867,419	479,690	97.5%	18,959,298	17,828,166

SOUTH AFRICAN POLICE SERVICE | ANNUAL REPORT 2019/2020

3.1 Crime Investigations									
Economic classification				2019/20				2018/19	/19
	Adjusted Appropriation	Shifting of Funds	Virement	Final Appropriation	Actual Expenditure	Variance	Expenditure as % of final appropriation	Final Appropriation	Actual Expenditure
	R'000	R'000	R'000	R'000	R'000	R'000	%	R'000	R'000
Current payments	13,056,752	0	(124,946)	12,931,806	12,931,806	0	100.0%	12,462,568	12,346,569
Compensation of employees	11,646,888	0	(135,519)	11,511,369	11,511,369	0	100.0%	10,858,955	10,858,955
Goods and services	1,409,864	0	10,573	1,420,437	1,420,437	0	100.0%	1,603,613	1,487,614
Transfers and subsidies	101,142	0	(7,826)	93,316	93,316	0	100.0%	111,954	111,954
Provinces and municipalities	8,487	(14)	(81)	8,392	8,392	0	100.0%	8,022	8,022
Households	92,655	14	(7,745)	84,924	84,924	0	100.0%	103,932	103,932
Payment for capital assets	318,439	0	(64,277)	254,162	254,162	0	100.0%	197,295	197,295
Machinery and equipment	318,439	0	(64,277)	254,162	254,162	0	100.0%	197,295	197,295
Total	13,476,333	0	0 (197,049)	13,279,284	13,279,284	0	100.0%	12,771,817	12,655,818

entre	
ord Ce	
l Reco	
rimina	
3.2 C	

Economic classification				2019/20				2018/19	/19
	Adjusted Appropriation	Shifting of Funds	Virement	Final Appropriation	Actual Expenditure	Variance	Expenditure as % of final appropriation	Final Appropriation	Actual Expenditure
	R'000	R'000	R'000	R'000	R'000	R'000	8	R'000	R'000
Current payments	2,436,270	0	18,168	2,454,438	2,406,117	48,321	68.0%	2,525,818	2,333,956
Compensation of employees	2,199,264	0	10,701	2,209,965	2,209,965	0	100.0%	2,095,479	2,095,479
Goods and services	237,006	0	7,467	244,473	196,152	48,321	80.2%	430,339	238,477
Iransfers and subsidies	7,805	0	(177)	7,628	7,628	0	100.0%	5,044	5,044
Provinces and municipalities	1,195	5	0	1,200	1,200	0	100.0%	1,263	1,263
Households	6,610	(5)	(177)	6,428	6,428	0	100.0%	3,781	3,781
Payment for capital assets	152,170	0	(64,304)	87,866	32,516	55,350	37.0%	98,857	26,938
Machinery and equipment	152,170	0	(64,304)	87,866	32,516	55,350	37.0%	98,857	26,938
Total	2,596,245	0	(46,313)	2,549,932	2,446,261	103,671	95.9%	2,629,719	2,365,938

3.3 Forensic Science Laboratory									
Economic classification				2019/20				2018/19	/19
	Adjusted Shifting Appropriation of Funds	Shifting of Funds	Virement	Final Appropriation	Actual Expenditure	Variance	Expenditure as % of final appropriation	Final Appropriation	Actual Expenditure
	R'000	R'000	R'000	R'000	R'000	R'000	%	R'000	R'000
Current payments	1,251,876	0	328,485	1,580,361	1,362,255	218,106	86.2%	1,772,721	1,164,826
Compensation of employees	962,126	0	65,083	1,027,209	1,027,209	0	100.0%	946,670	946,670
Goods and services	289,750	0	263,402	553,152	335,046	218,106	60.6%	826,051	218,156
Transfers and subsidies	643	0	(356)	287	287	0	100.0%	320	320
Provinces and municipalities	245	6	0	254	254	0	100.0%	257	257
Households	398	(6)	(356)	33	33	0	100.0%	63	63
Payment for capital assets	172,088	0	(11,970)	160,118	2,205	157,913	1.4%	157,245	13,788
Machinery and equipment	172,088	0	(11,970)	160,118	2,205	157,913	1.4%	157,245	13,788
Total	1,424,607	0	316,159	1,740,766	1,364,747	376,019	78.4%	1,930,286	1,178,934

3.4 Specialised Investigations									
Economic classification				2019/20				2018/19	/19
	Adjusted Appropriation	Shiffing of Funds	Virement	Final Appropriation	Actual Expenditure	Variance	Expenditure as % of final appropriation	Final Appropriation	Actual Expenditure
	R'000	R'000	R'000	R'000	R'000	R'000	%	R'000	R'000
Current payments	1,675,995	0	45,395	1,721,390	1,721,390	0	%0 °001	1,571,379	1,571,379
Compensation of employees	1,422,650	0	35,991	1,458,641	1,458,641	0	100.0%	1,330,582	1,330,582
Goods and services	253,345	0	9,404	262,749	262,749	0	100.0%	240,797	240,797
Transfers and subsidies	13,420	0	3,103	16,523	16,523	0	100.0%	19,273	19,273
Provinces and municipalities	1,156	0	(214)	942	942	0	100.0%	980	980
Households	12,264	0	3,317	15,581	15,581	0	100.0%	18,293	18,293
Payment for capital assets	43,582	0	(4,368)	39,214	39,214	0	100.0%	36,824	36,824
Buildings and other fixed structures	0	283	0	283	283	0	100.0%	0	0
Machinery and equipment	43,582	(283)	(4,368)	38,931	38,931	0	100.0%	36,824	36,824
Total	1,732,997	0	44,130	1,777,127	1,777,127	0	100.0%	1,627,476	1,627,476

DEPARTMENT OF POLICE VOTE 23 APPROPRIATION STATEMENT

FOR	Crime Intelligence
HE YEAK ENDED 31 MAKC	
07.07. H	

Detai	Detail per programme 4 - Crime Intelligence									
	Sub programme				2019/20				2018/19	61,
		Adjusted Appropriation	Shifting of Funds	Virement	Final Appropriation	Actual Expenditure	Variance	Expenditure as % of final appropriation	Final Appropriation	Actual Expenditure
		R'000	R'000	R'000	R'000	R'000	R'000	%	R'000	R'000
4.1	CRIME INTELLIGENCE OPERATIONS	1,689,808	0	(20,812)	1,668,996	1,668,996	0	100.0%	1,590,454	1,590,454
4.2	INTELLIGENCE AND INFORMATION MANAGEMENT	2,402,905	0	83,873	2,486,778	2,486,778	0	100.0%	2,291,781	2,291,781
Total	Total for sub programmes	4,092,713	0	63,061	4,155,774	4,155,774	0	100.0%	3,882,235	3,882,235

Economic classification				2019/20				2018/19	/19
	Adjusted Appropriation	Shiffing of Funds	Virement	Final Appropriation	Actual Expenditure	Variance	Expenditure as % of final appropriation	Final Appropriation	Actual Expenditure
	R'000	R'000	R'000	R'000	R'000	R'000	8	R'000	R'000
Current payments	4,019,014	0	56,121	4,075,135	4,075,135	0	100.0%	3,798,633	3,798,633
Compensation of employees	3,758,341	0	59,189	3,817,530	3,817,530	0	100.0%	3,541,148	3,541,148
Salaries and wages	3,129,078	0	(68,437)	3,060,641	3,060,641	0	100.0%	2,897,015	2,897,015
Social contributions	629,263	0	127,626	756,889	756,889	0	100.0%	644,133	644,133
Goods and services	260,673	0	(3,068)	257,605	257,605	0	100.0%	257,485	257,485
Administrative fees	2,157	0	428	2,585	2,585	0	100.0%	2,086	2,086
Advertising	250	0	80	330	330	0	100.0%	575	575
Minor assets	2,453	0	1,327	3,780	3,780	0	100.0%	2,240	2,240
Catering: Departmental activities	536	0	(196)	340	340	0	100.0%	312	312
Communication (G&S)	21,156	0	(7,404)	13,752	13,752	0	100.0%	13,592	13,592
Computer services	1,548	0	(1,354)	194	194	0	100.0%	174	174
Consultants: Business and advisory services	66	0	(99)	0	0	0	0.0%	12	12

Economic classification				0019/00				2018/19	/10
				711177					
	Adjusted	Shifting of Eucle	Virement	Final Association	Actual	Variance	Expenditure	Final	Actual
	Appropriation			Appropriation	Expendine		as % or innar appropriation	Appropriation	схрепание
	R'000	R'000	R'000	R'000	R'000	R'000	%	R'000	R'000
Contractors	2,848	0	(1,656)	1,192	1,192	0	1 00.0%	1,130	1,130
Agency and support / outsourced services	Ŝ	0	162	167	167	0	100.0%	81	81
Entertainment	134	0	(44)	66	90	0	1 00.0%	86	86
Fleet services (including government motor transport)	115,973	0	(3,340)	112,633	112,633	0	100.0%	122,466	122,466
Consumable supplies	9,289	0	1,789	11,078	11,078	0	1 00.0%	10,623	10,623
Consumable: Stationery, printing and office supplies	15,304	0	(697)	14,607	14,607	0	100.0%	15,798	15,798
Operating leases	17,485	0	(1,122)	16,363	16,363	0	1 00.0%	14,009	14,009
Property payments	2,577	0	(177)	1,806	1,806	0	1 00.0%	1,884	1,884
Transport provided: Departmental activity	149	0	(58)	6	16	0	100.0%	97	67
Travel and subsistence	56,164	0	4,377	60,541	60,541	0	1 00.0%	57,027	57,027
Training and development	0	0	27	27	27	0	100.0%	35	35
Operating payments	12,406	0	5,623	18,029	18,029	0	100.0%	14,909	14,909
Venues and facilities	173	0	(173)	0	0	0	0.0%	349	349
Transfers and subsidies	19,849	0	5,156	25,005	25,005	0	100.0%	32,596	32,596
Provinces and municipalities	1,289	0	(35)	1,254	1,254	0	100.0%	1,208	1,208
Municipalities	1,289	0	(35)	1,254	1,254	0	100.0%	1,208	1,208
Households	18,560	0	5,191	23,751	23,751	0	100.0%	31,388	31,388
Social benefits	18,560	0	5,106	23,666	23,666	0	100.0%	31,372	31,372
Other transfers to households	0	0	85	85	85	0	100.0%	16	16

Economic classification				2019/20				2018/19	/19
	Adjusted Appropriation	Shifting of Funds	Virement	Final Appropriation	Actual Expenditure	Variance	Expenditure as % of final appropriation	Final Appropriation	Actual Expenditure
	R'000	R'000	R'000	R'000	R'000	R'000	%	R'000	R'000
Payment for capital assets	53,850	0	1,784	55,634	55,634	0	100.0%	51,006	51,006
Machinery and equipment	53,850	0	1,784	55,634	55,634	0	100.0%	51,006	51,006
Transport equipment	44,075	(4,155)	0	39,920	39,920	0	100.0%	38,478	38,478
Other machinery and equipment	9,775	4,155	1,784	15,714	15,714	0	100.0%	12,528	12,528
Total	4,092,713	0	63,061	4,155,774	4,155,774	0	100.0%	3,882,235	3,882,235

4.1 Crime Intelligence Operations									
Economic classification				2019/20				2018/19	/19
	Adjusted	Shifting	Virement	Final	Actual	Variance	Expenditure	Final	Actual
	Appropriation	of Funds		Appropriation	Expenditure		as % of final	Appropriation	Expenditure
							appropriation		
	R'000	R'000	R'000	R'000	R'000	R'000	%	R'000	R'000
Current payments	1,653,355	(1,517)	(23,137)	1,628,701	1,628,701	0	100.0%	1,542,029	1,542,029
Compensation of employees	1,549,445	0	(18,392)	1,531,053	1,531,053	0	100.0%	1,449,145	1,449,145
Goods and services	103,910	(1,517)	(4,745)	97,648	97,648	0	100.0%	92,884	92,884
Transfers and subsidies	7,948	(81)	541	8,408	8,408	0	100.0%	15,323	15,323
Provinces and municipalities	828	(81)	(35)	712	712	0	100.0%	630	630
Households	7,120	0	576	7,696	7,696	0	100.0%	14,693	14,693
Payment for capital assets	28,505	1,598	1,784	31,887	31,887	0	100.0%	33,102	33,102
Machinery and equipment	28,505	1,598	1,784	31,887	31,887	0	100.0%	33,102	33,102
Total	1,689,808	0	(20,812)	1,668,996	1,668,996	0	100.0%	1,590,454	1,590,454

4.2 Intelligence and Information Management									-
Economic classification				2019/20				2018/19	/19
	Adjusted Appropriation	Shiffing of Funds	Virement	Final Appropriation	Actual Expenditure	Variance	Expenditure as % of final appropriation	Final Appropriation	Actual Expenditure
	R'000	R'000	R'000	R'000	R'000	R'000	%	R'000	R'000
Current payments	2,365,659	1,517	79,258	2,446,434	2,446,434	0	100.0%	2,256,604	2,256,604
Compensation of employees	2,208,896	0	77,581	2,286,477	2,286,477	0	100.0%	2,092,003	2,092,003
Goods and services	156,763	1,517	1,677	159,957	159,957	0	100.0%	164,601	164,601
Transfers and subsidies	11,901	81	4,615	16,597	16,597	0	100.0%	17,273	17,273
Provinces and municipalities	461	81	0	542	542	0	100.0%	578	578
Households	11,440	0	4,615	16,055	16,055	0	100.0%	16,695	16,695
Payment for capital assets	25,345	(1,598)	0	23,747	23,747	0	100.0%	17,904	17,904
Machinery and equipment	25,345	(1,598)	0	23,747	23,747	0	100.0%	17,904	17,904
Total	2,402,905	0	83,873	2,486,778	2,486,778	0	100.0%	2,291,781	2,291,781

Detai	Detail per programme 5 - Protection and Security Services	Si								
	Sub programme				2019/20				2018/19	91
		Adjusted Appropriation	Shifting of Funds	Virement	Final Appropriation	Actual Expenditure	Variance	Expenditure as % of final appropriation	Final Appropriation	Actual Expenditure
		R'000	R'000	R'000	R'000	R'000	R'000	%	R'000	R'000
5.1	VIP PROTECTION SERVICES	1,626,478	0	220,880	1,847,358	1,847,358	0	1 00.0%	1,573,373	1,573,373
5.2	STATIC AND MOBILE SECURITY	1,132,575	0	53,053	1,185,628	1,185,628	0	1 00.0%	1,081,415	1,081,415
5.3	GOVERNMENT SECURITY REGULATOR	101,230	0	(25,906)	75,324	75,324	0	1 00.0%	82,224	82,224
5.4	OPERATIONAL SUPPORT	288,625	0	(17,835)	270,790	270,790	0	1 00.0%	263,417	263,417
Total	Total for sub programmes	3,148,908	0	230,192	3,379,100	3,379,100	0	100.0%	3,000,429	3,000,429

4,616 1,144 318 1,930 1,149 725 5,304 6,620 2,791 28 ,251 83,631 ω 2,943,066 2,680,463 2,207,243 473,220 262,603 4 Expenditure R'000 Actual 2018/19 Appropriation 473,220 1,144 318 1,930 1,149 4,616 5,304 2,680,463 ,207,243 262,603 28 725 83,631 ω 6,620 2,943,066 1,251 4 2,791 R'000 Final 100.0% 100.0% 00.0% 00.0% 100.0% 00.0% 00.0% 00.0% 00.0% 00.0% 00.0% 00.00 00.0% 00.0% 00.0% 00.0% 0.0% 00.0% Expenditure as % of final 0.0% 100.0% appropriation \$ Variance ο ο 0 0 ο 0 0 0 0 0 0 0 0 0 0 0 0 0 0 0 R'000 504,513 3,016 1,480 2,366 1,113 4,437 3,402 1,672 82,544 7,700 2,517,673 88 15 0 23 0 6,601 3,283,477 3,022,186 261,291 Expenditure Actual R'000 Appropriation 2,366 1,113 3,402 1,672 3,016 2,517,673 504,513 261,291 1,480 88 4,437 15 0 23 82,544 0 6,601 7,700 3,283,477 3,022,186 2019/20 R'000 Final 2,549 207,922 15,389 402 465 83 608 2,867 (96) 156 Virement 218,353 223,311 (4,958) (422) (2,487) (1,798) ഹ (22) (62) 353 R'000 Shiffing of Funds 0 R'000 510 6,235 3,319 1,064 1,078 4,853 648 2,860 Appropriation 2,798,875 10 22 85 79,677 96 4,052 7,347 3,065,124 489,124 266,249 2,309,751 Adjusted R'000 Consumable: Stationery, printing and Fleet services (including government Consultants: Business and advisory Agency and support / outsourced Catering: Departmental activities nventory: Other supplies Economic classification Communication (G&S) Consumable supplies Social contributions Compensation of employees Salaries and wages Administrative fees Computer services **Operating leases** motor transport) office supplies Entertainment Minor assets Contractors Advertising Goods and services services services Current payments

378 0 1,977 419 8,959 1,075 1,075 7,884 7,884 48,404 48,404 41,658 6,746 251 0 3,000,429 Expenditure 50,021 Actual R'000 2018/19 Appropriation 378 419 8,959 1,075 1,075 7,884 7,884 48,404 48,404 41,658 6,746 0 1,977 0 3,000,429 251 50,021 R'000 Final 100.0% 100.0% 0.0% 00.0% 100.0% 100.0% 0.0% 0.0% 100.0% 00.0% 100.0% 100.0% 00.0% 100.0% 00.0% 100.0% 100.0% appropriation Expenditure as % of final 8 0 0 0 0 0 0 0 0 0 0 0 0 0 0 0 0 0 Variance R'000 318 5,705 I,205 1,205 113 89,918 4,500 89,918 84,439 0 144 327 4,387 5,479 145,459 586 Expenditure 3,379,100 Actual R'000 Appropriation 318 144 586 5,705 1,205 1,205 4,500 4,387 113 89,918 89,918 84,439 5,479 3,379,100 0 145,459 327 2019/20 R'000 Final (307) (4,086) (3,354) 133 (288) (349) (349) 12,127 12,127 12,127 0 230,192 Virement Ξ 56 61 61 R'000 Shifting of Funds (113) 11,520 0 0 0 0 0 0 0 0 0 0 0 113 0 0 (11,520) R'000 625 3,940 194 5,993 1,144 4,849 4,849 60,792 16,999 149,545 1,144 0 ppropriation 88 77,791 167,77 3,148,908 Adjusted R'000 fransport provided: Departmental Other machinery and equipment Other transfers to households raining and development **Fravel and subsistence** Economic classification Operating payments Venues and facilities Transport equipment Property payments Provinces and municipalities Machinery and equipment Social benefits Municipalities Payment for capital assets activity Iransfers and subsidies Households Total

200,292 4,386 612 3,774 36,753 36,753 1,573,373 1,532,234 ,331,942 Expenditure R'000 Actual 2018/19 Appropriation 200,292 4,386 612 3,774 36,753 1,532,234 36,753 1,573,373 1,331,942 R'000 Final 100.0% 100.0% Expenditure as % of final 100.0% 100.0% 100.0% 100.0% 100.0% 00.0% 100.0% appropriation к 0 0 0 0 0 0 0 0 0 Variance R'000 1,092 74,075 74,075 198,954 1,839 747 1,572,490 1,847,358 Expenditure 1,771,444 Actual R'000 Appropriation 198,954 1,839 747 1,092 74,075 74,075 1,771,444 1,572,490 1,847,358 2019/20 R'000 Final 207,293 204,485 2,808 (318) (349) 13,905 13,905 220,880 Э Virement R'000 Shifting of Funds (1,597) (1,597) (453) (453) 2,050 2,050 0 0 0 R'000 197,743 2,610 716 1,894 58,120 58,120 1,565,748 1,368,005 1,626,478 Appropriation Adjusted R'000 Economic classification Compensation of employees Provinces and municipalities Machinery and equipment Goods and services 5.1 VIP Protection Services Payment for capital assets **Iransfers and subsidies** Households Current payments Total

5.2 Static and Mobile Security									
Economic classification				2019/20				2018/19	/19
	Adjusted Appropriation	Shifting of Funds	Virement	Final Appropriation	Actual Expenditure	Variance	Expenditure as % of final appropriation	Final Appropriation	Actual Expenditure
	R'000	R'000	R'000	R'000	R'000	R'000	8	R'000	R'000
Current payments	1,118,862	(880)	53,047	1,171,029	1,171,029	0	100.0%	1,072,248	1,072,248
Compensation of employees	1,078,388	0	56,652	1,135,040	1,135,040	0	100.0%	1,035,312	1,035,312
Goods and services	40,474	(880)	(3,605)	35,989	35,989	0	100.0%	36,936	36,936
Transfers and subsidies	2,654	177	9	3,431	3,431	0	100.0%	3,342	3,342
Provinces and municipalities	253	6	9	265	265	0	100.0%	270	270
Households	2,401	765	0	3,166	3,166	0	100.0%	3,072	3,072
Payment for capital assets	11,059	109	0	11,168	11,168	0	100.0%	5,825	5,825
Machinery and equipment	11,059	109	0	11,168	11,168	0	100.0%	5,825	5,825
Total	1,132,575	0	53,053	1,185,628	1,185,628	0	100.0%	1,081,415	1,081,415

FOR THE YEAR ENDED 31 MARCH 2020 **APPROPRIATION STATEMENT** DEPARTMENT OF POLICE VOTE 23

5,886 79,836 73,950 2,321 82,224 67 37 30 2,321 Expenditure R'000 Actual 2018/19 Appropriation 79,836 73,950 5,886 82,224 2,321 67 37 30 2,321 R'000 Final 100.0% 100.0% 100.0% 100.0% 0.0% 100.0% 100.0% 100.0% 100.0% Expenditure as % of final <u>appropriation</u> к **o** 0 0 ο 0 0 ο 0 0 Variance R'000 6,402 67,148 1,739 1,739 75,324 73,550 35 35 0 Expenditure R'000 Actual Appropriation 73,550 67,148 6,402 35 1,739 1,739 75,324 35 0 2019/20 R'000 Final (22,376) (1,752) 0 0 0 (1,778) (1,778) (25,906) Virement (24,128) R'000 Shifting of Funds 9 ૭ 0 ~ 0 (9) 0 0 0 R'000 97,672 89,524 8,148 3,517 3,517 0 ppropriation 101,230 4 4 **Adjusted** R'000 Economic classification Compensation of employees Provinces and municipalities 5.3 Government Security Regulator Machinery and equipment Goods and services Payment for capital assets **Iransfers and subsidies** Households Current payments Total

5.4 Operational Support									
Economic classification				2019/20				2018/19	/19
	Adjusted	Shiffing	Virement	Final	Actual	Variance	Expenditure	Final	Actual
	Appropriation	of Funds		Appropriation	Expenditure		as % of final appropriation	Appropriation	Expenditure
	R'000	R'000	R'000	R'000	R'000	R'000	%	R'000	R'000
Current payments	282,842	2,471	(17,859)	267,454	267,454	0	100.0%	258,748	258,748
Compensation of employees	262,958	0	(15,450)	247,508	247,508	0	100.0%	239,259	239,259
Goods and services	19,884	2,471	(2,409)	19,946	19,946	0	100.0%	19,489	19,489
Transfers and subsidies	688	(312)	24	400	400	0	100.0%	1,164	1,164
Provinces and municipalities	134	0	24	158	158	0	100.0%	156	156
Households	554	(312)	0	242	242	0	100.0%	1,008	1,008
Payment for capital assets	5,095	(2,159)	0	2,936	2,936	0	100.0%	3,505	3,505
Machinery and equipment	5,095	(2,159)	0	2,936	2,936	0	100.0%	3,505	3,505
Total	288,625	0	(17,835)	270,790	270,790	0	100.0%	263,417	263,417

Detail of transfers and subsidies as per Appropriation Act (after Virement): 1.

Detail of these transactions can be viewed in note 6 to the Annual Financial Statements.

2. Detail of payments for financial assets

Detail of these transactions can be viewed in note 5 to the Annual Financial Statements.

3 Explanations of material variances from Amounts Voted (after Virement):

3.1 Per programme:	Final Appropriation	Actual Expenditure	Variance	Variance as a % of Final Appropriation.
Programme name	R'000	R'000	R'000	%
Administration	20,151,549	19,922,542	229,007	1.14%
Visible Policing	49,793,729	49,748,382	45,347	0.09%
Detective Services	19,347,109	18,867,419	479,690	2.48%
Crime Intelligence	4,155,774	4,155,774	0	0.00%
Protection and Security Services	3,379,100	3,379,100	0	0.00%
Total	96,827,261	96,073,217	754,044	0.78%

3.2 Per economic classification:

Per economic classification:	Final Appropriation	Actual Expenditure	Variance	Variance as a % of Final Appropriation.
	R'000	R'000	R'000	%
Current expenditure				
Compensation of employees	76,357,717	76,357,670	47	0.00%
Goods and services	16,140,899	15,874,460	266,439	1.65%
Transfers and subsidies				
Provinces and municipalities	52,777	52,777	0	0.00%
Departmental agencies and accounts	195,902	195,902	0	0.00%
Households	1,119,516	1,119,516	0	0.00%
Payments for capital assets				
Buildings and other fixed structures	549,874	513,293	36,581	6.65%
Machinery and equipment	2,378,270	1,927,293	450,977	18.96%
Payments for financial assets	32,306	32,306	0	0.00%
Total	96,827,261	96,073,217	754,044	0.78%

Variances on programme per economic classification are in respect of unspent amounts earmarked by National Treasury for implementation of the Criminal Justice System 7-point plan and unspent amounts specifically and exclusively allocated in the Appropriation Act for construction and upgrading of police stations as well as unspent capital amounts that may not be utilised for other purpose or to defray current expenditure respectively.

DEPARTMENT OF POLICE VOTE 23 STATEMENT OF FINANCIAL PERFORMANCE FOR THE YEAR ENDED 31 MARCH 2020

	Note	2019/20	2018/19
		R'000	R'000
REVENUE			
Annual appropriation	1	96,827,261	91,684,161
Departmental revenue	2	601,703	563,149
TOTAL REVENUE		97,428,964	92,247,310
EXPENDITURE			
Current expenditure			
Compensation of employees	3	76,357,670	71,282,392
Goods and services	4	15,874,460	14,836,304
Total current expenditure		92,232,130	86,118,696
Transfers and subsidies			
Transfers and subsidies	6	1,368,195	1,399,766
Total transfers and subsidies		1,368,195	1,399,766
Expenditure for capital assets			
Tangible assets	7	2,440,586	2,894,723
Intangible assets	7	0	2,07 1,7 20
Total expenditure for capital assets		2,440,586	2,894,723
Payments for financial assets	5	32,306	15,557
TOTAL EXPENDITURE		96,073,217	90,428,742
SURPLUS/(DEFICIT) FOR THE YEAR		1,355,747	1,818,568
-			
Reconciliation of Net Surplus/(Deficit) for the year			
Voted funds		754,044	1,255,419
Annual appropriation		754,044	1,255,419
Departmental revenue	12	601,703	563,149
SURPLUS/(DEFICIT) FOR THE YEAR		1,355,747	1,818,568

DEPARTMENT OF POLICE VOTE 23 STATEMENT OF FINANCIAL POSITION AS AT 31 MARCH 2020

	Note	2019/20 R'000	2018/19 R'000
ASSETS			
Current assets		850,832	1,353,648
Cash and cash equivalents	8	587,555	1,107,398
Prepayments and advances	9	48,268	48,139
Receivables	10	215,009	198,111
Non-current assets		226,459	223,159
Receivables	10	226,459	223,159
TOTAL ASSETS		1,077,291	1,576,807
LIABILITIES			
Current liabilities		806,766	1,301,866
Voted funds to be surrendered to the Revenue Fund	11	754,044	1,255,419
Departmental revenue to be surrendered to the Revenue Fund	12	0	80
Payables	14	52,722	46,367
TOTAL LIABILITIES		806,766	1,301,866
TOTAL LIABILITIES NET ASSETS		270,525	274,941
TOTAL LIABILITIES NET ASSETS Represented by:			
NET ASSETS			

DEPARTMENT OF POLICE VOTE 23 STATEMENT OF CHANGE IN NET ASSETS FOR THE YEAR ENDED 31 MARCH 2020

	Note	2019/20	2018/19
		R'000	R'000
Recoverable revenue			
Opening balance		274,941	252,912
Transfers:		(4,416)	22,029
Irrecoverable amounts written off	5.3	(21,063)	(6,042)
Debts revised	10.5	(20,093)	(8,640)
Debts recovered (included in departmental receipts)		(121,658)	(17,286)
Debts raised		158,398	53,997
Closing balance		270,525	274,941

DEPARTMENT OF POLICE VOTE 23 **CASHFLOW STATEMENT** FOR THE YEAR ENDED 31 MARCH 2020

	Note	2019/20 R'000	2018/19 R'000
CASH FLOWS FROM OPERATING ACTIVITIES			
Receipts		97,343,428	92,161,079
Annual appropriated funds received	1.1	96,827,261	91,684,161
Departmental revenue received	2	514,412	475,585
Interest received	2.3	1,755	1,333
Net (increase)/decrease in working capital		(10,672)	(16,094)
Surrendered to Revenue Fund	11&12	(1,857,202)	(719,528)
Current payments		(92,232,130)	(86,118,696)
Payments for financial assets		(32,306)	(15,557)
Transfers and subsidies paid		(1,368,195)	(1,399,766)
Net cash flow available from operating activities	15	1,842,923	3,891,438
CASH FLOWS FROM INVESTING ACTIVITIES			
Payments for capital assets	7	(2,440,586)	(2,894,723)
Proceeds from sale of capital assets	2.4	85,536	86,231
(Increase)/decrease in non-current receivables		(3,300)	0
Net cash flows from investing activities		(2,358,350)	(2,808,492)
CASH FLOWS FROM FINANCING ACTIVITIES			
Increase/(decrease) in net assets		(4,416)	22,029
Net cash flows from financing activities		(4,416)	22,029
Net increase/(decrease) in cash and cash equivalents		(519,843)	1,104,975
Cash and cash equivalents at beginning of period		1,107,398	2,423
Cash and cash equivalents at end of period	16	587,555	1,107,398

DEPARTMENT OF POLICE VOTE 23 ACCOUNTING POLICIES FOR THE YEAR ENDED 31 MARCH 2020

PART A: ACCOUNTING POLICIES

The financial statements have been prepared in accordance with the following policies, which have been applied consistently in all material aspects, unless otherwise indicated. Management has concluded that the financial statements present fairly the department's primary and secondary information.

The historical cost convention has been used, except where otherwise indicated. Management has used assessments and estimates in preparing the annual financial statements. These are based on the best information available at the time of preparation.

Where appropriate and meaningful, additional information has been disclosed to enhance the usefulness of the financial statements and to comply with the statutory requirements of the Public Finance Management Act (PFMA), Act 1 of 1999 (as amended by Act 29 of 1999), and the Treasury Regulations issued in terms of the PFMA and the annual Division of Revenue Act.

1. Basis of preparation

The financial statements have been prepared in accordance with the Modified Cash Standard.

2. Going concern

The financial statements have been prepared on a going concern basis.

3. Presentation currency

Amounts have been presented in the currency of the South African Rand (R) which is also the functional currency of the department.

4. Rounding

Unless otherwise stated financial figures have been rounded to the nearest one thousand Rand (R'000).

5. Prior period comparative information

Prior period comparative information has been presented in the current year's financial statements. Where necessary figures included in the prior period financial statements have been reclassified to ensure that the format in which the information is presented is consistent with the format of the current year's financial statements.

6. Current year comparison with budget

A comparison between the approved, final budget and actual amounts for each programme and economic classification is included in the appropriation statement.

7. Revenue

7.1 Appropriated funds

Appropriated funds comprises of departmental allocations as well as direct charges against the revenue fund (i.e. statutory appropriation).

Appropriated funds are recognised in the statement of financial performance on the date the appropriation becomes effective. Adjustments made in terms of the adjustments budget process are recognised in the statement of financial performance on the date the adjustments become effective.

The net amount of any appropriated funds due to / from the relevant revenue fund at the reporting date is recognised as a payable / receivable in the statement of financial position.



7.2 Departmental revenue

Departmental revenue is recognised in the statement of financial performance when received and is subsequently paid into the relevant revenue fund, unless stated otherwise.

Any amount owing to the relevant revenue fund at the reporting date is recognised as a payable in the statement of financial position.

7.3 Accrued departmental revenue

Accruals in respect of departmental revenue (excluding tax revenue) are recorded in the notes to the financial statements when:

- it is probable that the economic benefits or service potential associated with the transaction will flow to the department; and
- » the amount of revenue can be measured reliably.

The accrued revenue is measured at the fair value of the consideration receivable.

Accrued tax revenue (and related interest and / penalties) is measured at amounts receivable from collecting agents.

Write-offs are made according to the department's debt write-off policy.

8 Expenditure

8.1 Compensation of employees

8.1.1 Salaries and wages

Salaries and wages are recognised in the statement of financial performance on the date of payment.

8.1.2 Social contributions

Social contributions made by the department in respect of current employees are recognised in the statement of financial performance on the date of payment.

Social contributions made by the department in respect of ex-employees are classified as transfers to households in the statement of financial performance on the date of payment.

8.2 Other expenditure

Other expenditure (such as goods and services, transfers and subsidies and payments for capital assets) is recognised in the statement of financial performance on the date of payment. The expense is classified as a capital expense if the total consideration paid is more than the capitalisation threshold.

8.3 Accruals and payables not recognised

Accruals and payables not recognised are recorded in the notes to the financial statements at cost at the reporting date.

8.4 Leases

8.4.1 Operating leases

Operating lease payments made during the reporting period are recognised as current expenditure in the statement of financial performance on the date of payment. The operating lease commitments are recorded in the notes to the financial statements.

DEPARTMENT OF POLICE VOTE 23 ACCOUNTING POLICIES FOR THE YEAR ENDED 31 MARCH 2020

8.4.2 Finance leases

Finance lease payments made during the reporting period are recognised as capital expenditure in the statement of financial performance on the date of payment.

The finance lease commitments are recorded in the notes to the financial statements and are not apportioned between the capital and interest portions.

Finance lease assets acquired at the end of the lease term are recorded and measured at the lower of:

- » cost, being the fair value of the asset; or
- » the sum of the minimum lease payments made, including any payments made to acquire ownership at the end of the lease term, excluding interest.

9. Aid assistance

9.1 Aid assistance received

Aid assistance received in cash is recognised in the statement of financial performance when received. In-kind aid assistance is recorded in the notes to the financial statements on the date of receipt and is measured at fair value.

Aid assistance not spent for the intended purpose and any unutilised funds from aid assistance that are required to be refunded to the donor are recognised as a payable in the statement of financial position.

10. Cash and cash equivalents

Cash and cash equivalents are stated at cost in the statement of financial position.

Bank overdrafts are shown separately on the face of the statement of financial position as a current liability.

For the purposes of the cash flow statement, cash and cash equivalents comprise cash on hand, deposits held, other short-term highly liquid investments and bank overdrafts.

11. Prepayments and advances

Prepayments and advances are recognised in the statement of financial position when the department receives or disburses the cash.

Prepayments and advances are initially and subsequently measured at cost.

12. Receivables

Receivables are recognised in the statement of financial position at cost plus accrued interest, where interest is charged, less amounts already settled or written-off.

Write-offs are made according to the department's write-off policy.

13. Impairment of financial assets.

Where there is an indication of impairment of a financial asset, an estimation of the reduction in the recorded carrying value, to reflect the best estimate of the amount of the future economic benefits expected to be received from that asset, is recorded in the notes to the financial statements.



14. Payables

Payables recognised in the statement of financial position are recognised at cost.

15. Capital assets

15.1 Immovable capital assets

Immovable assets reflected in the asset register of the department are recorded in the notes to the financial statements at cost or fair value where the cost cannot be determined reliably. Immovable assets acquired in a non-exchange transaction are recorded at fair value at the date of acquisition. Immovable assets are subsequently carried in the asset register at cost and are not currently subject to depreciation or impairment.

Subsequent expenditure of a capital nature forms part of the cost of the existing asset when ready for use. Additional information on immovable assets not reflected in the assets register is provided in the notes to financial statements

15.2 Movable capital assets

Movable capital assets

Movable capital assets are initially recorded in the notes to the financial statements at cost. Movable capital assets acquired through a non-exchange transaction is measured at fair value as at the date of acquisition.

Where the cost of movable capital assets cannot be determined reliably, the movable capital assets are measured at fair value and where fair value cannot be determined; the movable assets are measured at R1.

All assets acquired prior to 1 April 2002 (or a later date as approved by the OAG) may be recorded at R1. Movable capital assets are subsequently carried at cost and are not subject to depreciation or impairment.

Subsequent expenditure that is of a capital nature forms part of the cost of the existing asset when ready for use.

15.3 Intangible assets

Intangible assets are initially recorded in the notes to the financial statements at cost. Intangible assets acquired through a non-exchange transaction are measured at fair value as at the date of acquisition.

Internally generated intangible assets are recorded in the notes to the financial statements when the department commences the development phase of the project.

Where the cost of intangible assets cannot be determined reliably, the intangible capital assets are measured at fair value and where fair value cannot be determined; the intangible assets are measured at R1.

All assets acquired prior to 1 April 2002 (or a later date as approved by the OAG) may be recorded at R1. Intangible assets are subsequently carried at cost and are not subject to depreciation or impairment.

Subsequent expenditure of a capital nature forms part of the cost of the existing asset when ready for use.

15.4 Project Costs: Work-in-progress

Expenditure of a capital nature is initially recognised in the statement of financial performance at cost when paid.

DEPARTMENT OF POLICE VOTE 23 ACCOUNTING POLICIES FOR THE YEAR ENDED 31 MARCH 2020

Amounts paid towards capital projects are separated from the amounts recognised and accumulated in workin-progress until the underlying asset is ready for use. Once ready for use, the total accumulated payments are recorded in an asset register. Subsequent payments to complete the project are added to the capital asset in the asset register.

Where the department is not the custodian of the completed project asset, the asset is transferred to the custodian subsequent to completion.

16. Provisions and Contingents

16.1 Provisions

Provisions are recorded in the notes to the financial statements when there is a present legal or constructive obligation to forfeit economic benefits as a result of events in the past and it is probable that an outflow of resources embodying economic benefits or service potential will be required to settle the obligation and a reliable estimate of the obligation can be made. The provision is measured as the best estimate of the funds required to settle the present obligation at the reporting date.

16.2 Contingents liabilities

Contingent liabilities are recorded in the notes to the financial statements when there is a possible obligation that arises from past events, and whose existence will be confirmed only by the occurrence or non-occurrence of one or more uncertain future events not within the control of the department or when there is a present obligation that is not recognised because it is not probable that an outflow of resources will be required to settle the obligation or the amount of the obligation cannot be measured reliably.

16.3 Contingent assets

Contingent assets are recorded in the notes to the financial statements when a possible asset arises from past events, and whose existence will be confirmed by the occurrence or non-occurrence of one or more uncertain future events not within the control of the department.

16.4 Capital Commitments

Capital commitments are recorded at cost in the notes to the financial statements.

17. Unauthorised expenditure

Unauthorised expenditure is recognised in the statement of financial position until such time as the expenditure is either:

- » approved by Parliament or the Provincial Legislature with funding and the related funds are received; or
- » approved by Parliament or the Provincial Legislature without funding and is written off against the appropriation in the statement of financial performance; or
- » transferred to receivables for recovery.

Unauthorised expenditure is measured at the amount of the confirmed unauthorised expenditure.

18. Fruitless and wasteful expenditure

Fruitless and wasteful expenditure is recorded in the notes to the financial statements when confirmed. The amount recorded is equal to the total value of the fruitless and or wasteful expenditure incurred.

Fruitless and wasteful expenditure is removed from the notes to the financial statements when it is resolved or transferred to receivables or written off.



Fruitless and wasteful expenditure receivables are measured at the amount that is expected to be recoverable and are de-recognised when settled or subsequently written-off as irrecoverable.

19. Irregular expenditure

Irregular expenditure is recorded in the notes to the financial statements when confirmed. The amount recorded is equal to the value of the irregular expenditure incurred unless it is impracticable to determine, in which case reasons therefor are provided in the note.

Irregular expenditure is removed from the note when it is either condoned by the relevant authority, transferred to receivables for recovery, not condoned and removed or written-off.

Irregular expenditure receivables are measured at the amount that is expected to be recoverable and are derecognised when settled or subsequently written-off as irrecoverable.

20. Changes in accounting policies, accounting estimates and errors

Changes in accounting estimates are applied prospectively in accordance with MCS requirements.

Correction of errors is applied retrospectively in the period in which the error has occurred in accordance with MCS requirements, except to the extent that it is impracticable to determine the period-specific effects or the cumulative effect of the error. In such cases the department shall restate the opening balances of assets, liabilities and net assets for the earliest period for which retrospective restatement is practicable.

21. Events after the reporting date

Events after the reporting date that are classified as adjusting events have been accounted for in the financial statements. The events after the reporting date that are classified as non-adjusting events after the reporting date have been disclosed in the notes to the financial statements.

22. Recoverable revenue

Amounts are recognised as recoverable revenue when a payment made in a previous financial year becomes recoverable from a debtor in the current financial year. Amounts are either transferred to the National/Provincial Revenue Fund when recovered or are transferred to the statement of financial performance when written-off.

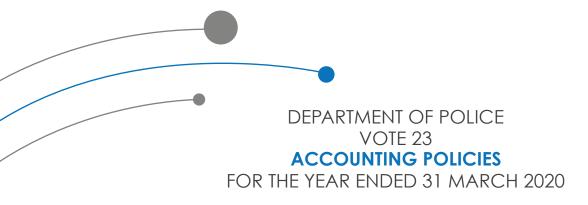
23. Related party transactions

Related party transactions within the Minister/MEC's portfolio are recorded in the notes to the financial statements when the transaction is not at arm's length.

The number of individuals and the full compensation of key management personnel is recorded in the notes to the financial statements.

24. Inventories (Effective from date determined in a Treasury Instruction)

At the date of acquisition, inventories are recognised at cost in the statement of financial performance.



Where inventories are acquired as part of a non-exchange transaction, the inventories are measured at fair value as at the date of acquisition.

Inventories are subsequently measured at the lower of cost and net realisable value or where intended for distribution (or consumed in the production of goods for distribution) at no or a nominal charge, the lower of cost and current replacement value.

The cost of inventories is assigned by using the weighted average cost basis.

25. Employee benefits

The value of each major class of employee benefit obligation (accruals, payables not recognised and provisions) is disclosed in the Employee benefits note.

1. Annual Appropriation

2.

1.1	Annual Appropriation		2019/20			3/19
		Final Appropriation	Actual Funds Received	Funds not requested/ not received	Final Appropriation	Appropriation Received
	Programmes	R'000	R'000	R'000	R'000	R'000
	Administration	20,151,549	20,151,549	0	18,723,241	18,723,241
	Visible Policing	49,793,729	49,793,729	0	47,118,958	47,118,958
	Detective Services	19,347,109	19,347,109	0	18,959,298	18,959,298
	Crime Intelligence	4,155,774	4,155,774	0	3,882,235	3,882,235
	Protection and Security Services	3,379,100	3,379,100	0	3,000,429	3,000,429
	Total	96,827,261	96,827,261	0	91,684,161	91,684,161
Depa	rtmental revenue			Note	2019/20	2018/19
					R'000	R'000
	Sales of goods and services other than	capital assets		2.1	331,208	329,367
	Fines, penalties and forfeits			2.2	43,394	6,732
	Interest, dividends and rent on land			2.3	1,755	1,333
	Sales of capital assets			2.4	85,536	86,231
	Transactions in financial assets and liab	pilities		2.5	139,810	139,486
	Departmental revenue collected				601,703	563,149
2.1	Sales of goods and services other than	capital assets		2		
	Sales of goods and services produced	by the departme	ent		325,990	318,863
	Administrative fees				33,906	31,904
	Other sales				292,084	286,959
	Sales of scrap, waste and other used c	current goods			5,218	10,504
	Total				331,208	329,367
2.2	Fines, penalties and forfeits			2		
	Fines				216	259
	Forfeits				43,178	6,473
	Total				43,394	6,732
2.3	Interest, dividends and rent on land			2		
	Interest				1,755	1,333

		Note	2019/20	2018/19
			R'000	R'000
2.4	Sale of capital assets	2		
	Tangible assets		85,536	86,231
	Machinery and equipment	30.2	85,530	86,226
	Biological assets	30.2	6	5
	Total		85,536	86,231
2.5	Transactions in financial assets and liabilities	2		
	Stale cheques written back		4,244	4,452
	Other Receipts including Recoverable Revenue		135,566	135,034
	Total		139,810	139,486
Com	pensation of employees			
3.1	Salaries and wages			
	Basic salary		49,415,546	46,121,112
	Performance award		28,134	33,921
	Service Based		207,561	260,404
	Compensative/circumstantial		1,970,766	1,707,317
	Other non-pensionable allowances		8,366,738	7,950,533
	Total		59,988,745	56,073,287
3.2	Social contributions			
	Employer contributions			
	Pension		7,696,978	7,208,308
	Medical		8,658,407	7,988,884
	Official unions and associations		13,540	11,913
	Total		16,368,925	15,209,105
	Total compensation of employees		76,357,670	71,282,392
	Average number of employees		189,518	190,144

3.

4.

	Note	2019/20	2018/19
oods and services		R'000	R'000
Administrative fees		78,622	63,73
Advertising		16,220	22,55
Minor assets	4.1	159,703	218,39
Bursaries (employees)		9,493	11,40
Catering		24,322	33,85
Communication		444,486	465,14
Computer services	4.2	2,782,611	1,733,55
Consultants: Business and advisory services		14,617	19,82
Infrastructure and planning services		0	5
Laboratory services		327	4,14
Legal services		383,122	344,47
Contractors		308,882	378,88
Agency and support/outsourced services		464,636	426,18
Entertainment		626	64
Audit cost - external	4.3	45,117	39,77
Fleet services		4,225,122	4,549,56
Inventory	4.4	231,993	251,92
Consumables	4.5	769,479	692,55
Operating leases		3,092,874	2,943,3
Property payments	4.6	1,367,141	1,254,69
Transport provided as part of the departmental activities		1,148	1,35
Travel and subsistence	4.7	1,292,247	1,177,76
Venues and facilities		16,923	31,47
Training and development		18,820	25,04
Other operating expenditure	4.8	125,929	146,00
Total		15,874,460	14,836,30

The year on year increase in administrative fees are as a result of an increased number of fuel transactions processed and in relation to computer service due to more payments in respect of service level agreements with SITA during the year.

4.1	Minor Assets 4		
	Tangible assets	159,703	218,394
	Machinery and equipment	159,703	218,394
4.2	Computer services 4		
	SITA computer services	1,807,213	1,069,356
	External computer service providers	975,398	664,195
	Total	2,782,611	1,733,551

Detail note 4 continued

	Delai note 4 commoed			
		Note	2019/20	2018/19
			R'000	R'000
4.3	Audit cost - External	4		
	Regularity audits		43,255	33,637
	Investigations		1,862	6,139
	Total		45,117	39,776
4.4	Inventory	4		
	Clothing material and accessories		163,807	218,142
	Other supplies	4.4.1	68,186	33,782
	Total		231,993	251,924
4.4.1	Other Supplies			
	Ammunition and security supplies		68,186	33,782
	Total		68,186	33,782
4.5	Consumables	4		
	Consumable supplies		454,316	361,121
	Uniform and clothing		85,677	121,198
	Household supplies		79,275	70,508
	Building material and supplies		22,540	24,155
	Communication accessories		58	62
	Other consumables		266,766	145,198
	Stationery, printing and office supplies	l	315,163	331,434
	Total		769,479	692,555
4.6	Property payments	4		
	Municipal services		1,271,181	1,156,822
	Property management fees		63,545	57,763
	Other		32,415	40,108
	Total		1,367,141	1,254,693
4.7	Travel and subsistence	4		
	Local		1,201,858	1,071,656
	Foreign		90,389	106,107
	Total	- -	1,292,247	1,177,763
4.8	Other operating expenditure	4		
	Professional bodies, membership and subscription fees		12,288	10,203
	Resettlement costs		55,530	56,430
	Other		58,111	79,371
	Total	-	125,929	146,004

DEPARTMENT OF POLICE VOTE 23

NOTES TO THE ANNUAL FINANCIAL STATEMENTS

FOR THE YEAR ENDED 31 MARCH 2020

				Note	2019/20	2018/19
					R'000	R'000
5.	Payn	nents for financial	assets			
		Material losses	through criminal conduct		0	0
		Theft			0	0
		Other materia	al losses	5.1	0	0
		Other material	losses written off	5.2	634	4,200
		Debts written o	ff	5.3	31,672	11,357
		Total			32,306	15,557
	5.1	Other material	losses			
		Nature of other	material losses	5		
		Incident	Disciplinary Steps taken/ Criminal proceedings			
		Total			0	0
	5.2	Other material	losses written off	5		
		Nature of losses	5			
		Advances			34	22
		Cash : Cashier			0	6
		Erroneous payr	nents		541	0
		Fraud			59	4,171
		Counterfeit mo	ney		0	1
		Total			634	4,200

A criminal investigation with regards to fraudulent transaction relating to money forfeited to the state not deposited at the bank (money stolen and fake deposit slip created) was instituted. The incident was reported in 2006, recovery processes not instituted timely until the loss prescribed and written off.

5.3	Debts written off			
	Nature of debts written off			
	Recoverable revenue written off			
	Salary related debt	5	17,839	3,454
	Property related debt		3,135	2,529
	Admin related debt		45	39
	Fruitless and Wasteful		44	20
	Total	-	21,063	6,042
	Other debt written off			
	Salary related debt		10,560	5,086
	Property related debt		(81)	220
	Admin related debt		65	9
	Fruitless and Wasteful		65	0
	Total	-	10,609	5,315
		-		
	Total debt written off		31,672	11,357

405

SOUTH AFRICAN POLICE SERVICE | ANNUAL REPORT 2019/2020

DEPARTMENT OF POLICE VOTE 23 NOTES TO THE ANNUAL FINANCIAL STATEMENTS

FOR THE YEAR ENDED 31 MARCH 2020

			Note	2019/20	2018/19
				R'000	R'000
6.	Trans	fers and subsidies			
		Provinces and municipalities		52,777	49,466
		Departmental agencies and accounts		195,902	176,847
		Non-profit institutions		0	1,000
		Households		1,119,516	1,172,453
		Total		1,368,195	1,399,766
	6.1	Provinces and municipalities	6		
		Fines and penalties		45	199
		Vehicle licences		52,732	49,267
		Total		52,777	49,466
	6.2	Departmental agencies and accounts	6		
		Safety and Security Sector Education & Training Authority		52,851	45,628
		Civilian Secretariat		143,051	131,219
		Total		195,902	176,847
	6.3	Non - Profit Institutions	6		
		Donations and Gifts NPI		0	1,000
		Total		0	1,000
	6.4	Households			
		Employee social benefit	6	484,142	601,081
		Claims against the State (Households)		582,903	527,018
		Medical expenses detainees		52,471	44,354
		Total		1,119,516	1,172,453
7	Expe	nditure for capital assets			
		Tangible assets		2,440,586	2,894,723
		Buildings and other fixed structures	32.1	513,293	686,300
		Machinery and equipment	30.1	1,927,293	2,201,397
		Biological assets	30.1	0	7,026
		Intangible assets	[0	0
		Software	31.1	0	0
		Total		2,440,586	2,894,723

SOUTH AFRICAN POLICE SERVICE | ANNUAL REPORT 2019/2020

Detail note 7 continued

8.

7.1 Analysis of funds utilised to acquire capital assets - 2019/20

	Voted Funds	Aid assistance	Iotal
	R'000	R'000	R'000
Tangible assets	2,440,586	0	2,440,586
Buildings and other fixed structures	513,293	0	513,293
Machinery and equipment	1,927,293	0	1,927,293
Biological assets	0	0	0
Intangible assets	0	0	0
Software	0	0	0
Total	2,440,586	0	2,440,586

Voted

Aid

Total

7.2 Analysis of funds utilised to acquire capital assets - 2018/19

		Funds	assistance	
		R'000	R'000	R'000
	Tangible assets	2,894,723	0	2,894,723
	Buildings and other fixed structures	686,300	0	686,300
	Machinery and equipment	2,201,397	0	2,201,397
	Biological assets	7,026	0	7,026
	Intangible assets	0	0	0
	Software	0	0	0
	Total	2,894,723	0	2,894,723
7.3	Finance lease expenditure included in Expenditure for capital assets	Note	2019/20	2018/19
	Tangible assets		R'000	R'000
	Machinery and equipment		186,610	164,701
	Total		186,610	164,701
Cash	and cash equivalents			
	Consolidated Paymaster General Account		572,133	1,091,957
	Cash on hand		15,032	14,314
	Cash with commercial banks (Local)	_	390	1,127
	Total		587,555	1,107,398

9.	Prepayments and advances	Note	2019/20	2018/19
			R'000	R'000
	Staff advances		38	171
	Travel and subsistence		37,462	43,269
	Advances paid (Not expensed)	9.1	10,768	4,699
	Total		48,268	48,139

		Note	Balance as at 1 April 2019	Less: Amount expensed in current year	Add/Less: Other	Add: Current Year advances	Balance as at 31 March 2020
9.1	Advances paid (Not expensed)	9	R'000	R'000	R'000	R'000	R'000
	National departments		2,488	9,823	1,135	14,061	5,591
	Provincial departments		0	0	0	0	0
	Public entities		0	0	0	0	0
	Other institutions		2,211	48,318	13,667	64,951	5,177
	Total		4,699	58,141	14,802	79,012	10,768

The total amount of R14,802 million under Add/Less:Other represent advances returned, advances not used, advances written off and advances recovered.

	Note	Balance as at 1 April 2018	Less: Amount expensed in current year	Add/Less: Other	Add: Current Year advances	Balance as at 31 March 2019
Advances paid (Not expensed)	10	R'000	R'000	R'000	R'000	R'000
National departments		4,774	34,773	2,221	34,708	2,488
Provincial departments		0	0	0	0	0
Public entities		0	0	0	0	0
Other institutions		2,859	46,879	12,759	58,990	2,211
Total		7,633	81,652	14,980	93,698	4,699

10. Receivables Note 2019/20 2018/19 Current Non-current Total Current Non-current Total R'000 R'000 R'000 R'000 R'000 R'000 Claims 10.1 107,108 0 107,108 79,634 0 79,634 recoverable **ANNEXURE 2** Staff debt 10.2 91,829 222,073 313,902 104,567 219,224 323,791 Fruitless and 10.3 423 20 443 153 0 153 wasteful expenditure Other debtors 10.4 15,649 4,366 20,015 13,757 3,935 17,692 215,009 223,159 421,270 Total 226,459 441,468 198,111

		Note	2019/20	2018/19
10.1	Claims recoverable		R'000	R'000
	National departments	10	97,066	53,912
	Provincial departments		9,412	25,408
	Public entities		630	314
	Total		107,108	79,634
10.2	Staff debt			
	Salary related debt	10	282,335	290,827
	Administration related debt		13,225	15,020
	Inventory/property related debt		18,342	17,944
	Total		313,902	323,791
10.3	Fruitless and wasteful expenditure			
	Opening balance	10	153	193
	Less amounts recovered		(106)	(154
	Less amounts written off		(109)	(20
	Transfers from note 24 Fruitless and Wasteful expenditure		505	134
	Total		443	153
10.4	Other receivables			
	Administration related debt	10	1,185	1,810
	Salary related debt		5,292	3,450
	Inventory/property related debt		13,538	12,432
	Total		20,015	17,692
10.5	Debts revised			
	Capital increase		3,442	4,942
	Capital decrease		(23,489)	(13,539)
	Interest correction		(46)	(43)
	Total		(20,093)	(8,640)

			Note	2019/20	2018/19
			Noic	R'000	R'000
11.	Votec	funds to be surrendered to the Revenue Fund			
		Opening balance		1,255,419	156,080
		Transfer from statement of financial performance		754,044	1,255,419
		Paid during the year		(1,255,419)	(156,080)
		Closing balance		754,044	1,255,419
12.	Depa	rtmental revenue to be surrendered to the Revenue Fund			
		Opening balance		80	379
		Transfer from statement of financial performance		601,703	563,149
		Paid during the year		(601,783)	(563,448)
		Closing balance		0	80
13.	Bank	Overdraft			
	Conse	blidated Paymaster General Account		0	0
	Total			0	0
14.	Payal	bles – current			
		Clearing accounts	14.1	1,042	1,367
		Other payables	14.2	51,680	45,000
		Total		52,722	46,367
	14.1	Clearing accounts	14		
		Description			
		Salary deductions to be paid over to institutions		1,042	1,367
		Total		1,042	1,367
	14.2	Other payables	14		
		External receivables		7,122	39,318
		Debt related payables		2,346	2,244
		Government Employees Housing Scheme (GEHS)		41,181	2,596
		Service Terminations		1,031	842
		Total		51,680	45,000

Included in the amount reflected in the GEHS are amounts claimed from the savings facility. The amounts are already paid to employees and must be cleared with journals.

410

SOUTH AFRICAN POLICE SERVICE | ANNUAL REPORT 2019/2020

DEPARTMENT OF POLICE VOTE 23 NOTES TO THE ANNUAL FINANCIAL STATEMENTS

FOR THE YEAR ENDED 31 MARCH 2020

			Note	2019/20	2018/19
				R'000	R'000
15.	Net cash flow available from operating activ	vities			
	Net surplus/(deficit) as per Statemen	t of Financial Performan	ce	1,355,747	1,818,568
	Add back non cash/cash movemen	ts not deemed operatir	ng activities	487,176	2,072,870
	(Increase)/decrease in receivables –	current		(16,898)	(38,949)
	(Increase)/decrease in prepayments	and advances		(129)	(1,941)
	Increase/(decrease) in payables – cu	urrent		6,355	24,796
	Proceeds from sale of capital assets			(85,536)	(86,231)
	Expenditure on capital assets			2,440,586	2,894,723
	Surrenders to Revenue Fund			(1,857,202)	(719,528)
	Surrenders to RDP Fund/Donor			0	0
	Net cash flow generated by operatin	g activities		1,842,923	3,891,438
16.	Reconciliation of cash and cash equivalents	s for cash flow purposes			
	Consolidated Paymaster General ac	count		572,133	1,091,957
	Cash on hand			15,032	14,314
	Cash with commercial banks			390	1,127
	Total			587,555	1,107,398
17.	Contingent liabilities				
	Liable to	Nature			
	Housing loan guarantees	Employees	ANNEXURE 1	546	780
	Claims against the department	Private parties	ANNEXURE 5	6,437,240	5,690,737
	Other departments (unconfirmed balances)		ANNEXURE 3	1,002,735	768,909
	Total		-	7,440,521	6,460,426
18.	Capital Commitments				
	Transport assets			10,368	50,175
	Computer equipment			828	693
	Furniture and office equipment			1,487	650
	Other machinery and equipment			31,841	30,253
	Non-residential buildings		_	84,548	53,412
	Total Commitments			129,072	135,183

				2019/20	2018/19
19. Accru 19.1	uals and payables not recognised Accruals			R'000	R'000
17.1	Listed by economic classification	30 Days	30+ Days	Total	Total
	Goods and services	427,291	10,531	437,822	619,771
	Transfers and subsidies	37,002	25,067	62,069	64,521
	Capital assets	16,029	0	16,029	28,921
	Other	3,810	3	3,813	3,429
	Total	484,132	35,601	519,733	716,642
				2019/20	2018/19
	Listed by programme level			R'000	R'000
	Administration			190,046	387,862
	Visible Policing			271,222	240,417
	Detective Services			40,532	52,219
	Crime Intelligence			10,113	11,280
	Protection and Security Services			7,820	24,864
	Total		-	519,733	716,642
19.2	Payables not recognised		1	2019/20	2018/19
	Listed by economic classification	30 Days	30+ Days	Total	Total
	Goods and services	368,327	10,492	378,819	186,796
	Transfers and subsidies	4,217	414	4,631	27,503
	Court Hart and the			4 499	
	Capital assets	3,935	467	4,402	3,466
	Capital assets Other	3,935 50	467 0	4,402	3,466
	Other	50	0	50	0
	Other	50	0	50 387,902	0 217,765
	Other - Total -	50	0	50 387,902 2019/20	0 217,765 2018/19
	Other Total	50	0	50 387,902 2019/20 R'000	0 217,765 2018/19 R'000
	Other Total Listed by programme level Administration	50	0	50 387,902 2019/20 R'000 343,473	0 217,765 2018/19 R'000 168,878
	Other Total Listed by programme level Administration Visible Policing	50	0	50 387,902 2019/20 R'000 343,473 30,918	0 217,765 2018/19 R'000 168,878 30,806
	Other Total Listed by programme level Administration Visible Policing Detective Services	50	0	50 387,902 2019/20 R'000 343,473 30,918 11,271	0 217,765 2018/19 R'000 168,878 30,806 14,137
	Other Total Listed by programme level Administration Visible Policing Detective Services Crime Intelligence	50	0	50 387,902 2019/20 R'000 343,473 30,918 11,271 1,163	0 217,765 2018/19 R'000 168,878 30,806 14,137 1,440
	Other Total Listed by programme level Administration Visible Policing Detective Services Crime Intelligence Protection and Security Services	50	0	50 387,902 2019/20 R'000 343,473 30,918 11,271 1,163 1,077	0 217,765 2018/19 R'000 168,878 30,806 14,137 1,440 2,504

Confirmed balances with departmentsANNEXURE 3316,028232,612Confirmed balances with other government entities240,65848,482Total556,686281,094

2019/20 2018/19 20. Employee benefits R'000 R'000 Leave entitlement 3,113,567 2,711,069 Service bonus (Thirteenth cheque) 2,159,365 2,011,427 Capped leave commitments 4,364,409 4,627,908 Long Service Awards 205,263 22,020 Total 9,842,604 9,372,424

Negative Leave totals amounting to R104 million that represents the current leave cycle pro-rata leave credits

21. Lease Commitments

21.1 Operating leases expenditure

	Machinery and equipment	Total
2019/20	R'000	R'000
Not later than 1 year	105,381	105,381
Later than 1 year and not later than 5 years	84,295	84,295
Later than five years	0	0
Total lease commitments	189,676	189,676

Amounts disclosed as operating leases relate to photocopy machines

	Machinery and equipment	Total
2018/19	R'000	R'000
Not later than 1 year	106,646	106,646
Later than 1 year and not later than 5 years	72,084	72,084
Later than five years	0	0
Total lease commitments	178,730	178,730

21.2 Finance leases expenditure

	Machinery and equipment	Total
2019/20	R'000	R'000
Not later than 1 year	64,538	64,538
Later than 1 year and not later than 5 years	2,189	2,189
Later than five years	0	0
Total lease commitments	66,727	66,727

Amounts disclosed as finance leases relate to cell phones.

			Machinery and equipment	Total
		2018/19	R'000	R'000
		Not later than 1 year	159,160	159,160
		Later than 1 year and not later than 5 years	54,021	54,021
		Later than five years	0	0
		Total lease commitments	213,181	213,181
			2019/20	2018/19
22.	Accru	ed departmental revenue	R'000	R'000
		Sales of goods and services other than capital assets	126	518
		Fines, penalties and forfeits	20	47
		Interest, dividends and rent on land	0	0
		Sale of capital assets	3	1
		Transactions in financial assets and liabilities	4	171
		Total	153	737
	22.1	Analysis of accrued departmental revenue Opening balance	737	1,129
		Less: amounts received	737	1,129
		Add: amounts recognised	153	737
		Closing balance	153	737
23.	Irregu	lar expenditure		
	23.1	Reconciliation of irregular expenditure		
		Opening Balance	1,272,489	1,163,986
		Prior period error	0	66,486
		As restated	1,272,489	1,230,472
		Add: Irregular expenditure - relating to prior year	68,172	16,120
		Add: Irregular expenditure - relating to current year	316,908	26,193
		Less: Prior year amounts condoned	0	(100)
		Less: Current year amounts condoned	0	(196)
		Closing balance	1,657,569	1,272,489

The reason for the increase from R1,272 billion in prior year to R1,657 billion was due to improved processes and controls to detect and confirm alleged irregular transactions in respect of contracts entered into in prior years that resulted from the non-compliance of applicable regulatory framework. In addition, the department embarked on a process to review the entire population of contracts to detect possible irregularities with the assistance of Internal Audit and an outside entity.

An assessment of atleast 80% of the full population of transactions above R300 000 was deemed to be reflective of the entire population in order to satisfy the minimum requirements.

Detail note 23 continued....

	2019/20	2018/19
Analysis of closing balance	R'000	R'000
Current year	316,908	27,881
Prior years	1,340,661	1,244,608
Total	1,657,569	1,272,489

23.2

Details of current and prior year irregular expenditure – added current year (under determination and investigation)

Incident	Disciplinary steps taken/ criminal proceedings	
Reason for transgression: Non compliance: PFMA / National Treasury prescript		2019/20 R'000
No financial and/or procurement authority obtained	3	149,687
Contractual requirements not met	10	204,376
PPPFA requirements not complied with	5	26,374
Three quotations not obtained	16	740
Splitting of orders	11	3,903
Total	45	385,080

The outcome/progress on disciplinary steps instituted for these cases are summarised below:

	ber of ses	R'000
No Disciplinary steps instituted	4	56
Under investigation	31	357,696
Awaiting outcome of disciplinary process	6	24,292
Disciplinary steps not recommended	1	2,667
Verbal Warning	1	29
Written warning	2	340
	45	385,080

Detail note 23 continued....

23.3 Details of irregular expenditure condoned

Incident	Number of cases investigated and condoned	2019/20 R'000
	0	0
	0	0
	0	0

23.4 Details of irregular expenditure recoverable (not condoned)

Incident	Number of cases investigated and condoned
	0
	0
	0

23.5 Details of irregular expenditure removed - (not condoned)

0 0 0	Incident	Not condoned by (relevant authority)
0		0
0		0
		0

416

23.6 Details of irregular expenditure written off (irrecoverable) Incident

	R'000
0	
0	
0	

2019/20 R'000

2019/20 R'000

2019/20

0 0 0

0 0 0

23.7 Details of irregular expenditure under assessment (not included in the main note) 2019/20 R'000 Incident Non-compliance: No financial and/or procurement authority 53 5,475 obtained 12 189,433 Cases under investigation and to be confirmed Bid specification requirements not met 31 208,239 Bidding processes not followed 8 64,927 Approval for contractual extension not 3 1,681 obtained 327,573 Contractual requirements not met 66 Approval not in accordance with the 52 15,427 delegations Deviation requirements not met 95,163 6 Remunerative work not disclosed 1 341 78 PPPFA requirements not complied with 488,604 Three quotations not obtained 240 24,291 Segregation of duties not applied 1 26 Splitting of orders 3 2,551 Tax requirements not complied with 161 13,244 715 1,436,975

	23.8	Prior	period	error
--	------	-------	--------	-------

			2010/17
	Number of cases		R'000
Nature of prior period error			
Relating to prior 2018/19 (affecting opening balance)	127	23	66,486
No financial and/or procurement authority obtained	24		65,436
Approval for contract extension not obtained	2		(1,846)
Contract requirements not met	12		899
Approval not in accordance with the delegations	10		945
PPPFA requirements not complied with	6		519
Three quotations not obtained	68		3,094
Tax compliance not complied with	3		421
Not Irregular expenditure	2		(2,982)

2018/19

Detail note 23.8 continued		
Relating to 2018/19	98	22,628
No financial and/or procurement authority obtained	14	1,298
Bidding processes not followed	2	9,821
Contractual requirements not met	14	3,075
Approval not in accordance with the delegations	5	574
PPPFA requirements not complied with	3	5,058
Three quotation not obtained	54	2,735
Splitting of orders	2	582
Tax requirements not complied with	3	66
Not Irregular expenditure	1	(581)
	225	89,114

24. Fr	ruitless and wasteful expenditure		2019/20	2018/19
24	4.1 Reconciliation of fruitless and wasteful expenditure		R'000	R'000
	Opening balance		8,666	8,110
	Prior period error		0	332
	As restated		8,666	8,442
	Fruitless and wasteful expenditure – relating to prior year	24.2	767	496
	Fruitless and wasteful expenditure – relating to current year	24.2	153	317
	Less: Amounts recoverable	10.3	(505)	(134)
	Less: Amounts written off	24.4	(1,049)	(455)
	Closing balance		8,032	8,666

24.2 Details of current and prior fruitless and wasteful expenditure- added current year (under determination and investigation)

Incident	Disciplinary steps / Liability investigations instituted	
		2018/19
		R'000
Accommodation	8	19
Air/Bus Tickets	20	94
Funeral Cost	3	6
Incorrect Goods	1	4
Incorrect Payments	7	646
Licence Fees	20	19
No Contract	1	7
Replaced locks	1	1
Service Vehicles	2	2
Storage Fees	1	17

SOUTH AFRICAN POLICE SERVICE | ANNUAL REPORT 2019/2020

DEPARTMENT OF POLICE VOTE 23 NOTES TO THE ANNUAL FINANCIAL STATEMENTS

FOR THE YEAR ENDED 31 MARCH 2020

Towing cost	2	6
Training	12	13
Vehicle Registration	34	28
Wrong Fuel	19	58
	131	920

The outcome/ progress on the liability investigations to determine liability and disciplinary steps institued is summarised below:

	Number of Incidents	R'000
No	67	585
No Discipline	1	2
No official liable	66	583
Recover and disciplined	19	64
Cautioned	1	2
Corrective counselling	2	1
Employee was sensitize	1	1
In Process DR 49/19	1	1
No steps- DR 16/2018	1	16
Recommended	5	15
Suspended without pay	1	1
Verbal Warning	4	7
Written warning	3	20
Recovered not disciplined	33	221
Recovered not disciplined	33	221
Under investigation	8	26
Under investigation	8	26
Yes	4	24
Verbal Warning	1	2
Written warning	3	22
Grand Total	131	920

Note 2019/20 24.3 Details of fruitless and wasteful expenditure recoverable Number of incidents R'000 Accommodation Air Ticket **Courier Services** Funeral Cost Incorrect Payment License Fees No Contract Service Vehicles Storage Fees Towing cost Training Vehicle Registration Wrong Fuel ff 2019/20

24.4	Details of fruitless and wasteful expenditure written off
	Incident

meraem		
		R'000
Accommodation	8	32
Air Ticket	15	77
Funeral Cost	1	2
Incorrect Goods	1	4
Incorrect Payment	8	562
License Fees	63	37
Replaced locks	1	1
Service Vehicles	4	27
Towing cost	1	2
Training	8	15
Vehicle Registration	42	35
Venues and Facilities	1	221
Wrong Fuel	11	34
	164	1,049

DEPARTMENT OF POLICE VOTE 23 NOTES TO THE ANNUAL FINANCIAL STATEMENTS

FOR THE YEAR ENDED 31 MARCH 2020

24.5	Prior Period Error		2018/19
	Nature of prior period error		
	Relating to Prior 2018/19 (affecting opening balance)		
	Accommodation	2	15
	Air Ticket	3	10
	Incorrect Payment	2	256
	License Fees	5	9
	Service Vehicles	1	15
	Towing cost	1	11
	Training	2	12
	Vehicle Registration	3	2
	Wrong Fuel	2	2
		21	332
	Relating to 2018/19		
	Air Ticket	2	13
	Courier Services	1	5
	Funeral Cost	5	13
	License Fees	1	0
	Towing cost	1	1
	Vehicle Registration	1	0
		11	32
	Total		364

24.6

Details of fruitless and wasteful expenditure under investigation (not in the main note)

Incident		2019/20
		R'000
Accommodation	17	509
Air Ticket	51	275
Cell Phone and Internet Cost	2	3
Funeral Cost	2	7
Goods not received	2	375
Incorrect Payment	15	705
License Fees	60	175
Municipal Rates	1	3
Service Vehicles	8	10
Storage Fees	1	46
Training	11	222
Vehicle Registration	19	28
Wrong Fuel	7	15
Interest on Civil Claims	683	3,769
	879	6,142

421

SOUTH AFRICAN POLICE SERVICE | ANNUAL REPORT 2019/2020

25. Related party transactions

List related party relationships

Private Security Industry Regulator Authority

Civilian Secretariat for Police

Independent Police Investigative Directorate

Expenditures were incurred by the Executive Authority on the Vote of SAPS. The amounts incurred cannot be determined due to the indirect nature thereof.

26. Key management personnel

Description	No of Individuals	2019/20 R'000	2018/19 R'000
Political Office Bearers	3	5,681	4,379
Officials:			
Board of Commissioners	71	85,743	73,552
Family members of key management personnel	16	12,471	12,620
Total		103,895	90,551
27. Impairment		2019/20	2018/19
		R'000	R'000
Staff debtors		15,318	11,508
Other debtors		977	629
Fruitless and Wasteful		22	5
Total		16,317	12,142

28.	Provisions	2019/20	2018/19
		R'000	R'000
	Civil claims	279,689	247,679
		279,689	247,679

422

Provisions are in respect of not defendable pending claims raised against the department

SOUTH AFRICAN POLICE SERVICE | ANNUAL REPORT 2019/2020

28.1 Reconciliation of movement in provisions 2019/20

	Civil Claims	Total provisions
	R'000	R'000
Opening balance	247,679	247,679
Increase in provision	97,932	97,932
Settlement of provision	(268,407)	(268,407)
Change in provision due to change in estimation of inputs	202,485	202,485
Closing balance	279,689	279,689

Reconciliation of movement in provisions 2018/19

	Civil Claims	Total provisions
	R'000	R'000
Opening balance	236,334	236,334
Settlement of provision	(180,332)	(180,332)
Change in provision due to change in estimation of inputs	191,677	191,677
Closing balance	247,679	247,679

29. Non-adjusting events after reporting date

Material events have occurred subsequent to the financial year-end that required disclosure but no adjustment to the Annual Financial Statement (AFS), for the year ended 31 March 2020. The COVID-19 worldwide pandemic has led to several cases being reported locally in South Africa since mid-march 2020. In this regard the South African Police Service had to continue rendering and performing policing services to enforce lockdown Regulations in respect of the state of national disaster announced by the President. In response to this, pandemic significant adjustment and interventions had to be introduced in order to respond positively to curb and mitigate the outbreak of infections and the state of financial affairs of the Department that could possibly realise significant negative impact on policing. In respect of 2020/2021, National Treasury allocated an amount of R3,7 billion in addition to R1,136 billion reprioritised by the department from the baseline towards Covid-19 related expenditure.



30. Movable Tangible Capital Assets

MOVEMENT IN MOVABLE TANGIBLE CAPITAL ASSETS PER ASSET REGISTER FOR THE YEAR ENDED 31 MARCH 2020

	Opening balance	Value adjustments	Additions	Disposals	Closing balance
	R'000	R'000	R'000	R'000	R'000
HERITAGE ASSETS	1,052	0	0	0	1,052
Heritage assets	1,052	0	0	0	1,052
MACHINERY AND EQUIPMENT	21,585,937	0	2,031,444	928,897	22,688,484
Transport assets	13,837,638	0	1,593,630	684,066	14,747,202
Computer equipment	2,397,429	0	37,549	130,638	2,304,340
Furniture and Office equipment	298,597	0	25,370	4,367	319,600
Other machinery and equipment	5,052,273	0	374,895	109,826	5,317,342
	<u> </u>				
BIOLOGICAL ASSETS	51,211	0	8,886	6,330	53,767
Biological assets	51,211	0	8,886	6,330	53,767
TOTAL MOVABLE TANGIBLE CAPITAL ASSETS	21,638,200	0	2,040,330	935,227	22,743,303

Movable Tangible Capital Assets under investigation

	Number	Value
Included in the above total of the movable tangible capital assets per the asset register are assets that are under investigation:		R'000
Machinery and equipment		179,999

The department is in a process on auctioning off of these Helicopters

SOUTH AFRICAN POLICE SERVICE | ANNUAL REPORT 2019/2020

30.1 ADDITIONS TO MOVABLE TANGIBLE CAPITAL ASSET PER ASSET REGISTER FOR THE YEAR ENDED 31 MARCH 2020

	Cash	Non-Cash	(Capital Work in Progress - current costs and finance lease payments)	Received current year, not paid (Paid current year, received prior year)	Total
	R'000	R'000	R'000	R'000	R'000
HERITAGE ASSETS	0	0	0	0	0
Heritage assets	0	0	0	0	0
MACHINERY AND EQUIPMENT	1 007 000	104.07/	(1 (20)	(10.097)	2.021.444
Transport assets	1,927,293	124,876	(1,639)	(19,086) (23,115)	2,031,444
Computer equipment	6,400	31,190	(1,027)	(23,113)	37,549
Furniture and office equipment	23,543	2,001	(130)	(44)	25,370
Other machinery and equipment	300,994	69,667	120	4,114	374,895
BIOLOGICAL ASSETS	0	8,886	0	0	8,886
Biological assets	0	8,886	0	0	8,886
TOTAL ADDITIONS TO MOVABLE TANGIBLE CAPITAL ASSETS	1,927,293	133,762	(1,639)	(19,086)	2,040,330



Detail note 30 continued....

30.2 DISPOSALS OF MOVABLE TANGIBLE CAPITAL ASSETS PER ASSET REGISTER FOR THE YEAR ENDED

31 MARCH 2020)
---------------	---

	Sold for (cash)	Non-cash disposal	Total	Cash Received
	R'000	R'000	R'000	R'000
HERITAGE ASSETS	0	0	0	C
Heritage assets	0	0	0	C
MACHINERY AND EQUIPMENT	464,089	464,808	928,897	85,530
Transport assets	440,193	243,873	684,066	85,400
Computer equipment	12,245	118,393	130,638	0
Furniture and office equipment	1,879	2,488	4,367	O
Other machinery and equipment	9,772	100,054	109,826	130
BIOLOGICAL ASSETS	529	5,801	6,330	6
Biological assets	529	5,801	6,330	6
TOTAL DISPOSAL OF MOVABLE	464,618	470,609	935,227	85,536

Movement for 2018/19

30.3 MOVEMENT IN MOVABLE TANGIBLE CAPITAL ASSETS PER ASSET REGISTER FOR THE YEAR ENDED

31 MARCH 2019

ST MARCH 2017					
	Opening balance	Prior Period Error	Additions	Disposals	Closing Balance
	R'000	R'000	R'000	R'000	R'000
HERITAGE ASSETS	1052	0	0	0	1,052
Heritage assets	1052	0	0	0	1,052
MACHINERY AND EQUIPMENT	20,292,673	268	2,231,874	938,878	21,585,937
Transport assets	12,688,912	0	1,890,284	741,558	13,837,638
Computer equipment	2,422,494	268	49,502	74,835	2,397,429
Furniture and office equipment	275,905	0	27,846	5,154	298,597
Other machinery and equipment	4,905,362	0	264,242	117,331	5,052,273
BIOLOGICAL ASSETS	39,939		16,071	4,799	51,211
Biological assets	39,939		16,071	4,799	51,211
TOTAL MOVABLE TANGIBLE CAPITAL ASSETS	20,333,664	268	2,247,945	943,677	21,638,200
1 Prior period error				Note	2018/19

Nature of prior period error Relating to 2018/19 (affecting the opening balance) Computer equipment

Relating to 2018/19

Computer equipment Furniture and Office equipment Other Machinery and equipment **Total**

SOUTH AFRICAN POLICE SERVICE | ANNUAL REPORT 2019/2020

R'000

268

268

189 203

562

(576)

Detail note 30 continued....

30.4 Minor Assets

MOVEMENT IN MINOR ASSETS PER THE ASSETS REGISTER FOR THE YEAR ENDED 31 MARCH 2020

	Intangible assets	Heritage assets	Machinery and equipment	Biological assets	Total
	R'000	R'000	R'000	R'000	R'000
Opening balance	0	0	1,590,049	0	1,590,049
Additions	0	0	60,032	0	60,032
Disposals	0	0	21,398	0	21,398
TOTAL MINOR ASSETS	0	0	1,628,683	0	1,628,683

	Intangible assets	Heritage assets	Machinery and equipment	Biological assets	Total
Number of minor assets	0	0	522,083	0	522,083
TOTAL	0	0	522,083	0	522,083

Minor Assets

MOVEMENT IN MINOR ASSETS PER THE ASSET REGISTER FOR THE YEAR ENDED 31 MARCH 2019

	Intangible assets	Heritage assets	Machinery and equipment	Biological assets	Total
	R'000	R'000	R'000	R'000	R'000
Opening balance	0	0	1,505,862	0	1,505,862
Prior period error	0	0	0	0	0
Additions	0	0	110,707	0	110,707
Disposals	0	0	26,520	0	26,520
TOTAL	0	0	1,590,049	0	1,590,049
	Intangible assets	Heritage assets	Machinery and equipment	Biological assets	Total
Number of minor assets	0	0	510,565	0	510,565
TOTAL	0	0	510,565	0	510,565

Detail	note 30 continued		
30.4.1	Prior period error	Note	2018/19
			R'000
	Nature of prior period error		
	Relating to the period Prior to $2018/2019$ (affecting the opening balance)		0
	Machinery and Equipment		0
	Relating to 2018/19		(3)
	Machinery and Equipment		(3)
	Total		(3)

These prior year errors are as a result of continuous reconciliations to ensure data integrity on the asset register of the department, all exceptions are then disclosed accordingly.

30.5 Movable assets written off

MOVABLE ASSETS WRITTEN OFF FOR THE YEAR ENDED AS AT 31 MARCH 2020

	Specialised military assets	Intangible assets	Heritage assets	Machinery and equipment	Biological assets	Total
	R'000	R'000	R'000	R'000	R'000	R'000
Assets written off	0	0	0	928,897	6,330	935,227
TOTAL MOVABLE ASSETS WRITTEN OFF	0	0	0	928,897	6,330	935,227

MOVABLE ASSETS WRITTEN OFF FOR THE YEAR ENDED AS AT 31 MARCH 2019

	Specialised military assets	Intangible assets	Heritage assets	Machinery and equipment	Biological assets	Total
	R'000	R'000	R'000	R'000	R'000	R'000
Assets written off	0	0	0	938,878	4,799	943,677
TOTAL MOVABLE ASSETS WRITTEN OFF	0	0	0	938,878	4,799	943,677

429 `

31 Intangible Capital Assets

MOVEMENT IN INTANGIBLE CAPITAL ASSETS PER ASSET REGISTER FOR THE YEAR ENDED 31 MARCH 2020

	Opening balance	Value adjustments	Additions	Disposals	Closing balance
	R'000	R'000	R'000	R'000	R'000
SOFTWARE	396,311	0	0	0	396,311
TOTAL INTANGIBLE CAPITAL ASSETS	396,311	0	0	0	396,311
Additions ADDITIONS TO INTANGIBLE CAPITAL AS 31 MARCH 2020	SSETS PER ASSE	ET REGISTER FOI	R THE YEAR ENDED)	
ADDITIONS TO INTANGIBLE CAPITAL AS	SSETS PER ASSE Cash	ET REGISTER FOI	R THE YEAR ENDED (Development Work-in- Progress current costs)	Received current, not paid (Paid current year, received prior year	Total
ADDITIONS TO INTANGIBLE CAPITAL AS			(Development Work-in- Progress	Received current, not paid (Paid current year, received prior	Total R'000
ADDITIONS TO INTANGIBLE CAPITAL AS	Cash	Non-cash	(Development Work-in- Progress current costs)	Received current, not paid (Paid current year, received prior year	

31.2 Disposals

31.1

DISPOSALS OF INTANGIBLE CAPITAL ASSETS PER ASSET REGISTER FOR THE YEAR ENDED 31 MARCH 2020

	Sold for cash	Non-cash disposal	Total disposals
	R'000	R'000	R'000
SOFTWARE	0	0	0
TOTAL DISPOSALS OF IMMOVABLE TANGIBLE CAPITAL ASSETS	0	0	0

Detail note 31 continued....

31.3 Movement for 2018/19

31.3.1

MOVEMENT IN INTANGIBLE CAPITAL ASSETS PER ASSET REGISTER FOR THE YEAR ENDED 31 MARCH 2019

	Opening balance	Prior Period Error	Additions	Disposals	Closing balance
	R'000	R'000	R'000	R'000	R'000
SOFTWARE	197,333	396,036	275	197,333	396,311
TOTAL INTANGIBLE CAPITAL ASSETS	197,333	396,036	275	197,333	396,311
Prior period error				Note	2018/2019
					R'000
Nature of prior period error					<u> </u>
Relating to the period Prior to 2018/20	19 (attecting	g the opening	balance)		396,036
Software					396,036
Relating to 2018/19					275
SOFTWARE					275
Total					396,311

431 (

Immovable Tangible Capital Assets

32. MOVEMENT IN IMMOVABLE TANGIBLE CAPITAL ASSETS PER ASSET REGISTER FOR THE YEAR ENDED 31 MARCH 2020

	Opening balance	Value adjustments	Additions	Disposals	Closing balance
	R'000	R'000	R'000	R'000	R'000
BUILDINGS AND OTHER FIXED STRUCTURES	5,061,126	0	173,028	229	5,233,925
Dwellings	38,829	0	100	190	38,739
Non-residential buildings	1,809,006	0	172,928	39	1,981,895
Other fixed structures	3,213,291	0	0	0	3,213,291
			170.000		
TOTAL IMMOVABLE TANGIBLE CAPITAL ASSETS	5,061,126	0	173,028	229	5,233,925

Immovable Tangible Capital Assets under investigation		
	Number	Value
Included in the above total of the immovable tangible capital assets per the asset		R'000
register are assets that are under investigation:		

Other fixed structures

Included in the amount of non-residential building is R1 849 billion which represents the completed and in use projects to be transferred to Department of Public Works, subject to the finalisation of the requirements of section 42 of the PFMA, which was still in progress at year end.

32.1 Additions

ADDITIONS TO IMMOVABLE TANGIBLE CAPITAL ASSETS PER ASSET REGISTER FOR THE YEAR ENDED 31 MARCH 2020

	Cash	Non-cash	(Capital Work-in- Progress current costs and finance lease payments)	Received current, not paid (Paid current year, received prior year	Total
	R'000	R'000	R'000	R'000	R'000
BUILDINGS AND OTHER FIXED STRUCTURES	513,293	136,220	(479,761)	3,276	173,028
Dwellings	100	0	0		100
Non-residential buildings	513,193	136,220	(479,761)	3,276	172,928
Other fixed structures	0	0	0	0	0
TOTAL ADDITIONS TO IMMOVABLE TANGIBLE CAPITAL ASSETS	513,293	136,220	(479,761)	3,276	173,028

Detail note 32 continued....

32.2 Disposals

DISPOSALS OF IMMOVABLE TANGIBLE CAPITAL ASSETS PER ASSET REGISTER FOR THE YEAR ENDED 31 MARCH 2020

	Sold for cash	Non-cash disposal	Total disposals	Cash received Actual
	R'000	R'000	R'000	R'000
BUILDINGS AND OTHER FIXED STRUCTURES	0	229	229	0
Dwellings	0	190	190	0
Non-residential buildings	0	39	39	0
Other fixed structures	0	0	0	0
TOTAL DISPOSALS OF IMMOVABLE TANGIBLE CAPITAL ASSETS	0	229	229	0

32.3 Movement for 2018/19

Total

MOVEMENT IN IMMOVABLE TANGIBLE CAPITAL ASSETS PER ASSET REGISTER FOR THE YEAR ENDED 31 MARCH 2019

	Opening balance	Prior Period Error	Additions	Disposais	Closing balance
	R'000	R'000	R'000	R'000	R'000
BUILDINGS AND OTHER FIXED STRUCTURES	5,157,576	(429,226)	334,259	1,483	5,061,126
Dwellings	39,181	125	848	1,325	38,829
Non-residential buildings	1,475,753	0	333,411	158	1,809,006
Other fixed structures	3,642,642	(429,351)	0	0	3,213,291
TOTAL IMMOVABLE TANGIBLE CAPITAL	5,157,576	(429,226)	334,259	1,483	5,061,126
ASSETS					

Opening Drive Devied Additions Dispessels Classing

Prior period error	Note	2018/2019
		R'000
Nature of prior period error		
Relating to the period prior to 2018/2019 (affecting the opening balance)		(429,226)
Dwellings		125
Other fixed structures		(429,351)
Relating to 2018/19		0
		0
	Nature of prior period error Relating to the period prior to 2018/2019 (affecting the opening balance) Dwellings Other fixed structures	Nature of prior period error Relating to the period prior to 2018/2019 (affecting the opening balance) Dwellings Other fixed structures

(429,226)

The prior period error on Network infrastucture assets is as a result of fair valuation of certain assets

Detail note 32 continued....

Capital Work-in-progress

32.4 CAPITAL WORK-IN-PROGRESS AS AT 31 MARCH 2020

	Note	Opening Balance 1 April 2019	Current Year WIP	Ready for use (Assets to the AR) / Contracts terminated	Closing Balance 31 March 2020
	Annexure 7	R'000	R'000	R'000	R'000
Buildings and other fixed structures		413,869	134,797	(136,152)	412,514
Intangible assets		54,006	0	0	54,006
TOTAL		467,875	134,797	(136,152)	466,520

Age analysis on ongoing projects	Number o	2019/20	
	Planned, construction not started	Planned, construction started	Total R'000
0 to 1 year	47	12	48,327
1 to 3 year(s)	41	5	29,367
3 to 5 years	12	73	388,826
Longer than 5 years	0	0	
Total	100	90	466,520

Accruals and payables not recognised relating to Capital WIP	2019/20 R'000	2018/19 R'000
[Amounts relating to progress certificates received but not paid at year end and therefore not included in capital work-in-progress]	12,618	1,697
Total	12,618	1,697

CAPITAL WORK-IN-PROGRESS AS AT 31 MARCH 2019

	Note	Opening Balance	Current Year WIP	Ready for use (Assets to the AR) / Contracts terminated	Closing Balance 31 March 2019
	Annexure 7	R'000	R'000	R'000	R'000
Buildings and other fixed structures		475,973	201,818	263,922	413,869
Intangible assets		42,015	11,991	0	54,006
TOTAL		517,988	213,809	263,922	467,875

Age analysis on ongoing projects	Number o	2018/19	
	Planned, construction not started	Planned, construction started	Total R'000
0 to 1 year	11	18	15,314
1 to 3 year(s)	17	2	10,017
3 to 5 years	17	112	442,544
Longer than 5 years	0	0	0
Total	45	132	467,875

32.5 Immovable assets written off

IMMOVABLE ASSETS WRITTEN OFF FOR THE YEAR ENDED AS AT 31 MARCH 2020

	Buildings and other fixed structures	Heritage assets	Land and subsoil assets	Total
	R'000	R'000	R'000	R'000
Assets written off	229	0	0	229
TOTAL IMMOVABLE ASSETS WRITTEN OFF	229	0	0	229

IMMOVABLE ASSETS WRITTEN OFF FOR THE YEAR ENDED AS AT 31 MARCH 2019

		Buildings and other fixed structures	Heritage assets	Land and subsoil assets	Total
		R'000	R'000	R'000	R'000
Assets w	ritten off	1,483	0	0	1,483
TOTAL IA	MMOVABLE ASSETS WRITTEN OFF	1,483	0	0	1,483
32.6	S42 Immovable assets			No. of Assets	Value of Assets R'000
	Assets to be transferred in terms of S42 of the PFMA-2019/20				
	Building and other fixed structures			1,250	1,849,166
	Non-residential buildings			1,250	1,849,166
	S42 Immovable assets				
	Assets to be transferred in terms of S42 of the PFMA-2018/19				
	Building and other fixed structures			1,138	1,713,014
	Non-residential buildings			1,138	1,713,014
				2018/19	
Prior pe	riod errors	Note	Amount before error correction	Prior period error	Restated amount
			R'000	R'000	R'000
33.1	Correction of prior period errors				
	Other: (e.g. Irregular expenditure, fruitless and wasteful expenditure, etc.)				
	Contingent liabilities		6,790,335	(1,099,598)	5,690,737
	Irregular expenditure		1,183,375	89,114	1,272,489
	Fruitless and wasteful expenditure		8,302	364	8,666
	Provisions		247,679	(10,790)	236,889
	Movable Tangible Capital Assets		21,585,480	457	21,585,937
	Minor Assets		1,590,052	(3)	1,590,049

Net effect

33

SOUTH AFRICAN POLICE SERVICE | ANNUAL REPORT 2019/2020

Intangible assets

Immovable Tangible Capital Assets

436

396,311

5,061,126

35,842,204

396,311

(429,226)

(1,053,371)

0

5,490,352

36,895,575

ANNEXURE 1

STATEMENT OF FINANCIAL GUARANTEES ISSUED AS AT 31 MARCH 2020 - LOCAL

Guarantee in respect of and Guarantor institution	Original Guaranteed capital amount	Opening balance 1 April 2019	Current year adjustments to prior year closing balances	Guarantee draw downs during the year	Guarantee Repayments/ cancelled/ Released/ Reduced during the year	Closing balance 31 March 2020
	R'000	R'000	R'000	R'000	R'000	R'000
Housing						
STANDARD BANK		376	0	0	202	174
NEDBANK PTY LTD		0	0	87	0	87
ABSA		404	0	0	119	285
Total		780	0	87	321	546

ANNEXURE 2 CLAIMS RECOVERABLE

Government Entity		d balance Inding	Unconfirme outsto	ed balance Inding	TOTAL	
	31/03/2020	31/03/2019	31/03/2020	31/03/2019	31/03/2020	31/03/2019
	R'000	R'000	R'000	R'000	R'000	R'000
Departments						
The Presidency	0	0	499	423	499	423
Department of Defence	78	145	104	1	182	146
Department of Agriculture, Forestry and Fisheries	0	1,433	75	118	75	1,551
Department of Arts and Culture	0	299	19	131	19	430
Civilian Secretariat for Police	0	0	384	421	384	421
Department of Communications	5	440	84	167	89	607
Department of Correctional Services	0	0	74	481	74	481
Department of Cooperative Governance	0	0	153	137	153	137
Department of Basic Education	5	3	126	118	131	121
Department of Higher Education and Training	1	1	9	27	10	28
Department of Environmental Affairs	14	401	63	237	77	638
Department of Energy	0	99	56	0	56	99
Department of International Relation & Cooperation	6	0	34,330	33,934	34,336	33,934
Department of Health	134	97	303	298	437	395
Department of Home Affairs	13	0	6	541	19	541
Department of Human Settlement	0	27	170	74	170	101
Department of Justice and Constitutional Development	34,109	0	992	1,994	35,101	1,994
Department of Labour	0	507	134	91	134	598
Department of Rural Development and Land Reform	0	0	135	252	135	252
Parliament : National Assembly	0	42	229	227	229	269
Parliament : National Council of Provinces	0	0	213	146	213	146
Department of Public Enterprises	0	23	18	91	18	114
Department of Public Works	345	0	2,013	2,145	2,358	2,145
Department of Social Development	12	312	239	0	251	312
Department of Trade and Industry	28	16	311	524	339	540
Department of Transport	0	0	52	168	52	168
Department of Water and Sanitation	0	36	61	108	61	144
Department of Mineral Resources	0	86	136	177	136	263
Department of Public Service and Administration	0	0	212	355	212	355
Department of Science and Technology	0	0	1	2	1	2

DEPARTMENT OF POLICE VOTE 23 ANNEXURES TO THE ANNUAL FINANCIAL STATEMENTS

FOR THE YEAR ENDED 31 MARCH 2020

SUB TOTAL	2,772	19,669	6,640	5,739	9,412	25,408
NORTHERN CAPE: PROVINCIAL GOVERNMENT	31	0	471	772	502	772
MPUMALANGA: PROVINCIAL GOVERNMENT	0	0	228	774	228	774
NORTH WEST PROV: PROVINCIAL GOVERNMENT	0	30	38	140	38	170
GAUTENG PROV: PROVINCIAL GOVERNMENT	0	189	597	121	597	310
EASTERN CAPE PROV: PROVINCIAL GOVERNMENT	306	0	330	287	636	28
LIMPOPO PROV: PROVINCIAL GOVERNMENT	2,328	45	394	171	2,722	21
WESTERN CAPE PROV: PROVINCIAL GOVERNMENT	9	22	247	518	256	54
FREE STATE PROV: PROVINCIAL GOVERNMENT	36	12	184	268	220	28
KWAZULU NATAL: PROVINCIAL GOVERNMENT	28	70	1,123	666	1,151	73
MEC SAFETY AND SECURITY	0	0	182	207	182	20
OFFICES OF THE PREMIERS	34	19,301	2,846	1,815	2,880	21,11
Provinces						
SUB TOTAL	54,175	8,754	42,891	45,158	97,066	53,91
Department of Tourism	0	0	80	0	80	
South African Security Services (SASS)	0	0	130	178	130	17
Planning Monitoring and Evaluation	0	0	1	106	1	10
Public Protector	0	88	2	2	2	9
Department of Small Business	0	23	9	0	9	2
South African social security agency	0	0	0	40	0	4
National Treasury	19,407	12	0	84	19,407	9
National Prosecuting Authority (Justice)	0	14	8	0	8	1
Department of Telecommunication and Postal Services	0	4,650	1,428	1,258	1,428	5,90
Statistics South Africa	0	0	32	53	32	5
Department of Sport and Recreation South Africa	18	0	0	49	18	4

Other Entities		d balance Inding		ed balance Inding	TO	TAL
	31/03/2020	31/03/2019	31/03/2020	31/03/2019	31/03/2020	31/03/2019
	R'000	R'000	R'000	R'000	R'000	R'000
National Intelligence Agency	0	0	6	3	6	3
SA Social security Agency	0	244	221	0	221	244
South African Revenue Services	0	19	19	0	19	19
Road Traffic Management Corporative	0	48	384	0	384	48
SUB TOTAL	0	311	630	3	630	314
TOTAL	56,947	28,734	50,161	50,900	107,108	79,634

SOUTH AFRICAN POLICE SERVICE | ANNUAL REPORT 2019/2020

INTER- GOVERNMENT PAYABLES **ANNEXURE 3**

31/03/2020 31/03/2020 31/03/2019 31/03/2019 R000 R000 R000 R000 R000 R000 R000 R000 R000 R000 dd Cooperation 6079 6/218 3,395 4,976 dd Cooperation 6/79 6/218 3,395 4,976 dd Cooperation 5,436 113,883 159,816 158,415 dtion and 5,436 113,883 159,816 158,415 dtion and 5,436 0 0 0 0 dtion and 5,436 113,883 159,816 158,415 nt 1 1 1 1 1 nt 1 0 0 0 0 0 nt 152,212 112,505 235,454 0	GOVERNMENT ENTITY	Confirmed bala outstanding	ed balance tanding	Unconfirme outsta	Unconfirmed balance outstanding	0	TOTAL	Cash in transit at year end 2019/20*	ear end
K000 K000 <th< th=""><th></th><th>31/03/2020</th><th>31/03/2019</th><th>31/03/2020</th><th>31/03/2019</th><th>31/03/2020</th><th>31/03/2019</th><th>Payment date up to six (6) working days before year end</th><th>Amount</th></th<>		31/03/2020	31/03/2019	31/03/2020	31/03/2019	31/03/2020	31/03/2019	Payment date up to six (6) working days before year end	Amount
TMENTS		R'000	R'000	R'000	R'000	R'000	R'000		R'000
If 6079 6,218 3,395 15 stional Relations and Cooperation 6079 6,218 3,395 15 and Constitutional Development 152,281 113,883 159,816 15 nment Communication and 5,436 0 0 0 1 nment Communication and 5,436 0 0 1 1 ov Government Social 0 14 0 1 1 ov Government Social 152,212 112,505 235,454 1 wincial Government 16 0 1 1 1 works 152,212 112,505 235,454 16 16 Works 152,212 112,505 235,454 16 16 Works 152,012 316,028 235,454 16 16 Morks 152,212 112,505 235,454 16 16 Morks 16 16 16 16 16 16 16 16	ENTS								
and Constitutional Development 5,436 0 0,270 16 no di Intelligence Agency b b b b b b 0 0 16 16 16 16 16 16 16 16 16 16 16 16 16 16	ad Bolations and Conocration		010.7	3 205	7201	727 0	10111		
meert Communication and ation System 5,436 0 0 ov Government Social 5,436 0 1 ov Government Social 0 14 0 1 ov Government Social 152,212 112,505 235,454 vincial Government 162,212 112,505 235,454 vincial Government 316,028 232,612 398,679 al Intelligence Agency 6 6 0 al Intelligence Agency 316,028 232,612 398,679 at Intelligence Agency 8,157 604,056 6	id Constitutional Developmen	15	113 883	159 816	158 415	312.097		3/31/2020	4 797
ov Government Social 0 1 1 opment 14 0 1 1 vincial Government 14 0 1 1 vincial Government 152,212 112,505 235,454 1 Works 152,212 112,505 235,454 1 Norts 152,212 112,505 235,454 1 In Secretariat for Police 0 0 12 1 I Intelligence Agency 6 6 6 0 1 I Intelligence Agency 316,028 232,612 398,679 163,40 COVERNMENT ENTITY 316,028 232,612 398,679 163,40 Africon Dect Office 240,058 48,157 604,056 605,50	ent Communication and on System	<u>.</u>	0	0	0	5,436	0		
vincial Government 14 0 1 1 Works 152,212 112,505 235,454 1 Works 152,212 112,505 235,454 1 N Secretariat for Police 0 0 12 1 al Intelligence Agency 6 6 0 0 316,028 232,612 398,679 163,40 COVERNMENT ENTITY 316,028 232,612 398,679 163,40 ft 316,028 232,612 398,679 163,40	Government Social nent	0		-	-	-	-		
Works 152,212 112,505 235,454 1 n Secretariat for Police 0 0 12 1 al Intelligence Agency 6 6 6 0 1 al Intelligence Agency 316,028 232,612 398,679 163,40 COVERNMENT ENTITY 316,028 232,612 398,679 163,40 ft 316,028 232,612 398,679 163,40 ft 316,028 232,612 398,679 163,40 ft 316,028 232,612 398,679 163,40	cial Government	14	0	-	0	15	0		
n Secretariat for Police 0 12 12 al Intelligence Agency 6 6 6 0 12 al Intelligence Agency 316,028 232,612 398,679 163,40 163,40 COVERNMENT ENTITY 316,028 232,612 398,679 163,40	rks	152,212	112,505	235,454	0	387,666	112,505		
al Intelligence Agency 6 6 0 al Intelligence Agency 316,028 232,612 398,679 163,40 SovERNMENT ENTITY 316,028 232,612 398,679 163,40 Internation Technology Agency 240,058 48,157 604,056 605,50	ecretariat for Police	0	0	12	12	12	12		
GOVERNMENT ENTITY 316,028 232,612 398,679 GOVERNMENT ENTITY 316,028 232,612 398,679 Information Technology Agency 240,058 48,157 604,056 Attican Pact Office Attican Pact Office 375 375	ntelligence Agency	9	9	0	0	9	9		
ITY Iogy Agency 240,058 48,157 604,056		316,028	232,612	398,679	163,404	714,707	396,016		6,297
Iogy Agency 240,058 48,157 604,056 Ann 325 325 325	VERNMENT ENTITY								
logy Agency 240,058 48,157 604,056 xm xm xm xm									
400	mation Technology Agency	240,058	48,157	604,056	605,505	844,114	653,662	3/31/2020	8,881
	South African Post Office	9009	325			009	325		

DEPARTMENT OF POLICE VOTE 23 **ANNEXURES TO THE ANNUAL FINANCIAL STATEMENTS**

8,881 8,881 3/31/2020 653,662 325 653,987 009 844,114 844,714 605,505 605,505 604,056 604,056 325 48,482 48,157 240,058 009 240,658 State Information Technology Agency South African Post Office Current TOTAL

15,178

1,050,003

1,559,421

768,909

1,002,735

281,094

556,686

TOTAL INTERGOVERNMENTAL

SOUTH AFRICAN POLICE SERVICE | ANNUAL REPORT 2019/2020

ANNEXURE 4

STATEMENT OF GIFTS, DONATIONS AND SPONSORSHIPS RECEIVED

		2019/2020	2018/2019
NAME OF ORGANISATION	NATURE OF GIFT, DONATION OR SPONSORSHIP	R'000	R'000
Received in cash			
		0	(
Received in kind			
Public & Businesses	Cleaning	30	(
Public & Businesses	Clothing	387	(
Public & Businesses	Computer Equipment	113	
Public & Businesses	Dogs	81	119
Public & Businesses	Furniture & Equipment	92	12
Public & Businesses	Garden Equipment	0	
Public & Businesses	Machinery and Equipment	3	213
Public & Businesses	Maintenance & Repairs	0	8
Public & Businesses	Medical Equipment	22	
Public & Businesses	Venue, Cell phones, Bags, Trophies, Vehicle for the winner, Housing project for community member,etc.(Excellence awards and Golf day)	2711	2420
Public & Businesses	Accommodation, T-Shirts, Water,etc. (National Police day)	6169	672
Public & Businesses	Sim card	1	(
Public & Businesses	Stationery	461	1410
Public & Businesses inc foreign country	Travel & Accommodation	4789	138
Public & Businesses	Trophies	42	(
Public & Businesses	Vouchers	30	(
Public & Businesses	Weapons and Ammunition	18	
Public & Businesses	Refreshments	0	
Public & Businesses	Buildings	0	108
Subtotal		14,949	12,52

ANNEXURE 5

STATEMENT OF CONTINGENT LIABILITIES AS AT 31 MARCH 2020

NATURE OF LIABILITY	Opening balance 1 April 2019	Closing balance 31 March 2020
	R'000	R'000
Claims against the department		
Claims against the department	5,690,737	6,437,240
Total	5,690,737	6,437,240

Claims against the Department is calculated based on a best estimate of average claims paid.

STATEMENT OF THE RECOVERABILITY O	OF ACCUMULA	TED PAYMENTS /	JF ACCUMULATED PAYMENTS MADE AS AT 31 MARCH 2020	H 2020		
Nature of recoverability	Opening	Current year		Movement (Movement during the year	
	Balance 2019/04/01	adjustments to prior year balances	Detail of finalized transactions	Amount finalized	New transactions Amount	Closing Balance 3/31/2020
	R'000	R'000	R'000	R'000	R'000	R'000
Civil claims against the Department	83,313	987	Written off (TR 11.4 & 12)	233	579,484	232,255
			Claim by the Department	6,083		
			Waiver of claims (TR 12.7.3)	425,073		
			MERITS OF LOSS CANNOT BE DETERMINED	140		
Total	83,313	987		431,529	579,484	232,255

442

DEPARTMENT OF POLICE

VOTE 23 ANNEXURE TO THE ANNUAL FINANCIAL STATEMENTS

FOR THE YEAR ENDED 31 MARCH 2020



ANNEXURE 6

INVENTORIES FOR THE YEAR ENDED 31 MARCH 2020

	Note	Ammunition	Uniform	TOTAL
INVENTORY		R'000	R'000	R'000
Opening balance		91,192	307,006	398,198
Add/(Less): Adjustments to prior year balances		0	0	0
Add: Additions/Purchases - Cash		59,172	155,794	214,966
Add: Additions - Non-cash		0	0	0
(Less): Disposals		0	(742)	(742)
(Less): Issues		(72,011)	(197,492)	(269,503)
Add/(Less): Received current, not paid (Paid current received prior year)	year,	0	0	0
Add/(Less): Adjustments		780	3,897	4,677
Closing balance		79,133	268,463	347,596

INVENTORIES FOR THE YEAR ENDED 31 MARCH 2019

	Note	Ammunition	Uniform	TOTAL
INVENTORY		R'000	R'000	R'000
Opening balance		126,262	360,157	486,419
Add/(Less): Adjustments to prior year balances		0	0	0
Add: Additions/Purchases - Cash		42,067	227,811	269,878
Add: Additions - Non-cash		0	13	13
(Less): Disposals		(1,112)	(2,017)	(3,129)
(Less): Issues		(77,751)	(284,864)	(362,615)
Add/(Less): Received current, not paid (Paid current received prior year)	year,	0	0	0
Add/(Less): Adjustments		1,726	5,906	7,632
Closing balance		91,192	307,006	398,198



ANNEXURE 7

Movement in Capital Work-in-Progress

MOVEMENT IN CAPITAL WORK-IN-PROGRESS FOR THE YEAR ENDED 31 MARCH 2020

	Opening balance	Current Year Capital WIP	Ready for use (Asset register) / Contract terminated	Closing balance
	R'000	R'000	R'000	R'000
BUILDINGS AND OTHER FIXED STRUCTURES	413,869	134,797	(136,152)	412,514
Dwellings	0	0	0	0
Non-residential buildings	413,869	134,797	(136,152)	412,514
Other fixed structures	0	0	0	0
COMPUTER SOFTWARE	54,006	0	0	54,006
Computer Software	54,006	0	0	54,006
TOTAL	467,875	134,797	(136,152)	466,520

Movement in Capital Work-in-Progress

MOVEMENT IN CAPITAL WORK-IN-PROGRESS FOR THE YEAR ENDED 31 MARCH 2019

	Opening balance	Prior period errors	Current Year Capital WIP	Ready for use (Asset register) / Contract terminated	Closing balance
	R'000	R'000	R'000	R'000	R'000
BUILDINGS AND OTHER FIXED STRUCTURES	475,973		201,818	(263,922)	413,869
Dwellings	0		0	0	0
Non-residential buildings	475,973	0	201,818	(263,922)	413,869
Other fixed structures	0		0	0	0
COMPUTER SOFTWARE	42,015	0	11,991	0	54,006
Computer Software	42,015	0	11,991	0	54,006
TOTAL	517,988	0	213,809	(263,922)	467,875

ANNEXURE 8 INTER-ENTITY ADVANCES PAID (note 9.1)

ENTITY		Confirmed balance outstanding		Unconfirmed balance outstanding		Total	
	31/03/2020	31/03/2019	31/03/2020	31/03/2019	31/03/2020	31/03/2019	
	R'000	R'000	R'000	R'000	R'000	R'000	
NATIONAL DEPARTMENTS							
Government Communication and Information System	5,591	0	0	0	5,591	0	
International Relations and Cooperation	0	2,488	0	0	0	2,488	
Subtotal	5,591	2,488	0	0	5,591	2,488	
Other Institutions							
Police Actions	645	937	0	0	645	937	
Temporary Advances	16	30	0	0	16	30	
Purchases	4,516	1,244	0	0	4,516	1,244	
Subtotal	5,177	2,211	0	0	5,177	2,211	
TOTAL	10,768	4,699	0	0	10,768	4,699	

ANNEXURE 9

STATEMENT OF GIFTS, DONATIONS AND SPONSORSHIPS MADE AND REMISSIONS, REFUNDS AND PAYMENTS MADE AS AN ACT OF GRACE

NATURE OF GIFT, DONATION OR SPONSORSHIP	2019/2020	2018/2019
(Group major categories but list material items including name of organisation)	R'000	R'000
Made in kind		
Clothing	0	3
Computer Equipment	452	1960
Dogs	887	686
Furniture & Equipment	15	7
Medical Equipment	304	29
Printers	0	105
Uniform	30	3
Tyres	0	476
Weapons & Ammunition	169	33
Stationery	6	0
TOTAL	1,863	3,302

ENDNOTES

- 1. Duties for missions in South Sudan and Sudan, include the protection of civilians, confidence and capacity building patrols in the Internally Displaced Persons Camps and Villages, monitoring and mentoring the local police on accepted standards of policing and monitoring crime investigation and security within the camps.
- 2. Members that died, as a result of a motor vehicle accident are not included in the Roll of Honour, from 2017/2018, due to a change in the Policy on Death Grant for Employees of the SAPS.
- 3. The projected fixed establishment, for 2019/2020 is aligned to the 2019 Estimates of National Expenditure.
- 4. The performance indicator includes capital works and planned maintenance.
- 5. The methodology followed and the percentages relating to IS/ICT performance indicators are calculated according to the progress, as per project plan.
- 6. The target for 2019/2020 has been adjusted, due to the existence of significant dependencies that may impact negatively on the achievement of deliverables, including: protracted Supply Chain Management procurement processes (SAPS and SITA), delays in the issuing of certificates of occupancy and the magnitude of this project (especially cabling) is extensive, especially where civil works are required.
- 7. The areas prioritised, for 2019/2020 are POP, Detective Service: Family Violence, Child Protection and Sexual Offences and Organised Crime, as well as Crime Intelligence.
- 8. The following pension funds are included: GEPF, South African Local Authority, Diepmeadow Pension Fund, Soweto City Council Pension Fund and Alexandra City Council Pension Fund.
- 9. A report, which is utilised as a monitoring tool to determine the status of any service termination, from police station level, up to finalisation of the pension claim.
- 10. The SAPS is engaged in a process of selecting new generation BRVs for purchase and can therefore, not provide an actual number for 2019/2020 as of yet.
- 11. Stock kept at the provisioning store to meet the demand, in times when delays in supply are experienced.
- 12. The specific sites that have been prioritised per performance indicator have been identified in consultation with provincial offices and will be included in performance reports.
- 13. The duration of a forensic investigation are those performed within the SAPS by the Internal Audit Component and varies, in accordance with the subject of the investigation.

- 14. The actual number of "intervention standards executed", is dependent on Inspectorate's capability, resulting from the implementation of the approved rationalised structure of the Inspectorate at national and provincial levels.
- 15. A graduate intern is a person who has successfully completed a formal qualification, in terms of the National Qualifications Framework Act, 2008 (Act No 67 of 2008) and requires practical work experience to increase his/her opportunities for a permanent position in government or the private sector.
- 16. A student intern is a person who is currently studying towards a higher education qualification and must undertake a period of work experience, in order to fulfil the requirements of the qualification.
- 17. An artisan is a person who has been certified as competent to perform a listed trade, in accordance with the Skills Development Act, 1998 (Act No 97 of 1998), as amended. An artisan learner is a person undergoing a formal learning programme, which include structured work experience components in a listed trade and includes a trade test, in respect of that trade.
- 18. The performance indicators on the reduction of crime should not be viewed as a sole police performance measurement, as this does not lie within the direct control of the SAPS. Contribution towards the reduction of crime ought to be noted as a transversal performance indicator across the different spheres of Government, thereby striving towards the achievement of Outcome 3, to ensure that all people in South Africa are and feel safe.
- 19. The targeted percentage reduction of serious crime has been rounded off to two decimal points, which has a negligible impact on the numerical value. The planned targets for crime-related indicators was revised, as per the Addendum to the APP, 2019/2020 and is based on the SONA target of a 50% reduction, over 10 years.
- 20. The 30 high crime weight police stations for the number of reported serious crimes have been identified for the financial year and remained in effect for the duration of the financial year.
- 21. The 30 high crime weight police stations for the number of reported contact crimes have been identified for the financial year and remained in effect for the duration of the financial year.
- 22. The indicator will be reported on under Programme 2. The Detective Services capability, at all levels, will also include actions to initiate the recovery of stolen/lost illegal firearms, in Annual Operational Plans.
- 23. The reported performance of the 2016/2017 and 2017/2018 financial years was influenced by a firearm audit conducted in the SAPS 13 Stores. During this audit, it was found that not all firearms in the SAPS 13 Stores were circulated as recovered. This oversight was corrected by circulating the firearms as recovered on the EFRS. However, this has incorrectly inflated the recovery rate of the 2016/2017 and 2017/2018 financial years, as the recovery date on the source document reflect the date of circulation and not the recovery date. For this reason, it was decided that the target for the 2019/2020 financial year be set to the last correctly recorded figure, which was 2014/2015 of 5 193 firearms recovered.

- 24. The indicator will be reported on under Programme 2. The Detective Services capability, at all levels, will also include actions to initiate the recovery of stolen/lost SAPS firearms, in Annual Operational Plans.
- 25. This indicator has been revised from "Percentage of escapees from police custody versus arrested and charged" to "Number of escapees from police custody". The reason for the revision is that not all persons arrested by the SAPS are "arrested and charged" on the CAS/ICDMS, which is used to calculate the ratio of escapes, resulting in a skewed reflection of the actual achievement.
- 26. The measurement, in the 2016/2017 financial year, included; firearm licenses; competencies and renewals. From 2017/2018, the focus shifted to new firearm licenses only.
- 27. A police station is deemed capable of rendering a victim-friendly service if it meets two of the following three requirements: First that at least 50% of the its operational members must have completed one or more of the following training courses: Victim Empowerment Learning Programme, Domestic Violence Learning Programme, Vulnerable Children Learning Programme and First Responders to Sexual Offences Learning Programme. Second, that it must have a dedicated VFR or if space does not allow for that, specific alternate arrangements must be made to provide for privacy during statement taking in cases of gender-based or intimate violence. Third, that a station order has been issued to direct the management of victim services at the police station, including referral to other service providers, management of the VFR and/ or the alternate arrangements referred to above, and where applicable, of volunteers.
- 28. The set criteria for the implementation of the four pillars of the Rural Safety Strategy are as follows: a functional Rural Safety Priority Committee at provincial and cluster levels; a permanent member must be appointed as a Rural Safety Coordinator (may be the sector commander appointed in the rural sector), to coordinate all policing activities and actions in the policing precinct; a joint rural safety plan must be implemented to address crime in the rural community in an integrated manner; rural safety meetings must be facilitated with the rural community to create awareness and enhance access, response and service delivery (CPF or sector forum may be used for this purpose); a capability must be available to respond to incidents in the rural community, as well as to plan and execute joint crime prevention operations, to address crime in the rural community, including stock theft (visible policing members, TRTs, POP Unit and/or Stock Theft Unit, in accordance with the approved SOP); and joint crime prevention programmes/projects and operations must be implemented in cooperation with all role players, to address contributing factors which influence crime, in general (government, non-governmental organisations and the rural community).
- 29. The target of 65 comprises five community outreach campaigns conducted, per province and 20 at national level. National community outreach campaigns refer to matters of national importance, which involve the Minister and/or the Deputy Minister and the National Commissioner or a senior officer duly nominated to represent him. At provincial level a community outreach campaign refers to public education and/or community engagement, relating to policing or crime-related issues initiated by the provincial commissioner, Corporate Communication and Liaison or Visible Policing, which involves the Member of the Executive Council of Community Safety and/or the provincial commissioner or a senior officer, duly nominated to represent him/ her. Public education and/or community engagement relating to policing or crime-related issues must be planned and budgeted for.

- 30. One school in KwaZulu-Natal, namely, Khulabebuka Secondary School, closed after it had been identified as a priority school. As a result, the school was discounted from the planned target and the School Safety Programme was not implemented.
- 31. Reporting will only focus on the number of schools identified to implement the School Safety Programme, for 2019/2020. The collective total number of schools implementing the School Safety Programme (i. e. the current year plus those that have implemented in previous years) will be reported on in the Annual Operational Plan of the Visible Policing Division.
- 32. Valuable and/or dangerous government cargo, refer to the protection duties performed by the National Mobile Operations Units, in Cape Town and Pretoria, relating to the South African Reserve Bank, South African Bank Notes, Denel, Koeberg, the SAPS FSL, the SAPS Supply Chain Management, the Department of Environmental Affairs, the National Treasury, the Independent Electoral Commission and Parliament.
- 33. Figures for serious crime, crimes against women and children and crimes dependent on police action for detection, include unfounded charges (when evidence collected during investigation suggests that a crime did not occur). These figures differ from the figures published in the "Annual Crime Report, 2019/2020". The reason for the inclusion is that, although there are no elements of crime, state resources have been utilised to visit the alleged crime scene to register a case on the CAS and to investigate the case.
- 34. A hit occurs when the SAPS receives a notification at the port of entry that a wanted person for whom a warrant of arrest has been issued or a vehicle circulated as stolen/robbed, moves through a port of entry. The hit will specify the action required, for instance, wanted for arrest (warrant of arrest available), monitoring of the movement of a person and searching of a person or possible stolen/robbed vehicle.
- 35. The Systems, controlled by the Department of Home Affairs, are interfaced with the SAPS CAS Circulation System. Only two land ports operate on the MCS, while 51 land ports, all 10 international airports and three seaports operate on the EMCS. City Deep, the only dry port, does not operate on either systems, as it profiles containers and cargo, which are destined for the RSA and neighbouring countries, in accordance with manifests.
- 36. Profiling is used as a tool, based on skills and experience, to narrow down the possibility of criminal activities, by using various methods, such as the identifying and analysing of trends and routes, according to the Crime Pattern Analysis and Crime Threat Analysis.
- 37. Cargo and containers are profiled, in accordance with manifests.
- 38. Inspections conducted on the boundary of an area surrounding the structures of the port.
- 39. Incidents that cannot be classified as crowd management incidents, but pertains to violence, e.g. taxi violence, revenge attacks, gang violence, etc.
- 40. Includes the rendering of support to other SAPS Components or Divisions, such as assisting the detectives in the search for, apprehending and escorting of dangerous and violent suspects, assisting PSS, in protecting VIPs by controlling perimeters, the protection of NKPs, managing crowds and providing tactical reserves.

- 41. Valuable cargo can be defined as a material or monetary value with considerable importance or quality, such as cash currency, gold bullion and currency printing material.
- 42. Dangerous cargo can be defined as cargo causing danger, risk or harm, such as explosives and ammunition, nuclear material, firearms and drugs.
- 43. Peace mission deployments refer to the reporting of deployment in peace missions (peacemaking, peace keeping, peace building, preventative diplomacy, peace enforcement) of SAPS Act members, sanctioned by cabinet, as requested by the multilateral organisations (UN through the UN Security Council Resolution, AU through the Peace and Security Council Resolution and the SADC Organ Politics, Defence and Security Council Summit). The terms of reference for such a deployment, is outlined on the respective resolutions. International Interventions Deployments, refers to all deployments of SAPS members outside the borders of the RSA, sanctioned either by the National Commissioner as delegated by the Minister of Police, by the South African Police Service Act, 1995 (Act No 68 of 1995), the Minister of Police, through a Cabinet Minute, as requested through a country to country bi-lateral agreement or by regional arrangement (SADC). The activities will include, but are not limited to, cross-border operations and election observer missions.
- 44. Persons previously linked to a crime.
- 45. An operation, in accordance with Section 252A of the Criminal Procedure Act, 1977 (Act No 51 of 1977).
- 46. Cyber-related crime case files refer to internet-related fraud and contravention of the Electronic Communications and Transactions Act, 2002 (Act No 25 of 2002). The "case files finalised" refers to case files with an element of cyber-related crime which the Cybercrime Section has fully investigated or provided specialised investigative support.
- 47. Prior to 2019/2020, trial-ready case dockets for fraud and corruption in the public and private sector where officials are involved, was measured collectively as a strategic performance indicator.
- 48. Serious corruption includes the misuse of a public or private office or position or resources with corrupt intent and may include an act of bribery, nepotism, extortion, fraud and theft. This includes but is not limited to, offences under the Prevention and Combating of Corrupt Activities Act, 2004.
- 49. The public sector refers to entities owned or managed by the Government.
- 50. The private sector refers to businesses, which are owned, managed and controlled by individuals or an individual that is acting in a private capacity.
- 51. Refers to acts contravening the Prevention and Combating of Corrupt Activities Act, 2004. Corruption includes the misuse of a public or private office or a position held in such an office, as well as the misuse of resources with a corrupt intent. Serious corruption refers to those cases investigated by the DPCI and is determined by the mandate of the DPCI.



- 52. The detection rate is an indication of successful investigations and withdrawals before trial, in relation to the active investigative case workload. Successful investigations and withdrawals consist of the positive identification, arrest and charging of a perpetrator, investigations withdrawn by the complainant before the perpetrator is charged and investigations closed as unfounded. Active investigative workload consists of offences under investigation by the DPCI and active investigations carried over from the previous financial year to the current financial year. Conviction rate relates to a guilty verdict of an accused on the charges he or she has been accused of. A conviction can be secured, by means of an admission of guilt by the accused, a plea of guilty by an accused or a guilty verdict by the court. Conviction rate refers to the number of charges on which an accused has been found guilty of, against the number of charges he or she has been charged with.
- 53. Network operations are conducted by Crime Intelligence at provincial and cluster levels, to gather intelligence/information, to better inform a situation or to generate intelligence on criminal organisations, groups or individuals that could be used evidentially in a court of law.
- 54. The performance indicator measures the output/outcome of the operation against intelligence and investigative objectives that were set during the approval of the operation.
- 55. Cross-border operations are conducted to neutralise transnational crime threats and physically reduce transnational crimes committed in the countries of the participating law enforcement agencies.
- 56. National and transnational law enforcement agencies request the SAPS to facilitate the arrest of identified suspects for extradition and trial in the requesting country.
- 57. The performance indicator is request-based, therefore, it is difficult to express the target as an actual number.
- 58. An ICT security assessment is performed to identify the current security posture of relevant SAPS information systems.
- 59. A physical security assessment is performed to identify the current security posture of relevant SAPS facilities.
- 60. Security awareness programmes refer to security awareness activities which are performed to raise security consciousness, in line with the Information Security Regulatory Framework. The purpose is to continuously sensitise SAPS personnel who work in sensitive/classified environments, with regard to information security legislation/policies/directives, so as to increase compliance levels and minimise security breaches.
- 61. The performance indicator is request-based, therefore, a number cannot be provided.
- 62. The performance indicator is request-based, therefore, a number cannot be provided.
- 63. The funding was not paid to the SAPS. All funding are managed by the EU Project Management Unit.
- 64. Action plans to clear/resolve compliance issues and annual financial statement audit qualification matters are in place. Progress made in clearing/resolving these issues/matters will be included, from the 2020/2021 financial year.

